
COUNTY OF SAN BERNARDINO



2014-2015 COUNTYWIDE COST ALLOCATION PLAN (COWCAP)

PREPARED BY THE OFFICE OF THE AUDITOR-CONTROLLER/TREASURER/TAX COLLECTOR,
MANAGEMENT SERVICES SECTION

LARRY WALKER, AUDITOR-CONTROLLER/TREASURER/TAX COLLECTOR



ESTIMATED FY 2014-2015 ALLOWABLE COSTS ACTUAL FY 2012-2013 ALLOWABLE COSTS



COUNTY OF SAN BERNARDINO

2014-2015

COUNTYWIDE COST ALLOCATION PLAN (COWCAP)

Prepared by the Office of the Auditor-Controller/Treasurer/Tax Collector, Management Services Section Larry Walker, Auditor-Controller/Treasurer/Tax Collector

COUNTY OF SAN BERNARDINO 2014-2015 COUNTYWIDE COST ALLOCATION PLAN

TABLE OF CONTENTS

			Section
Certifica	ation for Cost	Plan	1
Organiz	zation Chart		1
Authori	ty Summary		1
Summa	ary of Claimal	ble Costs	2
Summa	ary of Costs A	Allocated to Service Units	3
Service	Units Expen	diture Detail	4
Allocati	on of Genera	Il Costs	
Com	nputer Softwa	re and Equipment Use	5
Ren	t		6
Spac	ce Use		7
Utilit	ies		8
Allocati	on of Service	Unit Costs	
Serv	rice Units:		
AAA	ANE	Architecture and Engineering	9
AAA	ATX	Auditor-Controller/Treasurer/Tax Collector	10
AAA	CAO/FAB	County Administrative Office	11
AAA	CCL	County Counsel	12
AAA	FMC	Facilities Management - Custodial	13
AAA	FMG	Facilities Management - Grounds	14
AAA	FMM	Facilities Management - Maintenance	15
AAA	HRD/UNI	Human Resources	16

COUNTY OF SAN BERNARDINO 2014-2015 COUNTYWIDE COST ALLOCATION PLAN

TABLE OF CONTENTS

			<u>s</u>	<u>Section</u>
	AAA	PUR	Purchasing	17
	AAA	RPR/RNT	Real Estate Services	18
	AAA	SDD	Information Services - Systems Development	19
			APPENDIX	
I.	AD	JUSTMENT	S TO ACTUAL FISCAL YEAR 2012-2013 COSTS	
	Cos	t Estimatior	n Allowance	20
	5	Summary of	Cost Estimation Allowances Cost Estimation Allowances Allocated to Service Units Cost Estimation Allowances	
	Roll	Forward C	omputation	21

CERTIFICATION FOR COST PLAN

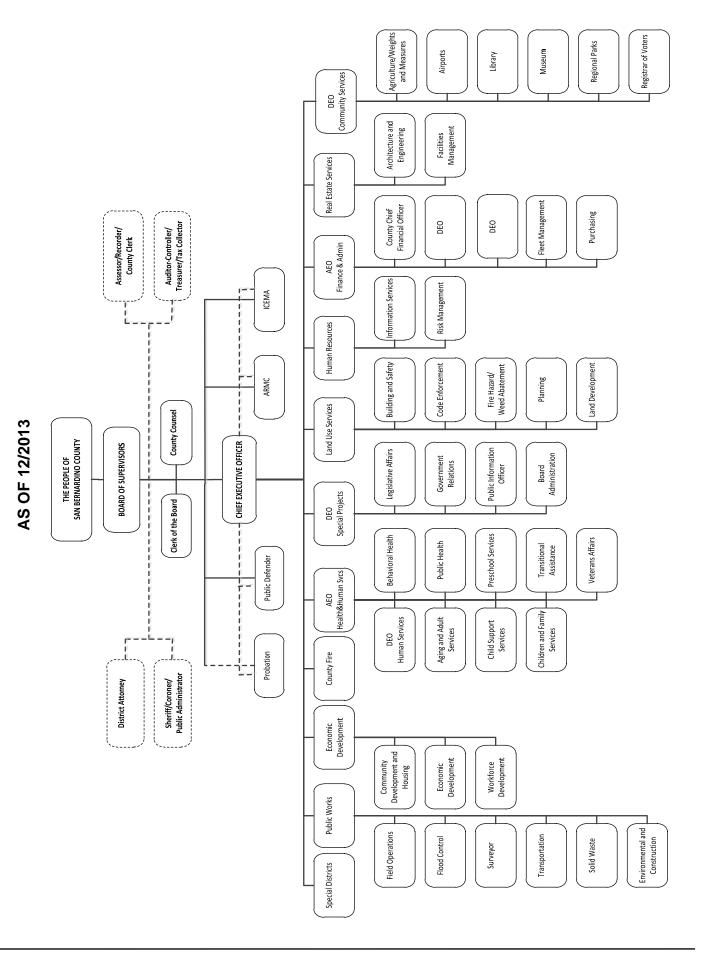
This is to certify that I have reviewed the cost allocation plan submitted herewith and to the best of my knowledge and belief:

- (1) All costs included in this proposal to establish cost allocations or billing for the fiscal year ending June 30, 2015 are allowable in accordance with the requirements of 2 CFR Part 225, (formerly OMB Circular A-87), "Cost Principles for State and Local Governments" and the Federal award(s) to which they apply. Unallowable costs have been adjusted for in allocating costs as indicated in the cost allocation plan.
- (2) All costs included in this proposal are properly allocable to Federal awards on the basis of a beneficial or causal relationship between the expenses incurred and the awards to which they are allocated in accordance with applicable requirements. Further, the same costs that have been treated as indirect costs have not been claimed as direct costs. Similar types of costs have been accounted for consistently.

I declare that the foregoing is true and correct

Government Unit:	San Bernardino County
Signature:	Jany Walker
- · · · · · · · · · · · · · · · · · · ·	
Name of Official	LARRY WALKER
Title:	Auditor-Controller/Treasurer/Tax Collector
Date of Execution	December 18, 2013

COUNTY OF SAN BERNARDINO ORGANIZATIONAL CHART



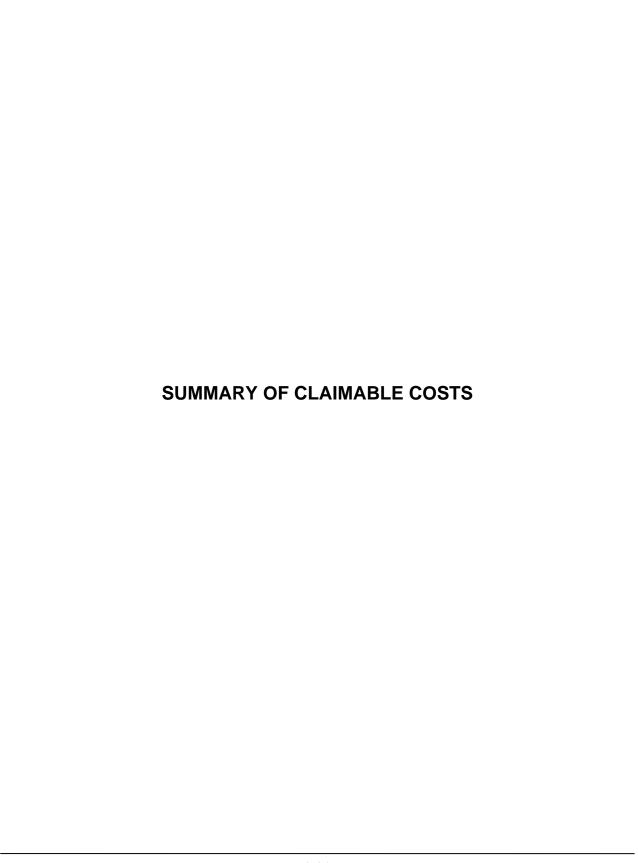
COUNTY OF SAN BERNARDINO 2014-2015 COUNTYWIDE COST ALLOCATION PLAN

AUTHORITY SUMMARY

This document has been prepared under the authority and guidelines of the Office of Management and Budget 2 CFR Part 225, (formerly OMB Circular A-87), "Cost Principles for State, Local, and Indian Tribal Governments." The OMB circular establishes principles and standards to provide a uniform approach for determining costs for Federal awards. The principles are designed to provide that Federal awards bear their fair share of cost recognized under these principles except where restricted or prohibited by law. The total cost for Federal awards is comprised of the allowable direct cost of the program, plus its allocable portion of allowable indirect costs, less applicable credits. Basic guidelines, as well as selected cost items, are detailed within the circular to identify factors to be applied in establishing the allowable and unallowable costs. While the cost allocation plan is prepared for federal funding purposes, San Bernardino County has chosen to use the same cost methodology for other cost purposes where appropriate.

The County of San Bernardino is required to submit a cost allocation plan annually. The plan is subject to review and approval by the California State Controller acting for the cognizant Federal agency, the Department of Health and Human Services (HSS). When the State Controller deems it to be appropriate, a field review is performed to verify that the data incorporated in the county cost plan is adequately supported. A field review was completed for the plan used during County fiscal year 2014.





Fund

IAG

IAJ

IAM

IAV

IAY

IBA IBP

ICB

EAA EAD

Operating Units

Enterprise Funds

Operating Units

Internal Service Funds

COSTS ALLOCATED TO ...

Dept

PUR

PUR

PUR

VHS

RMG

VHS

SWM

MCR

(various)

(various)

Printing Services

IS - Computer Operations

Mail/Courier Services

IS - Telecommunication Services

Fleet Management - Motor Pool

Risk Management (all funds)

Fleet Management - Garage

Surplus Property & Storage Operations

PW - Solid Waste Management (all funds)

Arrowhead Regional Medical Center (all funds)

COUNTY WIDE COST ALLOCATION PLAN SUMMARY OF CLAIMABLE COSTS

COSTS ALLOCATED FROM									
Space Use	Computer Software + Equipment Use	mputer ftware + Arch. & uipment Eng.							
20,432	0	28,507	0	0					
187,096	0	474,676	0	0					
81,965	0	288,855	0	0					
37,882	0	55,118	0	0					
9,758	0	14,197	0	0					
0	0	41,222	0	0					
63,319	0	62,464	0	0					
0	0	119,183	0	0					
0	0	99,450	0	0					
0	0	13,612	0	4,051					

Operating	J Units						
General F	und Operating	Units					
AAA	APT	Airports (all funds)	29,530	43,185	311,834	0	(2,640)
AAA	ASR	Assessor/Recorder/County Clerk	299,077	110,956	315,731	0	0
AAA	AWM	Agriculture/Weights & Measures (all funds)	27,788	23,886	29,923	0	0
AAA	BDF	Board of Supervisors (all funds)	103,084	909	63,548	0	0
AAA	CBD	Clerk of the Board	24,220	0	20,173	0	0
AAA	CCM	County Museum (all funds)	334,825	24,826	378,642	0	0
AAA	CCP	Regional Parks (all funds)	529,929	88,359	2,829,880	0	(1,185)
AAA	CCS	PH - California Children's Services	0	6,385	0	0	0
AAA	CTN	CTC - Court Judicial Benefits	0	0	0	0	0
AAA	DAT	District Attorney (all funds)	410,012	39,860	286,021	0	0
AAA	DCS	Child Support Services	0	0	0	0	0
AAA	DPA	Human Services Admin Claim (all funds)	47,732	0	38,030	1,326	0
AAA	EDF	Economic Development Function (all funds)	57,974	5,308	33,905	0	0
AAA	EMC	PH - Indigent Ambulance	0	0	0	0	0

Auditor-	County Admin.		Fac. Mgmt	Eac Mamt	Fac.	Human	
Auditor- Controller AAA-ATX	Office AAA- CAO/FAB	County Counsel AAA-CCL	Fac. Mgmt Custodial AAA-FMC	Fac. Mgmt Grounds AAA-FMG	Mgmt Maint. AAA-FMM	Resources AAA- HRD/UNI	Purch. AAA-PUR
14,200	3,261	0	2	(1,022)	(1,139)	6,374	12,824
72,034	27,597	0	2,917	20,746	36,001	(67,941)	89,283
62,879	20,529	(165)	2,165	(3,534)	(14,155)	(3,284)	99,929
2,251	475	0	1	(2,002)	(90)	927	0
6,955	5,829	0	1	(516)	(759)	11,286	1,694
11,686	713	7,461	0	(1,786)	(461)	1,391	22,502
278,480	13,028	(241,923)	3	80	(3,997)	(47,696)	8,469
48,158	16,527	(7,942)	1	5,002	(4,933)	32,273	9,678
53,891 820,829	18,161 711,875	(27,726) (11,334)	6 0	(2,819) (107,672)	(4,809) 603	35,452 971,225	15,485 243,169
35,055	4,513	(6,917)	0	(75)	(82)	24,552	4,355
111,867	50,107	99,820	17	(8,931)	(14,497)	40,853	44,037
18,453	14,113	48,299	4	(1,820)	(3,336)	27,304	7,501
20,262	10,361	237,141	3	(1,843)	(5,705)	75,702	0
8,602	3,043	54,335	1	(576)	(1,013)	5,924	726
24,305	6,943	15,056	11	(9,707)	(12,311)	34,992	0
77,084	30,486	120,117	0	(503)	(1,053)	80,060	35,084
39,924	35,884	2,989	0	0	0	80,959	5,565
43	0	0	0	0	0	0	0
165,808	111,734	27,999	19	(10,867)	(16,041)	207,764	16,211
201,316	96,918	(821)	15	0	0	147,440	8,227
,257,558	1,081,106	(242,777)	(300)	(1,846)	(2,899)	1,476,294	151,466
22,643	7,152	(441)	(771)	(878)	(927)	(10,897)	14,760
227	0	0	0	0	0	0	0

	Real Est IS Services Systems AAA- App Dev		Total
Fund/Dept	RPR/RNT	AAA-SDD	Actual
Operating Units			
Internal Service Funds			
IAG PUR	0	1,260	84,698
IAJ (various)	0	108,682	951,092
IAM (various)	28,438	394,576	958,199
IAV PUR	0	1,157	95,720
IAY PUR	0	2,756	51,202
IBA VHS	0	5,516	88,244
IBP RMG	0	5,777	138,002
ICB VHS	0	33,124	251,072
Operating Units			
Enterprise Funds			
EAA SWM	22,145	14,436	223,672
EAD MCR	724	345,674	2,992,756
Operating Units			
General Fund Operating Units			
AAA APT	164,423	4,421	612,154
AAA ASR	831	482,688	1,532,556
AAA AWM	0	6,583	198,699
AAA BDF	0	4,307	507,769
AAA CBD	0	207,606	323,040
AAA CCM	4,579	8,351	810,511
AAA CCP	5,440	12,639	3,806,337
AAA CCS	0	14,837	186,544
AAA CTN	0	0	43
AAA DAT	0	162,876	1,401,396
AAA DCS	3,424	71,629	528,148
AAA DPA	2,491	614,259	4,422,441
AAA EDF	5,308	20,717	153,853
AAA EMC	0	0	227

Cost Estimation	Total Estimated	Roll Forward	Total Claimable
15,183	99,881	(33,804)	66,077
(245,885)	705,206	(1,863,930)	(1,158,724)
(580,002)	378,197	1,506,928	1,885,125
5,004	100,724	(2,531)	98,192
8,578	59,779	(17,224)	42,555
13,629	101,873	25,031	126,904
316,153	454,156	(697,308)	(243,152)
(33,909)	217,163	(42,093)	175,070
77,230	300,902	(128,347)	172,555
840,239	3,832,995	188,666	4,021,661
(98,734)	513,421	(25,040)	488,381
(177,595)	1,354,961	313,084	1,668,044
33,522	232,222	(2,226)	229,996
72,411	580,181	(593,052)	(12,871)
(69,809)	253,231	58,315	311,547
65,638	876,148	113,116	989,264
61,407	3,867,743	444,876	4,312,619
39,107	225,652	32,315	257,967
3	46	(22)	25
152,972	1,554,369	(84,426)	1,469,943
100,439	628,587	32,586	661,172
1,150,087	5,572,528	(205,817)	5,366,711
7,892	161,745	(130,879)	30,867
17	244	(436)	(193)

COSTS A	LLOCATED Dept	то	Space Use	Computer Software + Equipment Use	Utilities	Rent	Arch. & Eng. AAA-ANE
AAA	FLP	CTC - Drug Court Programs	0	0	0	0	0
AAA	GJY	Grand Jury	15,334	0	9,176	0	0
AAA	HCC	Health Administration	0	0	0	0	0
AAA	IDC	Indigent Defense	0	0	0	0	0
AAA	JPL	Capital Facilities Leases	0	0	0	0	0
AAA	LIT	Litigation Proceeds and Uses	0	0	0	0	0
AAA	LNJ	Law and Justice Group (all funds)	0	0	0	0	0
AAA	LUS	Land Use Services Department (all funds)	182,481	19,754	127,250	0	0
AAA	MLH	Behavioral Health (all funds)	0	0	242,364	0	0
AAA	OCH	HR - Ctr for Emp Hlth & Wellness	0	935	0	0	0
AAA	PBD	Public Defender	210,683	29,731	165,887	0	0
AAA	PGD	Public Guardian - Conservator	40,737	3,570	77,420	0	0
AAA	PHL	Public Health	241,893	324,241	427,204	0	0
AAA	PRB	Probation - Admin, Corr & Det (all funds)	2,493,125	214,414	1,334,160	0	0
AAA	ROV	Registrar of Voters	65,847	97,058	95,807	0	0
AAA	SCL	County Schools	86,600	0	29,867	0	0
AAA	SHR	Sheriff/Coroner/Public Administrator (all funds)	5,185,748	5,825,394	7,432,926	0	0
AAA	SVR	PW - Surveyor (all funds)	9,826	26,783	26,969	0	0
AAA	TRC	CTC - Trial Court Funding	0	0	0	0	0
AAA	VAF	Veterans Affairs	36,189	883	23,971	0	0
Operating U	Jnits						
Other Opera	ating Units						
(various)	(various)	Brd-Gov'd Special Districts (summary)	19,343	379,683	39,879	0	0
AAF	OOA	Aging and Adult Services (all funds)	0	2,939	0	0	0
CJV	CIP	Capital Improvement Funds (all funds)	0	5,104	0	0	91,774
FPD	106	SBC Fire Protection District (all funds)	185,008	2,806,619	119,854	0	0
RFZ	097	Flood Control District (all zones)	34,463	3,340	82,855	0	0
RHH	498	IHSS Public Authority	0	0	0	0	0
RRC	903	Children & Families First Commission	0	0	0	0	0
RSC	HPS	Preschool Services	85,136	158,617	44,872	58	0
SAA	TRA	Transportation (all funds)	132,030	2,244,262	168,707	0	0
SAC	JOB	Workforce Development (all funds)	0	15,994	0	0	0

Auditor- Controller AAA-ATX	County Admin. Office AAA- CAO/FAB	County Counsel AAA-CCL	Fac. Mgmt Custodial AAA-FMC	Fac. Mgmt Grounds AAA-FMG	Fac. Mgmt Maint. AAA-FMM	Human Resources AAA- HRD/UNI	Purch. AAA-PUR	
855	0	0	0	0	0	7	0	
1,750	0	3,150	0	(220)	(321)	0	484	
1,700	475	5,985	0	0	0	931	0	
3,063	0	0	0	0	0	0	2,662	
75,225	0	0	0	0	0	0	484	
288	0	0	0	0	0	0	3,629	
733	238	6,532	0	0	0	464	0	
83,925	23,588	512,982	6	(8,444)	(5,388)	91,653	8,952	
329,033	185,959	(8,349)	16	(7,327)	(12,233)	131,156	56,135	
8,796	2,648	0	0	0	0	5,142	726	
76,075	52,245	8,570	(137)	(7,087)	(11,031)	139,027	18,389	
11,718	4,275	0	3	(1,702)	(1,243)	12,116	0	
248,824	152,459	47,906	21	(9,190)	(14,545)	264,073	84,444	
395,587	268,307	72,203	34	(20,641)	(73,978)	466,862	47,908	
56,972	8,888	28,444	7	(3,480)	(3,502)	20,015	16,211	
5,616	0	67,311	0	0	(26)	0	0	
1,336,760	794,548	134,560	(566)	(32,526)	(131,943)	1,498,448	321,564	
43,830	6,368	(212)	1	(772)	(1,094)	16,364	968	
1,213	0	0	0	0	0	0	0	
6,918	4,275	5,698	2	(828)	(1,229)	8,351	2,178	
52,967	38,896	(3,014)	2	(841)	(1,379)	72,957	31,697	
43,524	36,696 18,051	(3,014)	0	(641)	(1,379)	45,295	0	
13,616	0	(69,581)	0	(4,167)	(4,087)	45,295	90,735	
439,838	206,312	(3,231)	4	(2,149)	(3,872)	102,265	124,851	
49,193	34,113	(24,285)	4	(2,535)	(3,914)	(13,916)	56,860	
7,155	4,722	(86)	0	0	(36)	11,954	0	
7,518	0	(1,157)	0	0	(15)	43,684	0	
237,815	149,172	(644)	0	(5,154)	(3,428)	1,509,359	22,260	
211,276	74,610	(119,930)	6	(5,524)	(9,200)	280,329	49,602	
86,975	25,360	(5,112)	0	0	(115)	88,282	31,939	

Fund/Dept	Real Est Services AAA- RPR/RNT	IS Systems App Dev AAA-SDD	Total Actual
AAA FLP	0	0	862
AAA GJY	0	86	29,440
AAA HCC	0	196	9,287
AAA IDC	0	0	5,724
AAA JPL	0	0	75,709
AAA LIT	0	0	3,918
AAA LNJ	0	98	8,065
AAA LUS	10,412	340,127	1,387,298
AAA MLH	8,519	176,805	1,102,078
AAA OCH	0	1,677	19,924
AAA PBD	31	46,570	728,955
AAA PGD	0	5,246	152,140
AAA PHL	4,197	83,501	1,855,027
AAA PRB	5,195	130,776	5,333,951
AAA ROV	0	116,105	498,372
AAA SCL	0	17	189,385
AAA SHR	27,228	802,017	23,194,158
AAA SVR	0	(18,057)	110,975
AAA TRC	0	0	1,213
AAA VAF	0	2,474	88,882
Operating Units			
Other Operating Units			
(various) (various)	56,250	21,351	707,791
AAF OOA	0	7,464	104,782
CJV CIP	23,231	0	146,624
FPD 106	11,664	91,294	4,078,457
RFZ 097	224,596	19,547	460,319
RHH 498	0	1,952	25,661
RRC 903	3,949	2,527	56,506
RSC HPS	14,942	61,679	2,274,683
SAA TRA	252,832	59,770	3,338,769
SAC JOB	8,038	10,486	261,846

Cost Estimation	Total Estimated	Roll Forward	Total Claimable
 67	929	(2,406)	(1,477)
1,457	30,896	9,361	40,257
551	9,839	5,610	15,449
943	6,667	1,614	8,282
13,264	88,973	(34,896)	54,077
991	4,909	2,624	7,533
1,069	9,134	5,621	14,755
41,100	1,428,398	285,844	1,714,243
116,382	1,218,460	(88,927)	1,129,532
1,009	20,933	2,332	23,266
84,558	813,512	(212,350)	601,162
11,995	164,135	9	164,143
244,643	2,099,671	39,779	2,139,450
567,291	5,901,242	579,559	6,480,801
(28,342)	470,030	111,869	581,898
8,252	197,637	121,747	319,383
1,129,780	24,323,937	899,887	25,223,824
9,847	120,821	(10,074)	110,747
92	1,305	(302)	1,003
10,800	99,682	30,925	130,607
18,095	725,886	(57,417)	668,469
22,393	127,175	(66,018)	61,157
126,321	272,945	856,387	1,129,332
258,930	4,337,387	229,882	4,567,268
(46,231)	414,088	169,501	583,590
5,698	31,359	(21,326)	10,033
9,617	66,122	12,118	78,240
488,564	2,763,246	193,902	2,957,148
(16,588)	3,322,181	(146,859)	3,175,322
47,065	308,911	(25,905)	283,007

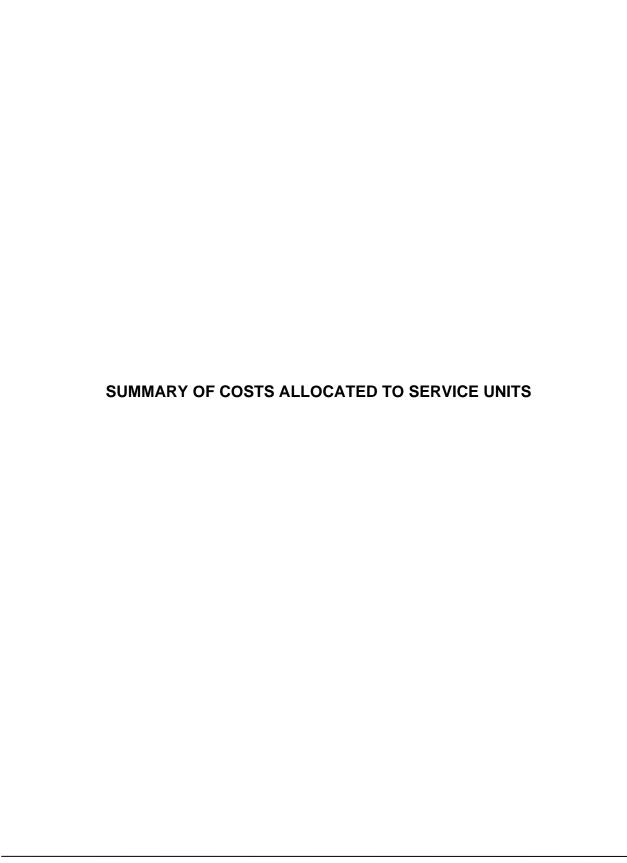
COSTS A	LLOCATED Dept	то	;	Computer Software + Equipment Use		Rent	Arch. & Eng. AAA-ANE		
SAP	CLB	County Library (all funds)	376,040	65,581	13,803	0	0		
SCJ	CAO	Courthouse Temp Construction	0	0	0	0	0		
SCM	CAO	Criminal Justice Temp Const	0	0	0	0	0		
SFH	CAO	Disaster Recovery Fund	0	0	0	0	0		
SMI	ICM	Inland Cnties Emrgncy Mdcl Agnt (ICEMA)	0	215,784	0	0	0		
STD	905	Authority for the Handicapped	0	0	0	0	0		
Operating U	nits								
All Other									
(various)	(various)	All Other	2,780,862	106,987	1,046,634	0	0		
(various)	(various)	Self-Gov'd Special Districts (summary)	0	0	0	0	0		
MPA	500	Mojave Desert AQMD (all funds)	0	0	0	0	0		
NFY	870	S A N B A G (all funds)	0	0	0	0	0		
NGJ	875	Inland Library System (all funds)	0	0	0	0	0		
NHY	890	LAFCO	0	0	0	0	0		
NIA	900	County Law Library	0	0	0	0	0		
PAB	RET	Board of Retirement - Admin (all funds)	0	3,440	0	0	0		
SQE	SSV	SA San Sevaine RDA - Tax Inc 80% (all funds)	30	1,090	25	0	0		
	To	tals	14,445,998 1	12,895,878	17,014,598	1,384	92,000		

Auditor- Controller AAA-ATX	County Admin. Office AAA- CAO/FAB	County Counsel AAA-CCL	Fac. Mgmt Custodial AAA-FMC	Fac. Mgmt Grounds AAA-FMG	Fac. Mgmt Maint. AAA-FMM	Human Resources AAA- HRD/UNI	Purch. AAA-PUR
87,556	54,931	(596)	1	(5,218)	(14,665)	149,755	28,309
423	0	0	0	0	0	0	0
454	0	0	0	0	0	0	0
120	0	0	0	0	0	0	0
76,174	4,997	(6,400)	0	0	0	20,353	23,228
2,343	0	0	0	0	0	0	0
150,803	485	(21,983)	(377,226)	(19,806)	(37,714)	62,624	5,565
(7,949)	0	2,108	0	0	0	10,629	0
(4,947)	0	0	0	0	0	0	0
(12,958)	0	(17,960)	0	0	(93)	22,231	0
601	0	0	0	0	0	149	0
630	1,188	0	0	0	0	2,308	0
(2,543)	0	0	0	0	0	0	0
17,757	0	0	0	0	0	22,994	0
798	0	(994)	0	0	0	4	1,936

	Real Est Services AAA-	IS Systems App Dev	Total
Fund/Dept	RPR/RNT	AAA-SDD	Actual
SAP CLB	12,634	20,522	788,654
SCJ CAO	0	0	423
SCM CAO	0	0	454
SFH CAO	0	0	120
SMI ICM	2,009	2,000	338,146
STD 905	0	0	2,343
Operating Units			
All Other			
(various) (various)	29,350	55,287	3,781,868
(various) (various)	(75)	0	4,713
MPA 500	0	0	(4,947)
NFY 870	15,366	4,718	11,304
NGJ 875	0	98	848
NHY 890	0	2,183	6,308
NIA 900	0	0	(2,543)
PAB RET	0	4,982	49,173
SQE SSV	0	903	3,792
	948,168	4,578,275	71,549,830

Cost Estimation	Total Estimated	Roll Forward	Total Claimable
106,097	894,751	(97,363)	797,388
32	455	423	878
34	489	454	943
9	129	(445)	(316)
19,976	358,121	196,705	554,826
169	2,511	(49,278)	(46,767)
183,488 5,889 470	3,965,357 10,603 (4,477)	22,412 (60,020) (6,635)	3,987,769 (49,417) (11,112)
(3,902)	7,402	(57,441)	(50,039)
87	935	(1,385)	(450)
(3,037)	3,271	(2,325)	947
316	(2,226)	(3,970)	(6,196)
7,550	56,723	11,172	67,896
1,784	5,575	(40,667)	(35,092)
5,202,155	76,751,985	1,691,508	78,443,493





COUNTY WIDE COST ALLOCATION PLAN SUMMARY OF COSTS ALLOCATED TO SERVICE UNITS

Dept	ED FROM	Arch. & Eng. AAA-ANE	Auditor - Controller	County Admin. Office AAA-	County	Fac. Mgmt
		,,,,,,,	AAA-ATX	CAO/FAB	Counsel AAA-CCL	Custodial AAA-FMC
Support Ser	vice Units					
ANE	Architecture & Engineering	0	0	0	0	0
ATX	Auditor-Controller/Treasurer/Tax Collector	10,462	1,180,925	210,521	29,578	42,532
CAO/FAB	County Administrative Office	3,584	54,242	5,495	17,083	8,664
CCL	County Counsel	126,065	180,497	189,987	1,017,826	8,232
FMC	Facilities Management - Custodial	(517)	(9,570)	(4,024)	(3,807)	23,466
FMG	Facilities Management - Grounds	(461)	(8,522)	(2,969)	(3,367)	4,222
FMM	Facilities Management - Maintenance	(1,250)	(21,134)	(4,239)	(8,919)	34,731
HRD/UNI	Human Resources	7,503	67,857	11,492	35,625	36,282
PUR	Purchasing	0	41,500	8,220	4,812	1,724
RPR/RNT	Real Estate Services/Rent	0	0	35,113	200	0
SDD	IS - Systems Application Development	56,218	1,431,117	410,864	6,864	140,396
To	otals	201,603	2,916,912	860,459	1,095,896	300,248
	ANE ATX CAO/FAB CCL FMC FMG FMM HRD/UNI PUR RPR/RNT SDD	ATX Auditor-Controller/Treasurer/Tax Collector CAO/FAB County Administrative Office CCL County Counsel FMC Facilities Management - Custodial FMG Facilities Management - Grounds FMM Facilities Management - Maintenance HRD/UNI Human Resources PUR Purchasing RPR/RNT Real Estate Services/Rent	ANE Architecture & Engineering 0 ATX Auditor-Controller/Treasurer/Tax Collector 10,462 CAO/FAB County Administrative Office 3,584 CCL County Counsel 126,065 FMC Facilities Management - Custodial (517) FMG Facilities Management - Grounds (461) FMM Facilities Management - Maintenance (1,250) HRD/UNI Human Resources 7,503 PUR Purchasing 0 RPR/RNT Real Estate Services/Rent 0 SDD IS - Systems Application Development 56,218	ANE Architecture & Engineering 0 0 ATX Auditor-Controller/Treasurer/Tax Collector 10,462 1,180,925 CAO/FAB County Administrative Office 3,584 54,242 CCL County Counsel 126,065 180,497 FMC Facilities Management - Custodial (517) (9,570) FMG Facilities Management - Grounds (461) (8,522) FMM Facilities Management - Maintenance (1,250) (21,134) HRD/UNI Human Resources 7,503 67,857 PUR Purchasing 0 41,500 RPR/RNT Real Estate Services/Rent 0 0 SDD IS - Systems Application Development 56,218 1,431,117	ANE Architecture & Engineering 0 0 0 0 ATX Auditor-Controller/Treasurer/Tax Collector 10,462 1,180,925 210,521 CAO/FAB County Administrative Office 3,584 54,242 5,495 CCL County Counsel 126,065 180,497 189,987 FMC Facilities Management - Custodial (517) (9,570) (4,024) FMG Facilities Management - Grounds (461) (8,522) (2,969) FMM Facilities Management - Maintenance (1,250) (21,134) (4,239) HRD/UNI Human Resources 7,503 67,857 11,492 PUR Purchasing 0 41,500 8,220 RPR/RNT Real Estate Services/Rent 0 0 35,113 SDD IS - Systems Application Development 56,218 1,431,117 410,864	ANE Architecture & Engineering 0 0 0 0 0 0 ATX Auditor-Controller/Treasurer/Tax Collector 10,462 1,180,925 210,521 29,578 CAO/FAB County Administrative Office 3,584 54,242 5,495 17,083 CCL County Counsel 126,065 180,497 189,987 1,017,826 FMC Facilities Management - Custodial (517) (9,570) (4,024) (3,807) FMG Facilities Management - Grounds (461) (8,522) (2,969) (3,367) FMM Facilities Management - Maintenance (1,250) (21,134) (4,239) (8,919) HRD/UNI Human Resources 7,503 67,857 11,492 35,625 PUR Purchasing 0 41,500 8,220 4,812 RPR/RNT Real Estate Services/Rent 0 0 35,113 200 SDD IS - Systems Application Development 56,218 1,431,117 410,864 6,864

COUNTY WIDE COST ALLOCATION PLAN SUMMARY OF COSTS ALLOCATED TO SERVICE UNITS

Total	IS Systems App Dev AAA-SDD	Real Est Services AAA- RPR/RNT	Purch. AAA-PUR	Human Resources AAA- HRD/UNI	Fac. Mgmt Maint. AAA-FMM	Fac. Mgmt Grounds AAA-FMG
0	0	0	0	0	0	0
1,721,919	23,952	33,873	53,920	69,178	60,848	6,131
149,685	18,306	4,713	3,253	21,520	11,946	881
2,029,812	109,407	38,472	38,974	308,063	11,466	823
19,828	(2,301)	(13,836)	(798)	(3,985)	32,853	2,347
(45,071)	(2,046)	(33,677)	(663)	(3,920)	5,910	422
(18,826)	(6,078)	(53,977)	(1,638)	(8,417)	48,623	3,473
264,583	(16,061)	9,848	13,717	46,148	40,299	11,872
93,426	11,227	3,007	4,010	4,411	7,185	7,330
53,793	0	18,480	0	0	0	0
5,035,214	2,131,814	28,716	201,655	422,534	190,638	14,397
9,304,364	2,268,221	35,618	312,429	855,532	409,769	47,675



SERVICE UNITS EXPENDITURE DETAIL

Fund	Dept		Salaries and Employee Benefits	Services and Supplies	Prior Year	Total Current Expenditures
Centra	I Support S	Service Units				
AAA	ANE	Architecture & Engineering	2,157,699	224,820	(56,103)	2,326,416
AAA	ATX	Auditor-Controller/Treasurer/Tax Collector	22,542,759	9,493,881	332,316	32,368,956
AAA	CAO/FAB	County Administrative Office	4,375,508	1,087,492	10,531	5,473,531
AAA	CCL	County Counsel	12,163,256	1,004,922	(21,098)	13,147,080
AAA	FMC	Facilities Management - Custodial	2,107,263	2,519,830	(210,543)	4,416,550
AAA	FMG	Facilities Management - Grounds	315,321	816,689	46,265	1,178,275
AAA	FMM	Facilities Management - Maintenance	4,676,401	3,487,838	(441,140)	7,723,099
AAA	HRD/UNI	Human Resources	13,626,127	2,732,086	(121,443)	16,236,771
AAA	PUR	Purchasing	1,537,118	806,742	11,898	2,355,758
AAA	RPR/RNT	Real Estate Services/Rent	2,115,143	1,076,405	198,016	3,389,564
AAA	SDD	IS - Systems Application Development	12,135,790	2,396,731	(106,820)	14,425,701
		TOTALS	77,752,384	25,647,438	(358,120)	103,041,702



In compliance with 2 CFR Part 225 (formerly OMB Circular A-87), the Countywide Cost Allocation Plan allocates Computer Software depreciation and Equipment Use costs.

- Computer Software Depreciation is computed using the straight-line method, and costs are depreciated over 36 months per IRS publication 946.
- Equipment Use Allowed Costs are computed using six and two-thirds percent (6 2/3%) use allowance of total equipment acquisition cost.

			Computer	Software	Equip	ment	
Fund	Dept		Acquisition Costs	Depreciation Expense	Acquisition Costs	Use Allow 0.066667	Total
Centra	al Support	Service Units					
AAA	ANE	Architecture & Engineering	0	0	20,586	1,372	1,372
AAA	ATX	Auditor-Controller/Treasurer/Tax Collector	116,504	16,163	1,668,636	111,243	127,406
AAA	CAO/FAB	County Administrative Office	0	0	73,135	4,876	4,876
AAA	CCL	County Counsel	0	0	40,251	2,683	2,683
AAA	FMC	Facilities Management - Custodial	0	0	0	0	0
AAA	FMG	Facilities Management - Grounds	0	0	41,123	2,742	2,742
AAA	FMM	Facilities Management - Maintenance	0	0	280,489	18,699	18,699
AAA	HRD/UNI	Human Resources	0	0	23,197	1,546	1,546
AAA	PUR	Purchasing	0	0	27,284	1,819	1,819
AAA	RPR/RNT	Real Estate Services/Rent	0	0	0	0	0
AAA	SDD	IS - Systems Application Development	0	0	149,216	9,948	9,948
		SUBTOTALS	116,504	16,163	2,323,917	154,929	171,092
Interna	al Service	Funds					
IAG	PUR	Printing Services	0	0	0	0	0
IAJ	(various)	IS - Computer Operations	0	0	0	0	0
IAM	(various)	IS - Telecommunication Services	0	0	0	0	0
IAV	PUR	Surplus Property & Storage Operations	0	0	0	0	0
	PUR	Mail/Courier Services	0	0	0	0	0
IAY							
	VHS	Fleet Management - Motor Pool	0	0	0	0	Ü
IBA	VHS RMG	Fleet Management - Motor Pool Risk Management (all funds)	0	0	0	0	
IBA IBP							0
IBA IBP	RMG	Risk Management (all funds)	0	0	0	0	C
IBA IBP ICB	RMG	Risk Management (all funds) Fleet Management - Garage SUBTOTALS	0	0	0	0	0 0

			Computer Software		Equip	ment	
Fund	Dept		Acquisition Costs	Depreciation Expense	Acquisition Costs	Use Allow 0.066667	Total
EAD	MCR	Arrowhead Regional Medical Center (all funds)	0	0	0	0	0
		SUBTOTALS	0	0	0	0	0
Genera	al Fund C	Operating Units					
AAA	APT	Airports (all funds)	0	0	647,774	43,185	43,185
AAA	ASR	Assessor/Recorder/County Clerk	36,504	6,301	1,569,807	104,654	110,956
AAA	AWM	Agriculture/Weights & Measures (all funds)	0	0	358,290	23,886	23,886
AAA	BDF	Board of Supervisors (all funds)	0	0	13,641	909	909
AAA	CBD	Clerk of the Board	0	0	0	0	0
AAA	CCM	County Museum (all funds)	0	0	372,384	24,826	24,826
AAA	CCP	Regional Parks (all funds)	0	0	1,325,379	88,359	88,359
AAA	ccs	PH - California Children's Services	149,475	4,152	33,495	2,233	6,385
AAA	CTN	CTC - Court Judicial Benefits	0	0	0	0	0
AAA	DAT	District Attorney (all funds)	6,000	1,833	570,398	38,027	39,860
AAA	DCS	Child Support Services	0	0	0	0	0
AAA	DPA	Human Services Admin Claim (all funds)	0	0	0	0	0
AAA	EDF	Economic Development Function (all funds)	0	0	79,627	5,308	5,308
AAA	EMC	PH - Indigent Ambulance	0	0	0	0	0
AAA	FLP	CTC - Drug Court Programs	0	0	0	0	0
AAA	GJY	Grand Jury	0	0	0	0	0
AAA	HCC	Health Administration	0	0	0	0	0
AAA	IDC	Indigent Defense	0	0	0	0	0
AAA	JPL	Capital Facilities Leases	0	0	0	0	0
AAA	LIT	Litigation Proceeds and Uses	0	0	0	0	0
AAA	LNJ	Law and Justice Group (all funds)	0	0	0	0	0
AAA	LUS	Land Use Services Department (all funds)	0	0	296,305	19,754	19,754
AAA	MLH	Behavioral Health (all funds)	0	0	0	0	0
AAA	OCH	HR - Ctr for Emp Hith & Wellness	0	0	14,032	935	935

			Computer	Software	Equip	ment	
Fund	Dept		Acquisition Costs	Depreciation Expense	Acquisition Costs	Use Allow 0.066667	Total
AAA	PBD	Public Defender	0	0	445,964	29,731	29,731
AAA	PGD	Public Guardian - Conservator	0	0	53,544	3,570	3,570
AAA	PHL	Public Health	283,749	87,788	3,546,773	236,453	324,241
AAA	PRB	Probation - Admin, Corr & Det (all funds)	0	0	3,216,187	214,414	214,414
AAA	ROV	Registrar of Voters	0	0	1,455,869	97,058	97,058
AAA	SCL	County Schools	0	0	0	0	0
AAA	SHR	Sheriff/Coroner/Public Administrator (all funds)	2,639,180	764,751	75,909,259	5,060,643	5,825,394
AAA	SVR	PW - Surveyor (all funds)	0	0	401,738	26,783	26,783
AAA	TRC	CTC - Trial Court Funding	0	0	0	0	0
AAA	VAF	Veterans Affairs	0	0	13,246	883	883
		SUBTOTALS	3,114,908	864,826	90,323,713	6,021,611	6,886,437
	Operating (various)		0	0	5,695,221	379,683	379,683
(various	s) (various)	Brd-Gov'd Special Districts (summary)	0	0	5,695,221	379,683	379,683
AAF	OOA	Aging and Adult Services (all funds)	0	0	44,078	2,939	2,939
CJV	CIP	Capital Improvement Funds (all funds)	0	0	76,560	5,104	5,104
FPD	106	SBC Fire Protection District (all funds)	24,500	8,167	41,976,574	2,798,452	2,806,619
RFZ	097	Flood Control District (all zones)	0	0	50,100	3,340	3,340
RHH	498	IHSS Public Authority	0	0	0	0	0
RRC	903	Children & Families First Commission	0	0	0	0	0
RSC	HPS	Preschool Services	0	0	2,379,237	158,617	158,617
SAA	TRA	Transportation (all funds)	0	0	33,663,758	2,244,262	2,244,262
SAC	JOB	Workforce Development (all funds)	0	0	239,907	15,994	15,994
SAP	CLB	County Library (all funds)	0	0	983,716	65,581	65,581
SCJ	CAO	Courthouse Temp Construction	0	0	0	0	0
SCM	CAO	Criminal Justice Temp Const	0	0	0	0	0
	CAO	Disaster Recovery Fund	0	0	0	0	C
SFH	0, 10	,					

Fund			Computer Software		Equipment		
	Dept		Acquisition Costs	Depreciation Expense	Acquisition Costs	Use Allow 0.066667	Total
STD	905	Authority for the Handicapped	0	0	0	0	0
		SUBTOTALS	559,430	156,758	86,117,030	5,741,164	5,897,922
All Oth	er						
(various) (various)	All Other	0	0	1,604,801	106,987	106,987
(various) (various)	Self-Gov'd Special Districts (summary)	0	0	0	0	0
MPA	500	Mojave Desert AQMD (all funds)	0	0	0	0	0
NFY	870	S A N B A G (all funds)	0	0	0	0	0
NGJ	875	Inland Library System (all funds)	0	0	0	0	0
NHY	890	LAFCO	0	0	0	0	0
NIA	900	County Law Library	0	0	0	0	0
PAB	RET	Board of Retirement - Admin (all funds)	0	0	51,606	3,440	3,440
SQE	SSV	SA San Sevaine RDA - Tax Inc 80% (all funds)	0	0	16,355	1,090	1,090
		SUBTOTALS	0	0	1,672,762	111,518	111,518
		TOTALS	3,790,842	1,037,748	180,437,423	12,029,222	13,066,969



In compliance with 2 CFR Part 225 (formerly OMB Circular A-87), the Countywide Cost Allocation Plan allocates Rent costs. The following "Rent – Allowed Cost" section is the result of the analysis of the rents paid by Real Estate Services Rent unit, AAA-RNT, and the costs transferred to user departments. The difference between those amounts appears in the "Total Allowed Costs" column. The "Total Allowed Costs" are included in the total actual costs of the affected departments.

Fund	Dept		Rent Paid by Real Estate Svcs For Others	Less Amount Transferred To User	Total Allowed Costs
Centra	al Support	Service Units			
AAA	ANE	Architecture & Engineering	0	0	0
AAA	ATX	Auditor-Controller/Treasurer/Tax Collector	0	0	0
AAA	CAO/FAE	3 County Administrative Office	0	0	0
AAA	CCL	County Counsel	6,132	6,132	0
AAA	FMC	Facilities Management - Custodial	0	0	0
AAA	FMG	Facilities Management - Grounds	0	0	0
AAA	FMM	Facilities Management - Maintenance	0	0	0
AAA	HRD/UNI	Human Resources	0	0	0
AAA	PUR	Purchasing	0	0	0
AAA	RPR/RN1	Real Estate Services/Rent	0	0	0
AAA	SDD	IS - Systems Application Development	0	0	0
		SUBTOTALS	6,132	6,132	0
	al Service				
IAG	PUR	Printing Services	0	0	0
IAJ	(various)	IS - Computer Operations	0	0	0
IAM	(various)	IS - Telecommunication Services	0	0	0
IAV	PUR	Surplus Property & Storage Operations	0	0	0
IAY	PUR	Mail/Courier Services	0	0	0
IBA	VHS	Fleet Management - Motor Pool	0	0	0
IBP	RMG	Risk Management (all funds)	0	0	0
ICB	VHS	Fleet Management - Garage	66,960	66,960	0
		SUBTOTALS	66,960	66,960	0
Enterp	rise Fund	S			

Fund	Dept		Rent Paid by Real Estate Svcs For Others	Less Amount Transferred To User	Total Allowed Costs
EAD MCR	MCR	Arrowhead Regional Medical Center (all funds)	373,538	373,538	0
		SUBTOTALS	373,538	373,538	0
Genera	al Fund C	Operating Units			
AAA	APT	Airports (all funds)	0	0	0
AAA	ASR	Assessor/Recorder/County Clerk	88,145	88,145	0
AAA	AWM	Agriculture/Weights & Measures (all funds)	69,648	69,648	0
AAA	BDF	Board of Supervisors (all funds)	0	0	0
AAA	CBD	Clerk of the Board	0	0	0
AAA	CCM	County Museum (all funds)	98,958	98,958	0
AAA	CCP	Regional Parks (all funds)	0	0	0
AAA	CCS	PH - California Children's Services	293,080	293,080	0
AAA	CTN	CTC - Court Judicial Benefits	0	0	0
AAA	DAT	District Attorney (all funds)	800,080	800,080	0
AAA	DCS	Child Support Services	3,116,583	3,116,583	0
AAA	DPA	Human Services Admin Claim (all funds)	21,338,700	21,337,375	1,326
AAA	EDF	Economic Development Function (all funds)	0	0	0
AAA	EMC	PH - Indigent Ambulance	0	0	0
AAA	FLP	CTC - Drug Court Programs	0	0	0
AAA	GJY	Grand Jury	0	0	0
AAA	HCC	Health Administration	0	0	0
AAA	IDC	Indigent Defense	0	0	0
AAA	JPL	Capital Facilities Leases	0	0	0
AAA	LIT	Litigation Proceeds and Uses	0	0	0
AAA	LNJ	Law and Justice Group (all funds)	0	0	0
AAA	LUS	Land Use Services Department (all funds)	0	0	0
AAA	MLH	Behavioral Health (all funds)	4,126,542	4,126,542	0
AAA	ОСН	HR - Ctr for Emp Hith & Wellness	0	0	0

Fund	Dept		Rent Paid by Real Estate Svcs For Others	Less Amount Transferred To User	Total Allowed Costs
AAA	PBD	Public Defender	435,199	435,199	0
AAA	PGD	Public Guardian - Conservator	0	0	0
AAA	PHL	Public Health	2,863,748	2,863,748	0
AAA	PRB	Probation - Admin, Corr & Det (all funds)	1,448,760	1,448,760	0
AAA	ROV	Registrar of Voters	0	0	0
AAA	SCL	County Schools	0	0	0
AAA	SHR	Sheriff/Coroner/Public Administrator (all funds)	690,282	690,282	0
AAA	SVR	PW - Surveyor (all funds)	0	0	0
AAA	TRC	CTC - Trial Court Funding	0	0	0
AAA	VAF	Veterans Affairs	0	0	0
		SUBTOTALS	35,369,726	35,368,400	1,326
•	, , , ,			·	
(various	s) (various)	Brd-Gov'd Special Districts (summary)	73,332	73,332	0
AAF	OOA	Aging and Adult Services (all funds)	0	0	0
CJV	CIP	Capital Improvement Funds (all funds)	0	0	0
FPD	106	SBC Fire Protection District (all funds)	0	0	0
RFZ	097	Flood Control District (all zones)	^	0	
		Flood Control District (all zones)	0	U	0
RHH	498	IHSS Public Authority	0	0	0
	498 903				
RRC RSC	903 HPS	IHSS Public Authority Children & Families First Commission Preschool Services	0	0	0
RRC	903	IHSS Public Authority Children & Families First Commission	0	0 0	0
RRC	903 HPS	IHSS Public Authority Children & Families First Commission Preschool Services	0 0 2,543,247	0 0 2,543,189	0 0 58
RRC RSC BAA	903 HPS TRA	IHSS Public Authority Children & Families First Commission Preschool Services Transportation (all funds)	0 0 2,543,247 0	0 0 2,543,189 0	0 0 58 0
RRC RSC SAA SAC	903 HPS TRA JOB	IHSS Public Authority Children & Families First Commission Preschool Services Transportation (all funds) Workforce Development (all funds)	0 0 2,543,247 0 1,419,864	0 0 2,543,189 0 1,419,864	0 0 58 0
RRC RSC SAA SAC	903 HPS TRA JOB CLB	IHSS Public Authority Children & Families First Commission Preschool Services Transportation (all funds) Workforce Development (all funds) County Library (all funds)	0 0 2,543,247 0 1,419,864 461,003	0 0 2,543,189 0 1,419,864 461,003	0 0 58 0 0
RRC RSC SAA SAC SAP	903 HPS TRA JOB CLB	IHSS Public Authority Children & Families First Commission Preschool Services Transportation (all funds) Workforce Development (all funds) County Library (all funds) Courthouse Temp Construction	0 0 2,543,247 0 1,419,864 461,003	0 0 2,543,189 0 1,419,864 461,003	0 0 58 0 0 0

Fund	Dept		Rent Paid by Real Estate Svcs For Others	Less Amount Transferred To User	Total Allowed Costs
STD	905	Authority for the Handicapped	0	0	0
		SUBTOTALS	4,882,616	4,882,558	58
All Othe	er				
various)	(various)	All Other	0	0	0
various)	(various)	Self-Gov'd Special Districts (summary)	0	0	0
ИРA	500	Mojave Desert AQMD (all funds)	0	0	0
NFY	870	S A N B A G (all funds)	0	0	0
IGJ	875	Inland Library System (all funds)	0	0	0
NHY	890	LAFCO	0	0	0
NΑ	900	County Law Library	0	0	0
PAB	RET	Board of Retirement - Admin (all funds)	0	0	0
SQE	SSV	SA San Sevaine RDA - Tax Inc 80% (all funds)	0	0	0
		SUBTOTALS	0	0	0
		TOTALS	40,698,972	40,697,588	1,384



In compliance with 2 CFR Part 225 (formerly OMB Circular A-87), the Countywide Cost Allocation Plan
allocates Space Use allowed costs. The following "Space Use - Allowed Cost" section is the result of the
analysis of building information data that is maintained by County Administrative Office. The "Space Use
Allowance" is two percent (2%) use allowance of total capitalized building cost.

			County-Own	ed Buildings
				Space Use
F al	Dont		Acquisition	Allowance
Fund	Dept		Cost	2%
Central	Support Se	rvice Units		
AAA	ANE	Architecture & Engineering	925,351	18,507
AAA	ATX	Auditor-Controller/Treasurer/Tax Collector	13,329,993	266,600
AAA	CAO/FAB	County Administrative Office	5,746,561	114,931
AAA	CCL	County Counsel	6,129,110	122,582
AAA	FMC	Facilities Management - Custodial	1,040,780	20,816
AAA	FMG	Facilities Management - Grounds	106,747	2,135
AAA	FMM	Facilities Management - Maintenance	1,441,080	28,822
AAA	HRD/UNI	Human Resources	2,525,513	50,510
AAA	PUR	Purchasing	543,154	10,863
AAA	RPR/RNT	Real Estate Services/Rent	1,666,097	33,322
AAA	SDD	IS - Systems Application Development	170,081	3,402
		SUBTOTALS	33,624,468	672,489
Interna	I Service Fu	nds		
IAG	PUR	Printing Services	1,021,583	20,432
IAJ	(various)	IS - Computer Operations	9,354,787	187,096
IAM	(various)	IS - Telecommunication Services	4,098,261	81,965
IAV	PUR	Surplus Property & Storage Operations	1,894,099	37,882
IAY	PUR	Mail/Courier Services	487,888	9,758
IBA	VHS	Fleet Management - Motor Pool	0	0
IBP	RMG	Risk Management (all funds)	3,165,939	63,319
ICB	VHS	Fleet Management - Garage	0	0
		SUBTOTALS	20,022,557	400,451
Enterp	rise Funds			
EAA	SWM	PW - Solid Waste Management (all funds)	0	0
EAD	MCR	Arrowhead Regional Medical Center (all funds)	0	0
		SUBTOTALS	0	0

			County-Owned Buildings		
			Acquicition	Space Use Allowance 2%	
Fund	Dept		Acquisition Cost		
Senera	I Fund Op	erating Units			
AAA	APT	Airports (all funds)	1,476,491	29,530	
AAA	ASR	Assessor/Recorder/County Clerk	14,953,826	299,077	
AAA	AWM	Agriculture/Weights & Measures (all funds)	1,389,425	27,788	
AAA	BDF	Board of Supervisors (all funds)	5,154,220	103,084	
λAA	CBD	Clerk of the Board	1,211,021	24,220	
λAA	CCM	County Museum (all funds)	16,741,246	334,825	
AAA	CCP	Regional Parks (all funds)	26,496,431	529,929	
AAA	ccs	PH - California Children's Services	0	0	
AAA	CTN	CTC - Court Judicial Benefits	0	0	
AAA	DAT	District Attorney (all funds)	20,500,587	410,012	
AAA	DCS	Child Support Services	0	0	
AAA	DPA	Human Services Admin Claim (all funds)	2,386,622	47,732	
AAA	EDF	Economic Development Function (all funds)	2,898,691	57,974	
AAA	EMC	PH - Indigent Ambulance	0	0	
AAA	FLP	CTC - Drug Court Programs	0	0	
AAA	GJY	Grand Jury	766,690	15,334	
AAA	HCC	Health Administration	0	0	
AAA	IDC	Indigent Defense	0	0	
AA	JPL	Capital Facilities Leases	0	0	
AA	LIT	Litigation Proceeds and Uses	0	0	
AAA	LNJ	Law and Justice Group (all funds)	0	0	
\AA	LUS	Land Use Services Department (all funds)	9,124,070	182,481	
AAA	MLH	Behavioral Health (all funds)	0	0	
AAA	OCH	HR - Ctr for Emp Hith & Wellness	0	0	
AAA	PBD	Public Defender	10,534,152	210,683	
AA	PGD	Public Guardian - Conservator	2,036,835	40,737	
AA	PHL	Public Health	12,094,673	241,893	
AA	PRB	Probation - Admin, Corr & Det (all funds)	124,656,265	2,493,125	
AΑ	ROV	Registrar of Voters	3,292,343	65,847	
AAA	SCL	County Schools	4,329,983	86,600	
\AA	SHR	Sheriff/Coroner/Public Administrator (all funds)	259,287,409	5,185,748	
AAA	SVR	PW - Surveyor (all funds)	491,287	9,826	

			County-Owr	ned Buildings
			Acquicition	Space Use Allowance
Fund	Dept		Acquisition Cost	Allowance 2%
AAA	TRC	CTC - Trial Court Funding	0	0
AAA	VAF	Veterans Affairs	1,809,440	36,189
		SUBTOTALS	521,631,708	10,432,634
Other Op	perating U	nits		
(various)	(various)	Brd-Gov'd Special Districts (summary)	967,138	19,343
AAF	OOA	Aging and Adult Services (all funds)	0	0
CJV	CIP	Capital Improvement Funds (all funds)	0	0
FPD	106	SBC Fire Protection District (all funds)	9,250,423	185,008
RFZ	097	Flood Control District (all zones)	1,723,169	34,463
RHH	498	IHSS Public Authority	0	0
RRC	903	Children & Families First Commission	0	0
RSC	HPS	Preschool Services	4,256,793	85,136
SAA	TRA	Transportation (all funds)	6,601,495	132,030
SAC	JOB	Workforce Development (all funds)	0	0
SAP	CLB	County Library (all funds)	18,802,002	376,040
SFH	CAO	Disaster Recovery Fund	0	0
SMI	ICM	Inland Cnties Emrgncy Mdcl Agnt (ICEMA)	0	0
STD	905	Authority for the Handicapped	0	0
		SUBTOTALS	41,601,020	832,020
All Other	r			
(various)	(various)	All Other	139,043,105	2,780,862
(various)	(various)	Self-Gov'd Special Districts (summary)	0	0
MPA	500	Mojave Desert AQMD (all funds)	0	0
NFY	870	S A N B A G (all funds)	0	0
NGJ	875	Inland Library System (all funds)	0	0
NHY	890	LAFCO	0	0
NIA	900	County Law Library	0	0
PAB	RET	Board of Retirement - Admin (all funds)	0	0
SQE	SSV	SA San Sevaine RDA - Tax Inc 80% (all funds)	1,501	30

		County-Owned Build	
Fund			Space Use
		Acquisition	Allowance
	Dept	Cost	2%
	SUBTOTALS	139,044,606	2,780,892
	TOTALS	755,924,359	15,118,487



In compliance with 2 CFR Part 225 (formerly OMB Circular A-87), the Countywide Cost Allocation Plan allocates Utilities allowed costs. The following "Utilities – Allowed Cost" section allocates total actual utility costs paid by Facilities Management–Utilities, AAA-UTL, to user departments based on building occupied square footage. The "Total Allowed Costs" are the utility paid, less any refunds or amounts transferred to user departments.

Fund	Dept		Utilities Paid by Facilities Management For Other	Less Refunds/Amount Transferred To User	Total Allowed Costs
Centra	Support Se	rvice Units			
AAA	ANE	Architecture & Engineering	15,414	0	15,414
AAA	ATX	Auditor-Controller/Treasurer/Tax Collector	279,354	0	279,354
AAA	CAO/FAB	County Administrative Office	95,724	0	95,724
AAA	CCL	County Counsel	102,097	0	102,097
AAA	FMC	Facilities Management - Custodial	49,048	0	49,048
AAA	FMG	Facilities Management - Grounds	5,031	0	5,031
AAA	FMM	Facilities Management - Maintenance	67,912	0	67,912
AAA	HRD/UNI	Human Resources	93,344	0	93,344
AAA	PUR	Purchasing	15,806	0	15,806
AAA	RPR/RNT	Real Estate Services/Rent	27,753	0	27,753
AAA	SDD	IS - Systems Application Development	9,310	0	9,310
		SUBTOTALS	760,793	0	760,793
Intorno	I Samilaa Eu	n d o			
	I Service Fu		28 507	0	28 507
IAG	PUR	Printing Services	28,507 474.676	0	28,507 474,676
IAG IAJ	PUR (various)		474,676	0 0 0	474,676
IAG IAJ IAM	PUR (various) (various)	Printing Services IS - Computer Operations IS - Telecommunication Services	474,676 288,855	0	474,676 288,855
IAG IAJ IAM IAV	PUR (various)	Printing Services IS - Computer Operations	474,676	0 0	474,676
Interna IAG IAJ IAM IAV IAY	PUR (various) (various) PUR	Printing Services IS - Computer Operations IS - Telecommunication Services Surplus Property & Storage Operations	474,676 288,855 55,118	0 0 0	474,676 288,855 55,118
IAG IAJ IAM IAV IAY	PUR (various) (various) PUR PUR	Printing Services IS - Computer Operations IS - Telecommunication Services Surplus Property & Storage Operations Mail/Courier Services	474,676 288,855 55,118 14,197	0 0 0 0	474,676 288,855 55,118 14,197
IAG IAJ IAM IAV IAY	PUR (various) (various) PUR PUR VHS	Printing Services IS - Computer Operations IS - Telecommunication Services Surplus Property & Storage Operations Mail/Courier Services Fleet Management - Motor Pool	474,676 288,855 55,118 14,197 41,222	0 0 0 0	474,676 288,855 55,118 14,197 41,222
IAG IAJ IAM IAV IAY IBA	PUR (various) (various) PUR PUR VHS RMG	Printing Services IS - Computer Operations IS - Telecommunication Services Surplus Property & Storage Operations Mail/Courier Services Fleet Management - Motor Pool Risk Management (all funds)	474,676 288,855 55,118 14,197 41,222 62,464	0 0 0 0 0	474,676 288,855 55,118 14,197 41,222 62,464
IAG IAJ IAM IAV IAY IBA IBP ICB	PUR (various) (various) PUR PUR VHS RMG	Printing Services IS - Computer Operations IS - Telecommunication Services Surplus Property & Storage Operations Mail/Courier Services Fleet Management - Motor Pool Risk Management (all funds) Fleet Management - Garage	474,676 288,855 55,118 14,197 41,222 62,464 119,183	0 0 0 0 0 0	474,676 288,855 55,118 14,197 41,222 62,464 119,183
IAG IAJ IAM IAV IAY IBA IBP ICB	PUR (various) (various) PUR PUR VHS RMG VHS	Printing Services IS - Computer Operations IS - Telecommunication Services Surplus Property & Storage Operations Mail/Courier Services Fleet Management - Motor Pool Risk Management (all funds) Fleet Management - Garage	474,676 288,855 55,118 14,197 41,222 62,464 119,183	0 0 0 0 0 0	474,676 288,855 55,118 14,197 41,222 62,464 119,183
IAG IAJ IAM IAV IAY IBA IBP ICB	PUR (various) (various) PUR PUR VHS RMG VHS	Printing Services IS - Computer Operations IS - Telecommunication Services Surplus Property & Storage Operations Mail/Courier Services Fleet Management - Motor Pool Risk Management (all funds) Fleet Management - Garage SUBTOTALS	474,676 288,855 55,118 14,197 41,222 62,464 119,183 1,084,222	0 0 0 0 0 0	474,676 288,855 55,118 14,197 41,222 62,464 119,183 1,084,222

Fund	Dept	t	Utilities Paid by Facilities Management For Other	Less Refunds/Amount Transferred To User	Total Allowed Costs
Genera	l Fund Ope	erating Units			
AAA	APT	Airports (all funds)	311,834	0	311,834
AAA	ASR	Assessor/Recorder/County Clerk	315,731	0	315,731
AAA	AWM	Agriculture/Weights & Measures (all funds)	29,923	0	29,923
AAA	BDF	Board of Supervisors (all funds)	63,548	0	63,548
AAA	CBD	Clerk of the Board	20,173	0	20,173
AAA	CCM	County Museum (all funds)	378,642	0	378,642
AAA	CCP	Regional Parks (all funds)	2,829,880	0	2,829,880
AAA	ccs	PH - California Children's Services	0	0	0
AAA	CTN	CTC - Court Judicial Benefits	0	0	0
AAA	DAT	District Attorney (all funds)	286,021	0	286,021
AAA	DCS	Child Support Services	0	0	0
AAA	DPA	Human Services Admin Claim (all funds)	38,030	0	38,030
AAA	EDF	Economic Development Function (all funds)	33,905	0	33,905
AAA	EMC	PH - Indigent Ambulance	0	0	0
AAA	FLP	CTC - Drug Court Programs	0	0	0
AAA	GJY	Grand Jury	9,176	0	9,176
AAA	HCC	Health Administration	0	0	0
AAA	IDC	Indigent Defense	0	0	0
AAA	JPL	Capital Facilities Leases	0	0	0
AAA	LIT	Litigation Proceeds and Uses	0	0	0
AAA	LNJ	Law and Justice Group (all funds)	0	0	0
AAA	LUS	Land Use Services Department (all funds)	127,250	0	127,250
AAA	MLH	Behavioral Health (all funds)	242,364	0	242,364
AAA	OCH	HR - Ctr for Emp Hith & Wellness	0	0	0
AAA	PBD	Public Defender	165,887	0	165,887
AAA	PGD	Public Guardian - Conservator	77,420	0	77,420
AAA	PHL	Public Health	427,204	0	427,204
AAA	PRB	Probation - Admin, Corr & Det (all funds)	1,334,160	0	1,334,160
AAA	ROV	Registrar of Voters	95,807	0	95,807
AAA	SCL	County Schools	29,867	0	29,867
AAA	SHR	Sheriff/Coroner/Public Administrator (all fund	s) 7,432,926	0	7,432,926
AAA	SVR	PW - Surveyor (all funds)	26,969	0	26,969
AAA	TRC	CTC - Trial Court Funding	0	0	0

Fund	Dept	!	Utilities Paid by Facilities Management For Other	Less Refunds/Amount Transferred To User	Total Allowed Costs
AAA	VAF	Veterans Affairs	23,971	0	23,971
		SUBTOTALS	14,300,686	0	14,300,686
Other Op	erating U	nits			
(various)	(various)	Brd-Gov'd Special Districts (summary)	39,879	0	39,879
AAF	OOA	Aging and Adult Services (all funds)	0	0	0
CJV	CIP	Capital Improvement Funds (all funds)	0	0	0
FPD	106	SBC Fire Protection District (all funds)	119,854	0	119,854
RFZ	097	Flood Control District (all zones)	82,855	0	82,855
RHH	498	IHSS Public Authority	0	0	0
RRC	903	Children & Families First Commission	0	0	0
RSC	HPS	Preschool Services	44,872	0	44,872
SAA	TRA	Transportation (all funds)	168,707	0	168,707
SAC	JOB	Workforce Development (all funds)	0	0	0
SAP	CLB	County Library (all funds)	13,803	0	13,803
SCJ	CAO	Courthouse Temp Construction	0	0	0
SCM	CAO	Criminal Justice Temp Const	0	0	0
SFH	CAO	Disaster Recovery Fund	0	0	0
SMI	ICM	Inland Cnties Emrgncy Mdcl Agnt (ICEMA)	0	0	0
STD	905	Authority for the Handicapped	0	0	0
		SUBTOTALS	469,969	0	469,969
All Other					
(various)	(various)	All Other	1,046,634	0	1,046,634
(various)	(various)	Self-Gov'd Special Districts (summary)	0	0	0
MPA	500	Mojave Desert AQMD (all funds)	0	0	0
NFY	870	S A N B A G (all funds)	0	0	0
NGJ	875	Inland Library System (all funds)	0	0	0
NHY	890	LAFCO	0	0	0
NIA	900	County Law Library	0	0	0
PAB	RET	Board of Retirement - Admin (all funds)	0	0	0
SQE	SSV	SA San Sevaine RDA - Tax Inc 80% (all fund	ds) 25	0	25

Fund	Dept		Utilities Paid by Facilities Management For Other	Less Refunds/Amount Transferred To User	Total Allowed Costs
		SUBTOTALS	1,046,659	0	1,046,659
		TOTALS	17,775,391	0	17,775,391



ARCHITECTURE AND ENGINEERING

AAA ANE

STATEMENT OF FUNCTION

The Architecture and Engineering Department is responsible for the planning, design, and administration of the County's capital improvement projects.

DESCRIPTION OF COSTS

The costs allocated include:

- (1) Current Expenditures: Salaries and employee benefits, services and supplies (net of abatements and encumbered amounts), interest on leased/purchased equipment, interfund charges, and payments on prior-year encumbrances;
- (2) Computer Software Depreciation Expense:
 Straight-line method over 36 months of the acquisition cost of computer software;
 Equipment Use Allowance:
 6.67% of the acquisition cost of capitalized equipment;
- (3) Space Use Allowance:2% of building acquisition costs; and
- (4) Unbilled Utilities Costs.

Miscellaneous revenue, if any, is deducted from the above costs to determine the Net Allocable amount.

The allowable costs are allocated to all benefiting entities based on actual hours recorded.

Revenues and program reimbursements for services provided by Architecture and Engineering are credited against the applicable entity's share of allowable costs.

Architecture & Engineering

1st Allocation

Details	Source Section	Amount
COSTS		
Current Expenditures	4	2,326,416
Computer Software Depreciation & Equipment Use	5	1,372
Space Use	7	18,507
Utilities	8	15,414
TOTAL ALLOCABLE		2,361,710
NET ALLOCABLE		2,361,710

Allocation to Function

Function	Actual Expenditures	Dist. of 1st Alloc. to Function 1.0152	Less: Unallocated Costs	Less: Program Reimbursement
A&E Services - Actual Hours	2,326,416	2,361,710	0	0
TOTALS	2,326,416	2,361,710	0	0

Architecture & Engineering

2nd Allocation

Fund	Dept	Description	Amount
AAA	ANE	Architecture & Engineering	0
AAA	ATX	Auditor-Controller/Treasurer/Tax Collector	10,462
AAA	CAO/FAB	County Administrative Office	3,584
AAA	CCL	County Counsel	126,065
AAA	FMC	Facilities Management - Custodial	(517)
AAA	FMG	Facilities Management - Grounds	(461)
AAA	FMM	Facilities Management - Maintenance	(1,250)
AAA	HRD/UNI	Human Resources	7,503
AAA	PUR	Purchasing	0
AAA	RPR/RNT	Real Estate Services/Rent	0
AAA	SDD	IS - Systems Application Development	56,218
TOTAL ALLOCABLE			201,603

Allocation to Function

	Dist. of 2nd Alloc.		
Allowed 1st Allocation	to Function 0.0867	Allowed 2nd Allocation	Base Used In Allocating to Benefiting Budget Units
2,361,710	201,603	201,603	Actual Hours
2,361,710	201,603	201,603	

Architecture & Engineering AAA-ANE (1st Allocation)

			Actua	l Hours		
			Base:	Allocation:		
			Actual Hours	Base x 116.1116		
Fund	Dept		Hours	110.1110	Credits	Total
Central S	Support Servic	e Units				
AAA	ANE	Architecture & Engineering				(
AAA	ATX	Auditor-Controller/Treasurer/Tax Collector				(
AAA	CAO/FAB	County Administrative Office				(
AAA	CCL	County Counsel				(
AAA	FMC	Facilities Management - Custodial				(
AAA	FMG	Facilities Management - Grounds				(
AAA	FMM	Facilities Management - Maintenance				(
AAA	HRD/UNI	Human Resources				(
AAA	PUR	Purchasing				(
AAA	RPR/RNT	Real Estate Services/Rent				(
AAA	SDD	IS - Systems Application Development				(
Operatin	g Units					
nternal S	Service Funds					
IAG	PUR	Printing Services				(
AJ	(various)	IS - Computer Operations				
AM	(various)	IS - Telecommunication Services				
AV	PUR	Surplus Property & Storage Operations				(
ΙΑΥ	PUR	Mail/Courier Services				(
IBA	VHS	Fleet Management - Motor Pool				(
IBP	RMG	Risk Management (all funds)				(
ICB	VHS	Fleet Management - Garage				(
Enterpris	se Funds					
EAA	SWM	PW - Solid Waste Management (all funds)				(
EAD	MCR	Arrowhead Regional Medical Center (all funds)	877	101,830	106,471	(4,64
General	Fund Operatin	g Units				
AAA	APT	Airports (all funds)	93	10,798	14,360	(3,56
\AA	ASR	Assessor/Recorder/County Clerk				
AAA	AWM	Agriculture/Weights & Measures (all funds)				(
AAA	BDF	Board of Supervisors (all funds)				(
AAA	CBD	Clerk of the Board				

Architecture & Engineering AAA-ANE (1st Allocation)

			Actua	Actual Hours		
			Base:	Allocation:		
			Actual	Base x		
Fund	Dept		Hours	116.1116	Credits	Total
AAA	CCM	County Museum (all funds)				0
AAA	CCP	Regional Parks (all funds)			1,185	(1,185)
AAA	CCS	PH - California Children's Services				0
AAA	CTN	CTC - Court Judicial Benefits				0
AAA	DAT	District Attorney (all funds)				0
AAA	DCS	Child Support Services				0
AAA	DPA	Human Services Admin Claim (all funds)				0
AAA	EDF	Economic Development Function (all funds)				0
AAA	EMC	PH - Indigent Ambulance				0
AAA	FLP	CTC - Drug Court Programs				0
AAA	GJY	Grand Jury				0
AAA	HCC	Health Administration				0
AAA	IDC	Indigent Defense				0
AAA	JPL	Capital Facilities Leases				0
AAA	LIT	Litigation Proceeds and Uses				0
AAA	LNJ	Law and Justice Group (all funds)				0
AAA	LUS	Land Use Services Department (all funds)				0
AAA	MLH	Behavioral Health (all funds)				0
AAA	OCH	HR - Ctr for Emp Hith & Wellness				0
AAA	PBD	Public Defender				0
AAA	PGD	Public Guardian - Conservator				0
AAA	PHL	Public Health				0
AAA	PRB	Probation - Admin, Corr & Det (all funds)				0
AAA	ROV	Registrar of Voters				0
AAA	SCL	County Schools				0
AAA	SHR	Sheriff/Coroner/Public Administrator (all funds)				0
AAA	SVR	PW - Surveyor (all funds)				0
AAA	TRC	CTC - Trial Court Funding				0
AAA	VAF	Veterans Affairs				0
Other Ope	erating Units					
(various)	(various)	Brd-Gov'd Special Districts (summary)				0
AAF	OOA	Aging and Adult Services (all funds)				0
CJV	CIP	Capital Improvement Funds (all funds)	19,370	2,249,082	2,349,297	(100,215)
FPD	106	SBC Fire Protection District (all funds)	•	•	-	0
RFZ	097	Flood Control District (all zones)				0

Architecture & Engineering AAA-ANE (1st Allocation)

			Actu			
			Base:	Allocation:		
Fund	Dept		Actual Hours	Base x 116.1116	Credits	Total
RHH	498	IHSS Public Authority				(
RRC	903	Children & Families First Commission				(
RSC	HPS	Preschool Services				(
SAA	TRA	Transportation (all funds)				(
SAC	JOB	Workforce Development (all funds)				(
SAP	CLB	County Library (all funds)				(
SCJ	CAO	Courthouse Temp Construction				(
SCM	CAO	Criminal Justice Temp Const				(
SFH	CAO	Disaster Recovery Fund				(
SMI	ICM	Inland Cnties Emrgncy Mdcl Agnt (ICEMA)				(
STD	905	Authority for the Handicapped				(
All Other						
various)	(various)	All Other				(
various)	(various)	Self-Gov'd Special Districts (summary)				(
MPA	500	Mojave Desert AQMD (all funds)				(
NFY	870	S A N B A G (all funds)				(
NGJ	875	Inland Library System (all funds)				(
YHV	890	LAFCO				(
NIA	900	County Law Library				(
PAB	RET	Board of Retirement - Admin (all funds)				(
SQE	SSV	SA San Sevaine RDA - Tax Inc 80% (all funds)				(
		Totals	20,340	2,361,710	2,471,313	(109,60

Architecture & Engineering AAA-ANE (2nd Allocation)

			Actua	Actual Hours		
Fund			Base:	Allocation:		
	Dept		Actual Hours	Base x 9.9117	Total	Total Allocation
Central S	Support Servic	e Units				
AAA	ANE	Architecture & Engineering			0	0
AAA	ATX	Auditor-Controller/Treasurer/Tax Collector			0	0
AAA	CAO/FAB	County Administrative Office			0	0
AAA	CCL	County Counsel			0	0
AAA	FMC	Facilities Management - Custodial			0	0
AAA	FMG	Facilities Management - Grounds			0	0
AAA	FMM	Facilities Management - Maintenance			0	0
AAA	HRD/UNI	Human Resources			0	0
AAA	PUR	Purchasing			0	0
AAA	RPR/RNT	Real Estate Services/Rent			0	0
AAA	SDD	IS - Systems Application Development			0	0
Operatin	_					
Internal S	Service Funds					
IAG	PUR	Printing Services			0	0
IAJ	(various)	IS - Computer Operations			0	0
IAM	(various)	IS - Telecommunication Services			0	0
IAV	PUR	Surplus Property & Storage Operations			0	0
IAY	PUR	Mail/Courier Services			0	0
IBA	VHS	Fleet Management - Motor Pool			0	0
IBP	RMG	Risk Management (all funds)			0	0
ICB	VHS	Fleet Management - Garage			0	0
Enterpris	se Funds					
EAA	SWM	PW - Solid Waste Management (all funds)			0	0
EAD	MCR	Arrowhead Regional Medical Center (all funds)	877	8,693	8,693	4,051
General I	Fund Operatin	g Units				
AAA	APT	Airports (all funds)	93	922	922	(2,640)
AAA	ASR	Assessor/Recorder/County Clerk			0	0
AAA	AWM	Agriculture/Weights & Measures (all funds)			0	0
AAA	BDF	Board of Supervisors (all funds)			0	0
AAA	CBD	Clerk of the Board			0	0

Architecture & Engineering AAA-ANE (2nd Allocation)

			Actual Hours			
			Base:	Allocation:		
Fund	Dept		Actual Hours	Base x 9.9117	Total	Total Allocation
AAA	CCM	County Museum (all funds)			0	0
AAA	CCP	Regional Parks (all funds)			0	(1,185)
AAA	ccs	PH - California Children's Services			0	0
AAA	CTN	CTC - Court Judicial Benefits			0	0
AAA	DAT	District Attorney (all funds)			0	0
AAA	DCS	Child Support Services			0	0
AAA	DPA	Human Services Admin Claim (all funds)			0	0
AAA	EDF	Economic Development Function (all funds)			0	0
AAA	EMC	PH - Indigent Ambulance			0	0
AAA	FLP	CTC - Drug Court Programs			0	0
AAA	GJY	Grand Jury			0	0
AAA	HCC	Health Administration			0	0
AAA	IDC	Indigent Defense			0	0
AAA	JPL	Capital Facilities Leases			0	0
AAA	LIT	Litigation Proceeds and Uses			0	0
AAA	LNJ	Law and Justice Group (all funds)			0	0
AAA	LUS	Land Use Services Department (all funds)			0	0
AAA	MLH	Behavioral Health (all funds)			0	0
AAA	OCH	HR - Ctr for Emp Hlth & Wellness			0	0
AAA	PBD	Public Defender			0	0
AAA	PGD	Public Guardian - Conservator			0	0
AAA	PHL	Public Health			0	0
AAA	PRB	Probation - Admin, Corr & Det (all funds)			0	0
AAA	ROV	Registrar of Voters			0	0
AAA	SCL	County Schools			0	0
AAA	SHR	Sheriff/Coroner/Public Administrator (all funds)			0	0
AAA	SVR	PW - Surveyor (all funds)			0	0
AAA	TRC	CTC - Trial Court Funding			0	0
AAA	VAF	Veterans Affairs			0	0
Other Ope	rating Units					
(various)	(various)	Brd-Gov'd Special Districts (summary)			0	0
AAF	OOA	Aging and Adult Services (all funds)			0	0
CJV	CIP	Capital Improvement Funds (all funds)	19,370	191,989	191,989	91,774
FPD	106	SBC Fire Protection District (all funds)			0	0

Architecture & Engineering AAA-ANE (2nd Allocation)

			Actua	l Hours		
			Base:	Allocation:		
Fund	Dept		Actual Hours	Base x 9.9117	Total	Total Allocation
RHH	498	IHSS Public Authority			0	0
RRC	903	Children & Families First Commission			0	0
RSC	HPS	Preschool Services			0	0
SAA	TRA	Transportation (all funds)			0	0
SAC	JOB	Workforce Development (all funds)			0	0
SAP	CLB	County Library (all funds)			0	0
SCJ	CAO	Courthouse Temp Construction			0	0
SCM	CAO	Criminal Justice Temp Const			0	0
SFH	CAO	Disaster Recovery Fund			0	0
SMI	ICM	Inland Cnties Emrgncy Mdcl Agnt (ICEMA)			0	0
STD	905	Authority for the Handicapped			0	0
All Other						
(various)	(various)	All Other			0	0
(various)	(various)	Self-Gov'd Special Districts (summary)			0	0
MPA	500	Mojave Desert AQMD (all funds)			0	0
NFY	870	S A N B A G (all funds)			0	0
NGJ	875	Inland Library System (all funds)			0	0
NHY	890	LAFCO			0	0
NIA	900	County Law Library			0	0
PAB	RET	Board of Retirement - Admin (all funds)			0	0
SQE	SSV	SA San Sevaine RDA - Tax Inc 80% (all funds)			0	0
		Totals	20,340	201,603	201,603	92,000



AUDITOR-CONTROLLER

AAA ATX

STATEMENT OF FUNCTION

The Auditor-Controller is responsible for the accounting, disbursing, auditing, and appropriations control for all segments of County government and its political subdivisions.

DESCRIPTION OF COSTS

The costs allocated include:

- (1) Current Expenditures:
 - Salaries and employee benefits, services and supplies (net of abatements and encumbered amounts), interest on leased/purchased equipment, interfund charges, and payments on prior-year encumbrances;
- (2) Computer Software Depreciation Expense:
 - Straight-line method over 36 months of the acquisition cost of computer software;
 - Equipment Use Allowance:
 - 6.67% of the acquisition cost of capitalized equipment;
- (3) Space Use Allowance:
 - 2% of building acquisition costs; and
- (4) Unbilled Utilities Costs.

Miscellaneous revenue, if any, is deducted from the above costs to determine the Net Allocable amount.

Current expenditures are distributed to each section/division based on actual costs and are the basis for distributing the Net Allocable amount.

The unallowable costs of the Auditor-Controller have been isolated and excluded from all allocations. The allowable costs are distributed among various sections/divisions on an equitable basis and are allocated to all benefiting entities using the following bases:

- (1) Audit Division actual hours;
- (2) Payroll Section number of payroll warrants;
- (3) Reporting number of employees;
- (4) Special Projects actual hours;
- (5) Warrant Processing number of accounting transactions.

The support costs for HS Auditing, Property Tax, School Claims and Treasurer, Tax Collector & Central Collections are charged to those units.

Revenues and program reimbursements for services provided by the Auditor-Controller are credited against the applicable entity's share of allowable costs.

Auditor-Controller/Treasurer/Tax Collector

1st Allocation

Details	Source Section	Amount
costs		
Current Expenditures	4	32,368,956
Computer Software Depreciation & Equipment Use	5	127,406
Space Use	7	266,600
Utilities	8	279,354
TOTAL ALLOCABLE		33,042,316
REVENUE		
Miscellaneous Revenue		81,286
		81,286
NET ALLOCABLE		32,961,030

Allocation to Function

		Dist. of 1st Alloc.	Less:	Less:
	Actual	to Function	Unallocated	Program
Function	Expenditures	1.0184	Costs	Reimbursemen
Administration	13,515	13,763	13,763	0
Audit Division	2,074,136	2,112,249	0	429,680
HS Auditing	4,505	4,588	0	0
Payroll	2,153,887	2,193,466	0	2,656
Property Tax	1,511,552	1,539,328	1,539,328	0
Reporting	2,116,779	2,155,676	0	24,904
SB 90 & PC 4750	147,779	147,779	0	147,779
School Claims	4,505	4,588	0	0
Special Projects	807,276	822,110	0	12,685
Treasurer/Tax Collector/Central Collections	20,711,162	21,091,736	21,091,736	0
Warrant Processing	2,823,859	2,875,748	0	0
TOTALS	32,368,956	32,961,030	22,644,827	617,705

Auditor-Controller/Treasurer/Tax Collector

2nd Allocation

Fund	Dept	Description	Amount
AAA	ANE	Architecture & Engineering	0
AAA	ATX	Auditor-Controller/Treasurer/Tax Collector	1,180,925
AAA	CAO/FAB	County Administrative Office	54,242
AAA	CCL	County Counsel	180,497
AAA	FMC	Facilities Management - Custodial	(9,570)
AAA	FMG	Facilities Management - Grounds	(8,522)
AAA	FMM	Facilities Management - Maintenance	(21,134)
AAA	HRD/UNI	Human Resources	67,857
AAA	PUR	Purchasing	41,500
AAA	RPR/RNT	Real Estate Services/Rent	0
AAA	SDD	IS - Systems Application Development	1,431,117
TOTAL	ALLOCABLE		2,916,912

Allocation to Function

	Dist. of 2nd Alloc.		
Allowed 1st	to Function	Allowed 2nd	
Allocation	0.0901	Allocation	Base Used In Allocating to Benefiting Budget Units
0	1,218	0	Not Allocated
1,682,569	186,910	186,910	Audit Division Actual Hours
4,588	406	406	Direct Charge
2,190,810	194,096	194,096	No. of Payroll Warrants
0	136,213	0	Not Allocated
2,130,772	190,753	190,753	No. of Employees
0	13,317	0	Not Allocated
4,588	406	406	Direct Charge
809,425	72,747	72,747	Management Services Actual Hours
0	1,866,376	0	Not Allocated
2,875,748	254,471	254,471	No. of Acctg. Transactions
9,698,498	2,916,912	899,789	

			Warrant P	rocessing	Reporting	
			Base:	Allocation:	Base:	Allocation:
Fund	Dept		No. of Acctg. Transactions	Base x 0.6470	No. of Employees	Base x 109.9139
Central S	Support Servic	e Units				
AAA	ANE	Architecture & Engineering	10,042	6,498	17	1,919
AAA	ATX	Auditor-Controller/Treasurer/Tax Collector	640,791	414,622	264	29,047
AAA	CAO/FAB	County Administrative Office	23,900	15,464	27	2,942
AAA	CCL	County Counsel	16,640	10,767	83	9,148
AAA	FMC	Facilities Management - Custodial	29,145	18,858	42	4,639
AAA	FMG	Facilities Management - Grounds	5,773	3,736	4	472
AAA	FMM	Facilities Management - Maintenance	43,063	27,864	58	6,397
AAA	HRD/UNI	Human Resources	39,610	25,630	105	11,524
AAA	PUR	Purchasing	68,726	44,469	16	1,742
AAA	RPR/RNT	Real Estate Services/Rent	29,371	19,004	23	2,524
AAA	SDD	IS - Systems Application Development	5,863	3,794	89	9,803
Operatin	_					
	Service Funds					
IAG	PUR	Printing Services	7,518	4,864	14	1,509
IAJ	(various)	IS - Computer Operations	27,147	17,565	116	12,771
IAM	(various)	IS - Telecommunication Services	34,866	22,560	87	9,500
IAV	PUR	Surplus Property & Storage Operations	1,364	883	2	220
IAY	PUR	Mail/Courier Services	5,474	3,542	25	2,697
IBA	VHS	Fleet Management - Motor Pool	16,559	10,714	3	330
IBP	RMG	Risk Management (all funds)	311,701	201,685	55	6,029
ICB	VHS	Fleet Management - Garage	35,719	23,112	70	7,648
Enterpris	se Funds					
EAA	SWM	PW - Solid Waste Management (all funds)	41,525	26,869	76	8,404
EAD	MCR	Arrowhead Regional Medical Center (all funds)	245,544	158,878	2,997	329,425
General	Fund Operatin	g Units				
AAA	APT	Airports (all funds)	18,306	11,845	19	2,088
AAA	ASR	Assessor/Recorder/County Clerk	50,487	32,667	211	23,187
AAA	AWM	Agriculture/Weights & Measures (all funds)	5,601	3,624	59	6,531
AAA	BDF	Board of Supervisors (all funds)	12,900	8,347	44	4,794
AAA	CBD	Clerk of the Board	5,727	3,706	13	1,408

Special I	Projects	Audit D	ivision	Payı	roll			
Base:	Allocation:	Base:	Allocation:	Base:	Allocation:			
Management Services Actual Hours	Base x 93.0427	Audit Division Actual Hours	Base x 117.3606	No. of Payroll Warrants	Base x 4.4652	Direct Charges	Credits	Total
				458	2,045			10,462
2,116	196,832	4,344	509,776	6,864	30,649			1,180,925
968	90,089	850	99,713	703	3,139		827	210,521
				2,164	9,663			29,578
		121	14,233	1,075	4,800			42,532
		12	1,424	112	500			6,131
		170	19,925	1,492	6,662			60,848
128	11,956	64	7,535	2,807	12,534			69,178
62	5,745	1	110	415	1,853			53,920
		82	9,679	597	2,666			33,873
				2,319	10,355			23,952
334	31,039			359	1,603		30,119	8,897
466	43,323	85	9,954	3,010	13,440		37,469	59,585
606	56,353	8	939	2,274	10,154		49,251	50,255
201	18,723			52	232		20,645	(587)
166	15,432			613	2,737		20,575	3,833
311	28,952			78	348		34,087	6,258
309	28,712	396	46,472	1,435	6,408		47,090	242,216
442	41,140	62	7,315	1,812	8,091		50,447	36,858
571	53,113	43	5,005	1,987	8,872		61,535	40,728
		84	9,844	75,876	338,804		97,490	739,462
140	12,979	21	2,409	496	2,215		511	31,025
	,	168	19,744	5,507	24,590			100,189
			59	1,483	6,622		15	16,821
				1,178	5,260			18,401
		9	1,100	337	1,505			7,718
				10-05	,			

			Warrant Pr	ocessing	Reporting	
			Base:	Allocation:	Base:	Allocation:
und	Dept		No. of Acctg. Transactions	Base x 0.6470	No. of Employees	Base x 109.9139
\AA	CCM	County Museum (all funds)	13,679	8,851	29	3,213
AAA	CCP	Regional Parks (all funds)	61,758	39,960	129	14,107
AAA	ccs	PH - California Children's Services	4,278	2,768	151	16,606
AAA	CTN	CTC - Court Judicial Benefits	60	39		
AAA	DAT	District Attorney (all funds)	69,310	44,847	470	51,706
AAA	DCS	Child Support Services	79,432	51,396	408	44,849
AAA	DPA	Human Services Admin Claim (all funds)	284,720	184,227	4,552	500,290
AAA	EDF	Economic Development Function (all funds)	16,760	10,845	30	3,310
AAA	EMC	PH - Indigent Ambulance	315	204		
AAA	FLP	CTC - Drug Court Programs	1,175	760		
AAA	GJY	Grand Jury	2,434	1,575		
AAA	HCC	Health Administration	1,670	1,081	2	220
AAA	IDC	Indigent Defense	4,259	2,756		
AAA	JPL	Capital Facilities Leases	121	78		
AAA	LIT	Litigation Proceeds and Uses	401	259		
AAA	LNJ	Law and Justice Group (all funds)	1,149	743	1	110
AAA	LUS	Land Use Services Department (all funds)	28,768	18,614	99	10,916
AAA	MLH	Behavioral Health (all funds)	176,522	114,218	783	86,054
AAA	OCH	HR - Ctr for Emp Hith & Wellness	8,409	5,441	11	1,226
AAA	PBD	Public Defender	26,300	17,017	220	24,177
AAA	PGD	Public Guardian - Conservator	10,074	6,518	18	1,978
AAA	PHL	Public Health	87,689	56,739	642	70,552
AAA	PRB	Probation - Admin, Corr & Det (all funds)	128,071	82,868	1,130	124,16
AAA	ROV	Registrar of Voters	46,212	29,901	37	4,113
AAA	SCL	County Schools	347	225		
AAA	SHR	Sheriff/Coroner/Public Administrator (all funds)	574,341	371,625	3,344	367,683
AAA	SVR	PW - Surveyor (all funds)	8,981	5,811	27	2,947
AAA	TRC	CTC - Trial Court Funding	1,687	1,092		
AAA	VAF	Veterans Affairs	3,433	2,221	18	1,978
other Ope	rating Units					
various)	(various)	Brd-Gov'd Special Districts (summary)	105,542	68,291	164	18,000
\AF	OOA	Aging and Adult Services (all funds)	15,353	9,934	76	8,353
CJV	CIP	Capital Improvement Funds (all funds)	18,934	12,251		
PD	106	SBC Fire Protection District (all funds)	175,427	113,509	869	95,472

			oll	Payı	ivision	Audit D	Projects	Special Pro	
			Allocation:	Base:	Allocation:	Base:	Allocation:	Base:	
Total	Credits	Direct Charges	Base x 4.4652	No. of Payroll Warrants	Base x 117.3606	Audit Division Actual Hours	Base x 93.0427	Management Services Actual Hours	
21,559	191		3,438	770	6,248	53			
69,790	22		14,860	3,328	884	8			
36,494			17,120	3,834					
39									
150,950	292		54,543	12,215	147	1			
179,178	7,172		46,849	10,492	43,255	369			
1,124,357	183,015	4,588	522,089	116,923	96,179	820			
18,310	12,961		3,505	785	13,612	116			
204									
769			9	2					
1,575									
1,537			237	53					
2,756									
51,467	78,239				129,628	1,105			
259									
554	826		116	26	411	4			
73,903			11,360	2,544	28,873	246	4,140	44	
295,865	17,487		90,881	20,353	22,199	189			
7,957			1,290	289					
69,127			25,403	5,689	2,530	22			
10,613			2,117	474					
222,898	14,433		73,953	16,562	26,294	224	9,793	105	
358,098	5,611		130,425	29,209	23,162	197	3,094	33	
50,807			5,841	1,308	8,580	73	2,373	26	
5,138		4,588					326	4	
1,207,237	8,695		365,649	81,888	108,462	924	2,512	27	
37,926			3,126	700	24,089	205	1,954	21	
1,092									
6,294			2,094	469					
•									
34,176	114,067		16,128	3,612	36,357	310	9,467	102	
37,847	5,492		8,738	1,957	16,313	139			
12,251									
382,170	61,948		75,239	16,850	157,757	1,343	2,140	23	

			Warrant Processing		Repor	ting
			Base:	Allocation:	Base:	Allocation:
Fund	Dept		No. of Acctg. Transactions	Base x 0.6470	No. of Employees	Base x 109.9139
RFZ	097	Flood Control District (all zones)	45,850	29,667	144	15,786
RHH	498	IHSS Public Authority	3,065	1,983	20	2,185
RRC	903	Children & Families First Commission	15,538	10,054	25	2,706
RSC	HPS	Preschool Services	119,753	77,486	628	69,030
SAA	TRA	Transportation (all funds)	89,038	57,612	314	34,526
SAC	JOB	Workforce Development (all funds)	66,514	43,038	107	11,736
SAP	CLB	County Library (all funds)	40,866	26,442	231	25,420
SCJ	CAO	Courthouse Temp Construction	588	380		
SCM	CAO	Criminal Justice Temp Const	632	409		
SFH	CAO	Disaster Recovery Fund	167	108		
SMI	ICM	Inland Cnties Emrgncy Mdcl Agnt (ICEMA)	7,275	4,707	21	2,313
STD	905	Authority for the Handicapped	1	1		
All Other						
(various)	(various)	All Other	310,107	200,654	62	6,836
various)	(various)	Self-Gov'd Special Districts (summary)	24,234	15,681		
MPA	500	Mojave Desert AQMD (all funds)	8,614	5,574		
NFY	870	S A N B A G (all funds)	3,038	1,966	48	5,280
NGJ	875	Inland Library System (all funds)	492	318	1	110
VHY	890	LAFCO	3,367	2,179	5	550
AIV	900	County Law Library	5,805	3,756		
PAB	RET	Board of Retirement - Admin (all funds)	7,286	4,714	51	5,576
SQE	SSV	SA San Sevaine RDA - Tax Inc 80% (all funds)	1,217	787		
		Totals	4,444,420	2,875,748	19,386	2,130,772

Special	Projects	Audit D	ivision	Pay	roll			
Base:	Allocation:	Base:	Allocation:	Base:	Allocation:			
Nanagement Services Actual Hours	93.0427	Audit Division Actual Hours	Base x 117.3606	No. of Payroll Warrants	Base x 4.4652	Direct Charges	Credits	Total
		162	18,974	3,750	16,745		41,770	39,401
		5	587	521	2,326		673	6,408
189	17,585			635	2,835		29,829	3,351
		161	18,933	15,400	68,765		21,256	212,958
18	1,721	496	58,187	8,052	35,954		574	187,426
		161	18,884	2,776	12,395		9,564	76,488
5	488	6	664	5,961	26,617		30	79,601
								380
								409
								108
		475	55,804	549	2,451		290	64,985
22	2,047							2,048
1,262	117,397	3	323	1,589	7,095		222,113	110,191
	•			2,847	12,713		39,260	(10,867)
					·		11,141	(5,567)
				1,248	5,573		27,000	(14,181)
				26	116			544
				130	580		3,026	283
							6,717	(2,961)
				1,317	5,881			16,171
				1	4		82	710
8,701	809,425	14,337	1,682,569	490,637	2,190,810	9,176	1,373,837	8,324,661

			Warrant Pi	rocessing	Rej	porting
			Base:	Allocation:	Base:	Allocation
und	Dept		No. of Acctg. Transactions	Base x 0.0721	No. of Employees	Base x 10.2244
Central S	Support Servic	e Units				
AAA	ANE	Architecture & Engineering				
λAA	ATX	Auditor-Controller/Treasurer/Tax Collector				
λAA	CAO/FAB	County Administrative Office				
λAA	CCL	County Counsel				
λAA	FMC	Facilities Management - Custodial				
λAA	FMG	Facilities Management - Grounds				
λAA	FMM	Facilities Management - Maintenance				
λAA	HRD/UNI	Human Resources				
λAA	PUR	Purchasing				
AAA	RPR/RNT	Real Estate Services/Rent				
NAA	SDD	IS - Systems Application Development				
Operatin	g Units					
nternal S	Service Funds					
AG	PUR	Printing Services	7,518	542	14	140
AJ	(various)	IS - Computer Operations	27,147	1,956	116	1,188
AM	(various)	IS - Telecommunication Services	34,866	2,512	87	884
AV	PUR	Surplus Property & Storage Operations	1,364	98	2	20
ΑY	PUR	Mail/Courier Services	5,474	394	25	251
ВА	VHS	Fleet Management - Motor Pool	16,559	1,193	3	31
BP	RMG	Risk Management (all funds)	311,701	22,460	55	561
СВ	VHS	Fleet Management - Garage	35,719	2,574	70	711
nterpris	se Funds					
EΑΑ	SWM	PW - Solid Waste Management (all funds)	41,525	2,992	76	782
AD	MCR	Arrowhead Regional Medical Center (all funds)	245,544	17,693	2,997	30,644
Seneral I	Fund Operatin	g Units				
λAA	APT	Airports (all funds)	18,306	1,319	19	194
λAA	ASR	Assessor/Recorder/County Clerk	50,487	3,638	211	2,157
λAA	AWM	Agriculture/Weights & Measures (all funds)	5,601	404	59	608
λAA	BDF	Board of Supervisors (all funds)	12,900	930	44	446
λAA	CBD	Clerk of the Board	5,727	413	13	131

Base: Management Services Actual Hours	Allocation: Base x	Base:	Allocation:	Base:	Allocation:			
Services					Allocation.			
	13.4084	Audit Division Actual Hours	Base x 21.5021	No. of Payroll Warrants	Base x 0.4115	Direct Charges	Total	Total Allocation
							0	10,462
							0	1,180,925
							0	210,521
							0	29,578
							0	42,532
							0	6,131
							0	60,848
							0	69,178
							0	53,920
							0	33,873
							0	23,952
334	4,473			359	148		5,303	14,200
466	6,243	85	1,824	3,010	1,239		12,450	72,034
606	8,121	8	172	2,274	936		12,625	62,879
201	2,698			52	21		2,838	2,251
166	2,224			613	252		3,122	6,955
311	4,172			78	32		5,428	11,686
309	4,138	396	8,514	1,435	591		36,264	278,480
442	5,929	62	1,340	1,812	746		11,300	48,158
571	7,654	43	917	1,987	818		13,163	53,891
	,	84	1,804	75,876	31,226		81,367	820,829
140	1,870	21	441	496	204		4,029	35,055
		168	3,617	5,507	2,266		11,679	111,867
			11	1,483	610		1,632	18,453
				1,178	485		1,860	20,262
		9	202	337	139		884	8,602

			Warrant Pr	ocessing	Re	porting
			Base:	Allocation:	Base:	Allocation
und	Dept		No. of Acctg. Transactions	Base x 0.0721	No. of Employees	Base x 10.2244
AA	CCM	County Museum (all funds)	13,679	986	29	299
AA	CCP	Regional Parks (all funds)	61,758	4,450	129	1,312
AA	ccs	PH - California Children's Services	4,278	308	151	1,545
AA	CTN	CTC - Court Judicial Benefits	60	4		
AA	DAT	District Attorney (all funds)	69,310	4,994	470	4,810
AA	DCS	Child Support Services	79,432	5,724	408	4,172
AA	DPA	Human Services Admin Claim (all funds)	284,720	20,516	4,552	46,538
AA	EDF	Economic Development Function (all funds)	16,760	1,208	30	308
AA	EMC	PH - Indigent Ambulance	315	23		
AA	FLP	CTC - Drug Court Programs	1,175	85		
AA	GJY	Grand Jury	2,434	175		
AA	HCC	Health Administration	1,670	120	2	20
AA	IDC	Indigent Defense	4,259	307		
AA	JPL	Capital Facilities Leases	121	9		
AA	LIT	Litigation Proceeds and Uses	401	29		
AA	LNJ	Law and Justice Group (all funds)	1,149	83	1	10
AA	LUS	Land Use Services Department (all funds)	28,768	2,073	99	1,015
AA	MLH	Behavioral Health (all funds)	176,522	12,720	783	8,005
AA	OCH	HR - Ctr for Emp Hith & Wellness	8,409	606	11	114
AA	PBD	Public Defender	26,300	1,895	220	2,249
AA	PGD	Public Guardian - Conservator	10,074	726	18	184
AA	PHL	Public Health	87,689	6,319	642	6,563
AA	PRB	Probation - Admin, Corr & Det (all funds)	128,071	9,228	1,130	11,550
AA	ROV	Registrar of Voters	46,212	3,330	37	383
AA	SCL	County Schools	347	25		
AA	SHR	Sheriff/Coroner/Public Administrator (all funds)	574,341	41,386	3,344	34,203
AA	SVR	PW - Surveyor (all funds)	8,981	647	27	274
AA	TRC	CTC - Trial Court Funding	1,687	122		
AA	VAF	Veterans Affairs	3,433	247	18	184
ther Ope	rating Units					
/arious)	(various)	Brd-Gov'd Special Districts (summary)	105,542	7,605	164	1,674
AF	OOA	Aging and Adult Services (all funds)	15,353	1,106	76	777
JV	CIP	Capital Improvement Funds (all funds)	18,934	1,364		
PD	106	SBC Fire Protection District (all funds)	175,427	12,641	869	8,881

			oll	Payı	Division	Audit E	Projects	Special
			Allocation:	Base:	Allocation:	Base:	Allocation:	Base:
Total Allocation	Total	Direct Charges	Base x 0.4115	No. of Payroll Warrants	Base x 21.5021	Audit Division Actual Hours	Base x 13.4084	Management Services Actual Hours
24,305	2,746		317	770	1,145	53		
77,084	7,294		1,370	3,328	162	8		
39,924	3,431		1,578	3,834				
43	4							
165,808	14,858		5,027	12,215	27	1		
201,316	22,138		4,318	10,492	7,925	369		
1,257,558	133,200	406	48,119	116,923	17,621	820		
22,643	4,332		323	785	2,494	116		
227	23							
855	85		1	2				
1,750	175							
1,700	163		22	53				
3,063	307							
75,225	23,758				23,750	1,105		
288	29							
733	179		11	26	75	4		
83,925	10,022		1,047	2,544	5,290	246	597	44
329,033	33,168		8,376	20,353	4,067	189		
8,796	839		119	289				
76,075	6,949		2,341	5,689	464	22		
11,718	1,105		195	474				
248,824	25,926		6,816	16,562	4,817	224	1,411	105
395,587	37,488		12,021	29,209	4,244	197	446	33
56,972	6,165		538	1,308	1,572	73	342	26
5,616	478	406					47	4
1,336,760	129,523		33,700	81,888	19,872	924	362	27
43,830	5,904		288	700	4,413	205	282	21
1,213	122							
6,918	624		193	469				
52,967	18,791		1,486	3,612	6,661	310	1,364	102
43,524	5,677		805	1,957	2,989	139	,	
13,616	1,364			.,	-,3	. 30		
439,838	57,668		6,935	16,850	28,903	1,343	308	23

			Warrant Pr	ocessing	Re	porting
			Base:	Allocation:	Base:	Allocation
Fund	Dept		No. of Acctg. Transactions	Base x 0.0721	No. of Employees	Base x 10.2244
RFZ	097	Flood Control District (all zones)	45,850	3,304	144	1,468
RHH	498	IHSS Public Authority	3,065	221	20	203
RRC	903	Children & Families First Commission	15,538	1,120	25	252
RSC	HPS	Preschool Services	119,753	8,629	628	6,421
SAA	TRA	Transportation (all funds)	89,038	6,416	314	3,212
SAC	JOB	Workforce Development (all funds)	66,514	4,793	107	1,092
SAP	CLB	County Library (all funds)	40,866	2,945	231	2,365
SCJ	CAO	Courthouse Temp Construction	588	42		
SCM	CAO	Criminal Justice Temp Const	632	46		
SFH	CAO	Disaster Recovery Fund	167	12		
SMI	ICM	Inland Cnties Emrgncy Mdcl Agnt (ICEMA)	7,275	524	21	215
STD	905	Authority for the Handicapped	1			
All Other						
(various)	(various)	All Other	310,107	22,346	62	636
(various)	(various)	Self-Gov'd Special Districts (summary)	24,234	1,746		
MPA	500	Mojave Desert AQMD (all funds)	8,614	621		
NFY	870	S A N B A G (all funds)	3,038	219	48	491
NGJ	875	Inland Library System (all funds)	492	35	1	10
NHY	890	LAFCO	3,367	243	5	51
NIA	900	County Law Library	5,805	418		
PAB	RET	Board of Retirement - Admin (all funds)	7,286	525	51	519
SQE	SSV	SA San Sevaine RDA - Tax Inc 80% (all funds)	1,217	88		
		Totals	3,531,496	254,471	18,658	190,753

			oll	Payr	ivision	Audit D	Projects	Special I
			Allocation:	Base:	Allocation:	Base:	Allocation:	Base:
Total Allocation	Total	Direct Charges	Base x 0.4115	No. of Payroll Warrants	Base x 21.5021	Audit Division Actual Hours	Base x 13.4084	Management Services Actual Hours
49,193	9,792		1,543	3,750	3,476	162		
7,155	746		214	521	108	5		
7,518	4,167		261	635			2,534	189
237,815	24,857		6,338	15,400	3,469	161		
211,276	23,850		3,314	8,052	10,661	496	248	18
86,975	10,487		1,142	2,776	3,460	161		
87,556	7,954		2,453	5,961	122	6	70	5
423	42							
454	46							
120	12							
76,174	11,189		226	549	10,224	475		
2,343	295						295	22
150,803	40,613		654	1,589	59	3	16,918	1,262
(7,949)	2,918		1,172	2,847				
(4,947)	621							
(12,958)	1,224		514	1,248				
601	56		11	26				
630	347		54	130				
(2,543)	418							
17,757	1,586		542	1,317				
798	88			1				
9,224,450	899,789	812	194,096	471,631	186,910	8,693	72,747	5,427



COUNTY ADMINISTRATIVE OFFICE

AAA CAO/FAB

STATEMENT OF FUNCTION

The County Administrative Office is responsible for the administration of all County operations including budget coordination, long-range financial planning and forecasting, along with governmental and legislative activities.

DESCRIPTION OF COSTS

The costs allocated include:

- (1) Current Expenditures:
 Salaries and employee benefits, services and supplies (net of abatements and encumbered amounts), interest on leased/purchased equipment, interfund charges, and payments on prior-vear encumbrances:
- (2) Computer Software Depreciation Expense:
 Straight-line method over 36 months of the acquisition cost of computer software;
 Equipment Use Allowance:
 6.67% of the acquisition cost of capitalized equipment;
- (3) Space Use Allowance: 2% of building acquisition costs; and
- (4) Unbilled Utilities Costs.

Miscellaneous revenue, if any, is deducted from the above costs to determine the Net Allocable amount.

The allowable costs of the County Administrative Office are those incurred for budgeting and financial planning services provided to all County funds and departments. The costs of County Administration, Board Administration, and Legislative Affairs are considered to be costs of general government and, therefore, are not allocable.

County Administrative Office

1st Allocation

Details	Source Section	Amoun
COSTS		
Current Expenditures	4	5,473,531
Computer Software Depreciation & Equipment Use	5	4,876
Space Use	7	114,931
Utilities	8	95,724
TOTAL ALLOCABLE		5,689,063
NET ALLOCABLE		5,689,063

Allocation to Function

Function	Actual Expenditures	Dist. of 1st Alloc. to Function 1.0394	Less: Unallocated Costs	Less: Program Reimbursement
Bdgt. Policy & Prog Analysis, & Admin. Supp. Svcs	3,791,761	3,941,069	0	0
County Administration	923,797	960,173	960,173	0
Legislative Affairs	757,974	787,821	787,821	0
TOTALS	5,473,531	5,689,063	1,747,994	0

County Administrative Office

2nd Allocation

Fund	Dept	Description	Amount
AAA	ANE	Architecture & Engineering	0
AAA	ATX	Auditor-Controller/Treasurer/Tax Collector	210,521
AAA	CAO/FAB	County Administrative Office	5,495
AAA	CCL	County Counsel	189,987
AAA	FMC	Facilities Management - Custodial	(4,024)
AAA	FMG	Facilities Management - Grounds	(2,969)
AAA	FMM	Facilities Management - Maintenance	(4,239)
AAA	HRD/UNI	Human Resources	11,492
AAA	PUR	Purchasing	8,220
AAA	RPR/RNT	Real Estate Services/Rent	35,113
AAA	SDD	IS - Systems Application Development	410,864
TOTAL	ALLOCABLE		860,459

Allocation to Function

	Dist. of 2nd Alloc.		
Allowed 1st	to Function	Allowed 2nd	
Allocation	0.1572	Allocation	Base Used In Allocating to Benefiting Budget Units
3,941,069	596,078	596,078	No. of County Emps.
0	145,224	0	Not Allocated
0	119,156	0	Not Allocated
3,941,069	860,459	596,078	

County Administrative Office AAA-CAO/FAB (1st Allocation)

			Bdgt. & Ad	lmin. Supp. Svcs		
			Base:	Allocation:		
Fund	Dept		No. of County Emps.	Base x 205.2503	Credits	Total
Central S	Support Servic	e Units				
AAA	ANE	Architecture & Engineering	17	3,584		3,584
AAA	ATX	Auditor-Controller/Treasurer/Tax Collector	264	54,242		54,242
AAA	CAO/FAB	County Administrative Office	27	5,495		5,495
AAA	CCL	County Counsel	83	17,083		17,083
AAA	FMC	Facilities Management - Custodial	42	8,664		8,664
AAA	FMG	Facilities Management - Grounds	4	881		881
AAA	FMM	Facilities Management - Maintenance	58	11,946		11,946
AAA	HRD/UNI	Human Resources	105	21,520		21,520
AAA	PUR	Purchasing	16	3,253		3,253
AAA	RPR/RNT	Real Estate Services/Rent	23	4,713		4,713
AAA	SDD	IS - Systems Application Development	89	18,306		18,306
Operatin	_					
Internal	Service Funds					
IAG	PUR	Printing Services	14	2,818		2,818
IAJ	(various)	IS - Computer Operations	116	23,848		23,848
IAM	(various)	IS - Telecommunication Services	87	17,740		17,740
IAV	PUR	Surplus Property & Storage Operations	2	411		411
IAY	PUR	Mail/Courier Services	25	5,037		5,037
IBA	VHS	Fleet Management - Motor Pool	3	616		616
IBP	RMG	Risk Management (all funds)	55	11,258		11,258
ICB	VHS	Fleet Management - Garage	70	14,281		14,281
Enterpris	se Funds					
EAA	SWM	PW - Solid Waste Management (all funds)	76	15,693		15,693
EAD	MCR	Arrowhead Regional Medical Center (all funds)	2,997	615,160		615,160
General	Fund Operatin	g Units				
AAA	APT	Airports (all funds)	19	3,900		3,900
AAA	ASR	Assessor/Recorder/County Clerk	211	43,300		43,300
AAA	AWM	Agriculture/Weights & Measures (all funds)	59	12,196		12,196
AAA	BDF	Board of Supervisors (all funds)	44	8,953		8,953
AAA	CBD	Clerk of the Board	13	2,629		2,629

County Administrative Office AAA-CAO/FAB (1st Allocation)

		Bdgt. & Admin. Supp. Svcs						
			Base:	Allocation:				
			No. of	Base x				
Fund	Dept		County Emps.	205.2503	Credits	Total		
AAA	CCM	County Museum (all funds)	29	5,999		5,999		
AAA	CCP	Regional Parks (all funds)	129	26,344		26,344		
AAA	CCS	PH - California Children's Services	151	31,009		31,009		
AAA	CTN	CTC - Court Judicial Benefits				0		
AAA	DAT	District Attorney (all funds)	470	96,554		96,554		
AAA	DCS	Child Support Services	408	83,750		83,750		
AAA	DPA	Human Services Admin Claim (all funds)	4,552	934,228		934,228		
AAA	EDF	Economic Development Function (all funds)	30	6,180		6,180		
AAA	EMC	PH - Indigent Ambulance				0		
AAA	FLP	CTC - Drug Court Programs				0		
AAA	GJY	Grand Jury				0		
AAA	HCC	Health Administration	2	411		411		
AAA	IDC	Indigent Defense				0		
AAA	JPL	Capital Facilities Leases				0		
AAA	LIT	Litigation Proceeds and Uses				0		
AAA	LNJ	Law and Justice Group (all funds)	1	205		205		
AAA	LUS	Land Use Services Department (all funds)	99	20,383		20,383		
AAA	MLH	Behavioral Health (all funds)	783	160,695		160,695		
AAA	OCH	HR - Ctr for Emp Hlth & Wellness	11	2,289		2,289		
AAA	PBD	Public Defender	220	45,147		45,147		
AAA	PGD	Public Guardian - Conservator	18	3,695		3,695		
AAA	PHL	Public Health	642	131,746		131,746		
AAA	PRB	Probation - Admin, Corr & Det (all funds)	1,130	231,855		231,855		
AAA	ROV	Registrar of Voters	37	7,680		7,680		
AAA	SCL	County Schools				0		
AAA	SHR	Sheriff/Coroner/Public Administrator (all funds)	3,344	686,601		686,601		
AAA	SVR	PW - Surveyor (all funds)	27	5,503		5,503		
AAA	TRC	CTC - Trial Court Funding				0		
AAA	VAF	Veterans Affairs	18	3,695		3,695		
Other Ope	rating Units							
various)	(various)	Brd-Gov'd Special Districts (summary)	164	33,612		33,612		
\AF	OOA	Aging and Adult Services (all funds)	76	15,599		15,599		
CJV	CIP	Capital Improvement Funds (all funds)				0		
-PD	106	SBC Fire Protection District (all funds)	869	178,282		178,282		
RFZ	097	Flood Control District (all zones)	144	29,478		29,478		

County Administrative Office AAA-CAO/FAB (1st Allocation)

			Bdgt. & Ad	dmin. Supp. Svcs		
			Base:	Allocation:		
Fund	Dept		No. of County Emps.	Base x 205.2503	Credits	Total
RHH	498	IHSS Public Authority	20	4,080		4,080
RRC	903	Children & Families First Commission				(
RSC	HPS	Preschool Services	628	128,905		128,905
SAA	TRA	Transportation (all funds)	314	64,473		64,473
SAC	JOB	Workforce Development (all funds)	107	21,915		21,915
SAP	CLB	County Library (all funds)	231	47,468		47,468
SCJ	CAO	Courthouse Temp Construction				(
SCM	CAO	Criminal Justice Temp Const				(
SFH	CAO	Disaster Recovery Fund				(
SMI	ICM	Inland Cnties Emrgncy Mdcl Agnt (ICEMA)	21	4,318		4,318
STD	905	Authority for the Handicapped				(
All Other						
various)	(various)	All Other	2	419		419
various)	(various)	Self-Gov'd Special Districts (summary)				(
MPA	500	Mojave Desert AQMD (all funds)				(
NFY	870	S A N B A G (all funds)				(
NGJ	875	Inland Library System (all funds)				(
NHY	890	LAFCO	5	1,026		1,026
AIA	900	County Law Library				(
PAB	RET	Board of Retirement - Admin (all funds)				(
SQE	SSV	SA San Sevaine RDA - Tax Inc 80% (all funds)				(
		Totals	19.201	3,941,069		3,941,069

County Administrative Office AAA-CAO/FAB (2nd Allocation)

			Bdgt. & Ad	min. Supp. Svcs	S	
			Base:	Allocation:		
Fund	Dept		No. of County Emps.	Base x 32.2693	Total	Total Allocation
Central S	Support Servic	e Units				
AAA	ANE	Architecture & Engineering			0	3,584
AAA	ATX	Auditor-Controller/Treasurer/Tax Collector			0	54,242
AAA	CAO/FAB	County Administrative Office			0	5,495
AAA	CCL	County Counsel			0	17,083
AAA	FMC	Facilities Management - Custodial			0	8,664
AAA	FMG	Facilities Management - Grounds			0	881
AAA	FMM	Facilities Management - Maintenance			0	11,946
AAA	HRD/UNI	Human Resources			0	21,520
AAA	PUR	Purchasing			0	3,253
AAA	RPR/RNT	Real Estate Services/Rent			0	4,713
AAA	SDD	IS - Systems Application Development			0	18,306
Operating	g Units Service Funds					
			4.4	440	440	2.204
IAG	PUR	Printing Services	14	443	443	3,261
IAJ	(various)	IS - Computer Operations	116	3,749	3,749	27,597
IAM	(various)	IS - Telecommunication Services	87	2,789	2,789	20,529
IAV	PUR	Surplus Property & Storage Operations	2	65	65	475
IAY	PUR	Mail/Courier Services	25	792 97	792 97	5,829 713
IBA IBP	VHS RMG	Fleet Management - Motor Pool	3			
		Risk Management (all funds)	55 70	1,770	1,770	13,028
ICB	VHS	Fleet Management - Garage	70	2,245	2,245	16,527
Enterpris	se Funds					
EAA	SWM	PW - Solid Waste Management (all funds)	76	2,467	2,467	18,161
EAD	MCR	Arrowhead Regional Medical Center (all funds)	2,997	96,715	96,715	711,875
General I	Fund Operatin	g Units				
AAA	APT	Airports (all funds)	19	613	613	4,513
AAA	ASR	Assessor/Recorder/County Clerk	211	6,808	6,808	50,107
AAA	AWM	Agriculture/Weights & Measures (all funds)	59	1,917	1,917	14,113
AAA	BDF	Board of Supervisors (all funds)	44	1,408	1,408	10,361
AAA	CBD	Clerk of the Board	13	413	413	3,043

County Administrative Office AAA-CAO/FAB (2nd Allocation)

			Bdgt. & A	dmin. Supp. Svo	:s	
			Base:	Allocation:		
Fund	Dept		No. of County Emps.	Base x 32.2693	Total	Total Allocation
AAA	CCM	County Museum (all funds)	29	943	943	6,943
AAA	CCP	Regional Parks (all funds)	129	4,142	4,142	30,486
AAA	CCS	PH - California Children's Services	151	4,875	4,875	35,884
AAA	CTN	CTC - Court Judicial Benefits			0	0
AAA	DAT	District Attorney (all funds)	470	15,180	15,180	111,734
AAA	DCS	Child Support Services	408	13,167	13,167	96,918
AAA	DPA	Human Services Admin Claim (all funds)	4,552	146,879	146,879	1,081,106
AAA	EDF	Economic Development Function (all funds)	30	972	972	7,152
AAA	EMC	PH - Indigent Ambulance			0	0
AAA	FLP	CTC - Drug Court Programs			0	0
AAA	GJY	Grand Jury			0	0
AAA	HCC	Health Administration	2	65	65	475
AAA	IDC	Indigent Defense			0	0
AAA	JPL	Capital Facilities Leases			0	0
AAA	LIT	Litigation Proceeds and Uses			0	0
AAA	LNJ	Law and Justice Group (all funds)	1	32	32	238
AAA	LUS	Land Use Services Department (all funds)	99	3,205	3,205	23,588
AAA	MLH	Behavioral Health (all funds)	783	25,264	25,264	185,959
AAA	OCH	HR - Ctr for Emp Hlth & Wellness	11	360	360	2,648
AAA	PBD	Public Defender	220	7,098	7,098	52,245
AAA	PGD	Public Guardian - Conservator	18	581	581	4,275
AAA	PHL	Public Health	642	20,713	20,713	152,459
AAA	PRB	Probation - Admin, Corr & Det (all funds)	1,130	36,452	36,452	268,307
AAA	ROV	Registrar of Voters	37	1,208	1,208	8,888
AAA	SCL	County Schools			0	0
AAA	SHR	Sheriff/Coroner/Public Administrator (all funds)	3,344	107,947	107,947	794,548
AAA	SVR	PW - Surveyor (all funds)	27	865	865	6,368
AAA	TRC	CTC - Trial Court Funding			0	0
AAA	VAF	Veterans Affairs	18	581	581	4,275
Other Ope	erating Units					
(various)	(various)	Brd-Gov'd Special Districts (summary)	164	5,284	5,284	38,896
AAF	OOA	Aging and Adult Services (all funds)	76	2,452	2,452	18,051
CJV	CIP	Capital Improvement Funds (all funds)			0	0
FPD	106	SBC Fire Protection District (all funds)	869	28,029	28,029	206,312
RFZ	097	Flood Control District (all zones)	144	4,635	4,635	34,113

County Administrative Office AAA-CAO/FAB (2nd Allocation)

			Bdgt. & Ad	lmin. Supp. Svcs	•	
			Base:	Allocation:		
Fund	Dept		No. of County Emps.	Base x 32.2693	Total	Total Allocation
RHH	498	IHSS Public Authority	20	642	642	4,722
RRC	903	Children & Families First Commission			0	0
RSC	HPS	Preschool Services	628	20,266	20,266	149,172
SAA	TRA	Transportation (all funds)	314	10,136	10,136	74,610
SAC	JOB	Workforce Development (all funds)	107	3,445	3,445	25,360
SAP	CLB	County Library (all funds)	231	7,463	7,463	54,931
SCJ	CAO	Courthouse Temp Construction			0	0
SCM	CAO	Criminal Justice Temp Const			0	0
SFH	CAO	Disaster Recovery Fund			0	0
SMI	ICM	Inland Cnties Emrgncy Mdcl Agnt (ICEMA)	21	679	679	4,997
STD	905	Authority for the Handicapped			0	0
All Other						
(various)	(various)	All Other	2	66	66	485
(various)	(various)	Self-Gov'd Special Districts (summary)			0	0
MPA	500	Mojave Desert AQMD (all funds)			0	0
NFY	870	S A N B A G (all funds)			0	0
NGJ	875	Inland Library System (all funds)			0	0
NHY	890	LAFCO	5	161	161	1,188
NIA	900	County Law Library			0	0
PAB	RET	Board of Retirement - Admin (all funds)			0	0
SQE	SSV	SA San Sevaine RDA - Tax Inc 80% (all funds)			0	0
		Totals	18,473	596,078	596,078	4,537,147



COUNTY COUNSEL

AAA CCL

STATEMENT OF FUNCTION

County Counsel provides civil legal services to County departments, boards, commissions, Board-governed special districts, and County schools. County Counsel also provides legal advice to the Grand Jury.

DESCRIPTION OF COSTS

The costs allocated include:

- (1) Current Expenditures:
 - Salaries and employee benefits, services and supplies (net of abatements and encumbered amounts), interest on leased/purchased equipment, interfund charges, and payments on prior-year encumbrances;
- (2) Computer Software Depreciation Expense:
 - Straight-line method over 36 months of the acquisition cost of computer software;
 - Equipment Use Allowance:
 - 6.67% of the acquisition cost of capitalized equipment;
- (3) Space Use Allowance:
 - 2% of building acquisition costs; and
- (4) Unbilled Utilities Costs.

Miscellaneous revenue, if any, is deducted from the above costs to determine the Net Allocable amount.

All costs related to the legislative function, which are considered to be general government, have been identified and excluded from all allocations. The allowable costs are allocated to all benefiting entities based on actual hours recorded.

Revenues and program reimbursements for services provided by County Counsel are credited against each applicable entity's share of allowable costs.

County Counsel

1st Allocation

Details	Source Section	Amount
COSTS		
Current Expenditures	4	13,147,080
Computer Software Depreciation & Equipment Use	5	2,683
Space Use	7	122,582
Utilities	8	102,097
TOTAL ALLOCABLE		13,374,442
REVENUE		
Miscellaneous Revenue		1,652
		1,652
NET ALLOCABLE		13,372,790

Allocation to Function

Function	Actual Expenditures	Dist. of 1st Alloc. to Function 1.0172	Less: Unallocated Costs	Less: Program Reimbursement
General Government	294,517	299,573	299,573	0
Legal Services	12,852,563	13,073,217	0	1,002,275
TOTALS	13,147,080	13,372,790	299,573	1,002,275

County Counsel

2nd Allocation

Fund	Dept	Description	Amount
AAA	ANE	Architecture & Engineering	0
AAA	ATX	Auditor-Controller/Treasurer/Tax Collector	29,578
AAA	CAO/FAB	County Administrative Office	17,083
AAA	CCL	County Counsel	1,017,826
AAA	FMC	Facilities Management - Custodial	(3,807)
AAA	FMG	Facilities Management - Grounds	(3,367)
AAA	FMM	Facilities Management - Maintenance	(8,919)
AAA	HRD/UNI	Human Resources	35,625
AAA	PUR	Purchasing	4,812
AAA	RPR/RNT	Real Estate Services/Rent	200
AAA	SDD	IS - Systems Application Development	6,864
TOTAL	ALLOCABLE		1,095,896

Allocation to Function

	Dist. of 2nd Alloc.		
Allowed 1st	to Function	Allowed 2nd	
Allocation	0.0834	Allocation	Base Used In Allocating to Benefiting Budget Units
0	24,550	0	Not Allocated
12,070,943	1,071,346	1,071,346	Actual Hours
12,070,943	1,095,896	1,071,346	

County Counsel AAA-CCL (1st Allocation)

			Legal	Services		
			Base:	Allocation:		
Fund	Fund Dept		Actual Hours	Base x 166.9827	Credits	Total
Central S	Support Servic	e Units				
AAA	ANE	Architecture & Engineering	732	122,315	(3,750)	126,065
AAA	ATX	Auditor-Controller/Treasurer/Tax Collector	2,130	355,590	175,093	180,497
AAA	CAO/FAB	County Administrative Office	1,151	192,155	2,168	189,987
AAA	CCL	County Counsel	6,095	1,017,826		1,017,826
AAA	FMC	Facilities Management - Custodial	49	8,232		8,232
AAA	FMG	Facilities Management - Grounds	5	823		823
AAA	FMM	Facilities Management - Maintenance	69	11,525	59	11,466
AAA	HRD/UNI	Human Resources	2,192	366,101	58,038	308,063
AAA	PUR	Purchasing	233	38,974		38,974
AAA	RPR/RNT	Real Estate Services/Rent	497	83,032	44,560	38,472
AAA	SDD	IS - Systems Application Development	655	109,407		109,407
Operatin	ig Units Service Funds					
						0
IAG	PUR	Printing Services				0
IAJ	(various)	IS - Computer Operations		407	050	0
IAM	(various)	IS - Telecommunication Services	1	167	350	(183)
IAV	PUR	Surplus Property & Storage Operations				0
IAY	PUR	Mail/Courier Services	50	0.000	0.070	0
IBA	VHS	Fleet Management - Motor Pool	56	9,309	2,870	6,439
IBP	RMG	Risk Management (all funds)	12,878	2,150,319	2,628,161	(477,842)
ICB	VHS	Fleet Management - Garage			7,942	(7,942)
Enterpris	se Funds					
EAA	SWM	PW - Solid Waste Management (all funds)	2,774	463,126	541,664	(78,538)
EAD	MCR	Arrowhead Regional Medical Center (all funds)	976	162,917	192,125	(29,208)
General	Fund Operatin	g Units				
AAA	APT	Airports (all funds)	483	80,619	96,381	(15,762)
AAA	ASR	Assessor/Recorder/County Clerk	570	95,122	5,738	89,384
AAA	AWM	Agriculture/Weights & Measures (all funds)	261	43,524		43,524
AAA	BDF	Board of Supervisors (all funds)	1,280	213,696		213,696
AAA	CBD	Clerk of the Board	322	53,718	5,277	48,441

County Counsel AAA-CCL (1st Allocation)

			Legal Services			
			Base:	Allocation:		
			Actual	Base x		
Fund	Dept		Hours	166.9827	Credits	Total
AAA	CCM	County Museum (all funds)	81	13,567		13,567
AAA	CCP	Regional Parks (all funds)	654	109,290	1,164	108,126
AAA	CCS	PH - California Children's Services			(2,989)	2,989
AAA	CTN	CTC - Court Judicial Benefits				0
AAA	DAT	District Attorney (all funds)	151	25,231		25,231
AAA	DCS	Child Support Services	102	17,099	19,796	(2,697)
AAA	DPA	Human Services Admin Claim (all funds)	19,512	3,258,116	3,858,351	(600,235)
AAA	EDF	Economic Development Function (all funds)	243	40,685	45,590	(4,905)
AAA	EMC	PH - Indigent Ambulance				0
AAA	FLP	CTC - Drug Court Programs				0
AAA	GJY	Grand Jury	17	2,839		2,839
AAA	HCC	Health Administration			(5,985)	5,985
AAA	IDC	Indigent Defense				0
AAA	JPL	Capital Facilities Leases				0
AAA	LIT	Litigation Proceeds and Uses				0
AAA	LNJ	Law and Justice Group (all funds)	35	5,886		5,886
AAA	LUS	Land Use Services Department (all funds)	4,349	726,258	292,956	433,302
AAA	MLH	Behavioral Health (all funds)	919	153,457	178,642	(25,185)
AAA	OCH	HR - Ctr for Emp Hith & Wellness				0
AAA	PBD	Public Defender	46	7,723		7,723
AAA	PGD	Public Guardian - Conservator				0
AAA	PHL	Public Health	716	119,518	84,725	34,793
AAA	PRB	Probation - Admin, Corr & Det (all funds)	390	65,065		65,065
AAA	ROV	Registrar of Voters	154	25,632		25,632
AAA	SCL	County Schools	363	60,656		60,656
AAA	SHR	Sheriff/Coroner/Public Administrator (all funds)	3,764	628,590	562,994	65,596
AAA	SVR	PW - Surveyor (all funds)	26	4,383	5,076	(693)
AAA	TRC	CTC - Trial Court Funding				0
AAA	VAF	Veterans Affairs	31	5,135		5,135
Other Ope	erating Units					
various)	(various)	Brd-Gov'd Special Districts (summary)	632	105,425	120,005	(14,580)
AAF	OOA	Aging and Adult Services (all funds)			12,491	(12,491)
CJV	CIP	Capital Improvement Funds (all funds)			69,581	(69,581)
-PD	106	SBC Fire Protection District (all funds)	384	64,146	74,415	(10,269)
RFZ	097	Flood Control District (all zones)	2,372	396,024	463,759	(67,735)

County Counsel AAA-CCL (1st Allocation)

			Legal	Services		
			Base:	Allocation:		
Fund	Dept		Actual Hours	Base x 166.9827	Credits	Total
RHH	498	IHSS Public Authority	10	1,753	2,032	(279)
RRC	903	Children & Families First Commission	154	25,715	29,694	(3,979)
RSC	HPS	Preschool Services	76	12,691	14,727	(2,036)
SAA	TRA	Transportation (all funds)	2,229	372,163	532,924	(160,761)
SAC	JOB	Workforce Development (all funds)	198	33,104	41,848	(8,744)
SAP	CLB	County Library (all funds)	72	12,023	13,938	(1,915)
SCJ	CAO	Courthouse Temp Construction				0
SCM	CAO	Criminal Justice Temp Const				0
SFH	CAO	Disaster Recovery Fund				0
SMI	ICM	Inland Cnties Emrgncy Mdcl Agnt (ICEMA)	87	14,569	22,568	(7,999)
STD	905	Authority for the Handicapped				0
All Other						
(various)	(various)	All Other	983	163,868	203,830	(39,962)
(various)	(various)	Self-Gov'd Special Districts (summary)	37	6,262	4,841	1,421
MPA	500	Mojave Desert AQMD (all funds)				0
NFY	870	S A N B A G (all funds)	1	167	18,145	(17,978)
NGJ	875	Inland Library System (all funds)				0
VHY	890	LAFCO				0
NIA	900	County Law Library				0
PAB	RET	Board of Retirement - Admin (all funds)				0
SQE	SSV	SA San Sevaine RDA - Tax Inc 80% (all funds)	92	15,404	18,088	(2,684)
		Totals	72,289	12,070,943	10,439,882	1,631,061

County Counsel AAA-CCL (2nd Allocation)

			Legal	Services		
			Base:	Allocation:		
			Actual	Base x		Total
Fund	Dept		Hours	18.3202	Total	Allocation
Central S	upport Servic	e Units				
AAA	ANE	Architecture & Engineering			0	126,065
AAA	ATX	Auditor-Controller/Treasurer/Tax Collector			0	180,497
AAA	CAO/FAB	County Administrative Office			0	189,987
AAA	CCL	County Counsel			0	1,017,826
AAA	FMC	Facilities Management - Custodial			0	8,232
AAA	FMG	Facilities Management - Grounds			0	823
AAA	FMM	Facilities Management - Maintenance			0	11,466
AAA	HRD/UNI	Human Resources			0	308,063
AAA	PUR	Purchasing			0	38,974
AAA	RPR/RNT	Real Estate Services/Rent			0	38,472
AAA	SDD	IS - Systems Application Development			0	109,407
Operating	g Units					
Internal S	Service Funds					
IAG	PUR	Printing Services			0	0
IAJ	(various)	IS - Computer Operations			0	0
IAM	(various)	IS - Telecommunication Services	1	18	18	(165)
IAV	PUR	Surplus Property & Storage Operations			0	0
IAY	PUR	Mail/Courier Services			0	0
IBA	VHS	Fleet Management - Motor Pool	56	1,021	1,021	7,461
IBP	RMG	Risk Management (all funds)	12,878	235,919	235,919	(241,923)
ICB	VHS	Fleet Management - Garage			0	(7,942)
Enterpris	e Funds					
EAA	SWM	PW - Solid Waste Management (all funds)	2,774	50,811	50,811	(27,726)
EAD	MCR	Arrowhead Regional Medical Center (all funds)	976	17,874	17,874	(11,334)
General F	und Operatin	g Units				
AAA	APT	Airports (all funds)	483	8,845	8,845	(6,917)
AAA	ASR	Assessor/Recorder/County Clerk	570	10,436	10,436	99,820
AAA	AWM	Agriculture/Weights & Measures (all funds)	261	4,775	4,775	48,299
AAA	BDF	Board of Supervisors (all funds)	1,280	23,445	23,445	237,141
AAA	CBD	Clerk of the Board	322	5,894	5,894	54,335

County Counsel AAA-CCL (2nd Allocation)

			Legal	Services		
			Base:	Allocation:		
			Actual	Base x		Total
Fund	Dept		Hours	18.3202	Total	Allocation
AAA	CCM	County Museum (all funds)	81	1,489	1,489	15,056
AAA	CCP	Regional Parks (all funds)	654	11,991	11,991	120,117
AAA	CCS	PH - California Children's Services			0	2,989
AAA	CTN	CTC - Court Judicial Benefits			0	0
AAA	DAT	District Attorney (all funds)	151	2,768	2,768	27,999
AAA	DCS	Child Support Services	102	1,876	1,876	(821)
AAA	DPA	Human Services Admin Claim (all funds)	19,512	357,458	357,458	(242,777)
AAA	EDF	Economic Development Function (all funds)	243	4,464	4,464	(441)
AAA	EMC	PH - Indigent Ambulance			0	0
AAA	FLP	CTC - Drug Court Programs			0	0
AAA	GJY	Grand Jury	17	311	311	3,150
AAA	HCC	Health Administration			0	5,985
AAA	IDC	Indigent Defense			0	0
AAA	JPL	Capital Facilities Leases			0	0
AAA	LIT	Litigation Proceeds and Uses			0	0
AAA	LNJ	Law and Justice Group (all funds)	35	646	646	6,532
AAA	LUS	Land Use Services Department (all funds)	4,349	79,680	79,680	512,982
AAA	MLH	Behavioral Health (all funds)	919	16,836	16,836	(8,349)
AAA	OCH	HR - Ctr for Emp Hith & Wellness			0	0
AAA	PBD	Public Defender	46	847	847	8,570
AAA	PGD	Public Guardian - Conservator			0	0
AAA	PHL	Public Health	716	13,113	13,113	47,906
AAA	PRB	Probation - Admin, Corr & Det (all funds)	390	7,138	7,138	72,203
AAA	ROV	Registrar of Voters	154	2,812	2,812	28,444
AAA	SCL	County Schools	363	6,655	6,655	67,311
AAA	SHR	Sheriff/Coroner/Public Administrator (all funds)	3,764	68,965	68,965	134,560
AAA	SVR	PW - Surveyor (all funds)	26	481	481	(212)
AAA	TRC	CTC - Trial Court Funding			0	0
AAA	VAF	Veterans Affairs	31	563	563	5,698
Other Ope	erating Units					
(various)	(various)	Brd-Gov'd Special Districts (summary)	632	11,566	11,566	(3,014)
AAF	OOA	Aging and Adult Services (all funds)			0	(12,491)
CJV	CIP	Capital Improvement Funds (all funds)			0	(69,581)
FPD	106	SBC Fire Protection District (all funds)	384	7,038	7,038	(3,231)
RFZ	097	Flood Control District (all zones)	2,372	43,449	43,449	(24,285)

County Counsel AAA-CCL (2nd Allocation)

			Legal	Services		
			Base:	Allocation:		
Fund	Dept		Actual Hours	Base x 18.3202	Total	Total Allocation
RHH	498	IHSS Public Authority	10	192	192	(86)
RRC	903	Children & Families First Commission	154	2,821	2,821	(1,157)
RSC	HPS	Preschool Services	76	1,392	1,392	(644)
SAA	TRA	Transportation (all funds)	2,229	40,831	40,831	(119,930)
SAC	JOB	Workforce Development (all funds)	198	3,632	3,632	(5,112)
SAP	CLB	County Library (all funds)	72	1,319	1,319	(596)
SCJ	CAO	Courthouse Temp Construction			0	0
SCM	CAO	Criminal Justice Temp Const			0	0
SFH	CAO	Disaster Recovery Fund			0	0
SMI	ICM	Inland Cnties Emrgncy Mdcl Agnt (ICEMA)	87	1,598	1,598	(6,400)
STD	905	Authority for the Handicapped			0	0
All Other						
(various)	(various)	All Other	983	17,979	17,979	(21,983)
(various)	(various)	Self-Gov'd Special Districts (summary)	37	687	687	2,108
MPA	500	Mojave Desert AQMD (all funds)			0	0
NFY	870	S A N B A G (all funds)	1	18	18	(17,960)
NGJ	875	Inland Library System (all funds)			0	0
NHY	890	LAFCO			0	0
NIA	900	County Law Library			0	0
PAB	RET	Board of Retirement - Admin (all funds)			0	0
SQE	SSV	SA San Sevaine RDA - Tax Inc 80% (all funds)	92	1,690	1,690	(994)
		Totals	58,481	1,071,346	1,071,346	2,702,406



FACILITIES MANAGEMENT - CUSTODIAL

AAA FMD FMC

STATEMENT OF FUNCTION

Facilities Management - Custodial Division administers custodial services provided to County-owned and certain leased facilities through a combination of in-house personnel and private custodial service providers.

DESCRIPTION OF COSTS

The costs allocated include:

- (1) Current Expenditures:
 - Salaries and employee benefits, services and supplies (net of abatements and encumbered amounts), interest on leased/purchased equipment, interfund charges, and payments on prior-year encumbrances;
- (2) Computer Software Depreciation Expense:

Straight-line method over 36 months of the acquisition cost of computer software;

Equipment Use Allowance:

6.67% of the acquisition cost of capitalized equipment;

- (3) Space Use Allowance:
 - 2% of building acquisition costs; and
- (4) Unbilled Utilities Costs.

Miscellaneous revenue, if any, is deducted from the above costs to determine the Net Allocable amount.

The allowable costs are allocated to all benefiting entities based on their actual routine and non-routine service charges. Custodial routine services are charged to departments based on occupancy square footage. Custodial non-routine services are charged to departments based on requisitions.

Revenues and program reimbursements for services provided by Facilities Management - Custodial are credited against the applicable entity's share of allowable costs.

Facilities Management - Custodial

1st Allocation

Details	Source Section	Amoun
COSTS		
Current Expenditures	4	4,416,550
Space Use	7	20,816
Utilities	8	49,048
TOTAL ALLOCABLE		4,486,414
REVENUE		
Miscellaneous Revenue		55
		55
NET ALLOCABLE		4,486,359

Allocation to Function

Function	Actual Expenditures	Dist. of 1st Alloc. to Function 1.0158	Less: Unallocated Costs	Less: Program Reimbursement
Custodial Services	4,416,550	4,486,359	0	0
TOTALS	4,416,550	4,486,359	0	0

Facilities Management - Custodial

2nd Allocation

Fund	Dept	Description	Amount
AAA	ANE	Architecture & Engineering	0
AAA	ATX	Auditor-Controller/Treasurer/Tax Collector	42,532
AAA	CAO/FAB	County Administrative Office	8,664
AAA	CCL	County Counsel	8,232
AAA	FMC	Facilities Management - Custodial	23,466
AAA	FMG	Facilities Management - Grounds	4,222
AAA	FMM	Facilities Management - Maintenance	34,731
AAA	HRD/UNI	Human Resources	36,282
AAA	PUR	Purchasing	1,724
AAA	RPR/RNT	Real Estate Services/Rent	0
AAA	SDD	IS - Systems Application Development	140,396
TOTAL	ALLOCABLE		300,248

Allocation to Function

	Dist. of 2nd Alloc.		
Allowed 1st Allocation	to Function 0.0680	Allowed 2nd Allocation	Base Used In Allocating to Benefiting Budget Units
4,486,359	300,248	300,248	Contracts and Job Costs
4,486,359	300,248	300,248	

Facilities Management - Custodial AAA-FMC (1st Allocation)

			Custodial Services			
			Base:	Allocation:		
Fund	Dept		Job Costs	Base x 0.9290	Credits	Total
Central S	Support Servic	e Units				
AAA	ANE	Architecture & Engineering	7,296	6,779	7,296	(517)
AAA	ATX	Auditor-Controller/Treasurer/Tax Collector	134,858	125,288	134,858	(9,570)
AAA	CAO/FAB	County Administrative Office	54,722	50,838	54,862	(4,024)
AAA	CCL	County Counsel	53,643	49,836	53,643	(3,807)
AAA	FMC	Facilities Management - Custodial	25,259	23,466		23,466
AAA	FMG	Facilities Management - Grounds	2,526	2,347		2,347
AAA	FMM	Facilities Management - Maintenance	35,362	32,853		32,853
AAA	HRD/UNI	Human Resources	56,158	52,173	56,158	(3,985)
AAA	PUR	Purchasing	11,249	10,451	11,249	(798)
AAA	RPR/RNT	Real Estate Services/Rent	190,151	176,657	190,493	(13,836)
AAA	SDD	IS - Systems Application Development	32,425	30,124	32,425	(2,301)
Operatin	_					
Internal	Service Funds					
IAG	PUR	Printing Services	18,892	17,551	18,892	(1,341)
IAJ	(various)	IS - Computer Operations	98,867	91,851	95,959	(4,108)
IAM	(various)	IS - Telecommunication Services	57,673	53,580	55,513	(1,933)
IAV	PUR	Surplus Property & Storage Operations	18,512	17,198	18,512	(1,314)
IAY	PUR	Mail/Courier Services	9,527	8,851	9,527	(676)
IBA	VHS	Fleet Management - Motor Pool	1,897	1,762	1,897	(135)
IBP	RMG	Risk Management (all funds)	27,926	25,945	27,926	(1,981)
ICB	VHS	Fleet Management - Garage	4,259	3,957	4,258	(301)
Enterpri	se Funds					
EAA	SWM	PW - Solid Waste Management (all funds)	59,270	55,064	59,270	(4,206)
EAD	MCR	Arrowhead Regional Medical Center (all funds)				0
General	Fund Operatin	g Units				
AAA	APT	Airports (all funds)	1,393	1,294	1,393	(99)
AAA	ASR	Assessor/Recorder/County Clerk	180,541	167,729	180,541	(12,812)
AAA	AWM	Agriculture/Weights & Measures (all funds)	38,027	35,329	38,027	(2,698)
AAA	BDF	Board of Supervisors (all funds)	33,958	31,548	33,958	(2,410)
AAA	CBD	Clerk of the Board	11,447	10,635	11,447	(812)

Facilities Management - Custodial AAA-FMC (1st Allocation)

			al Services	s		
			Base:	Allocation:		
			Job Costs	Base x		
Fund	Dept			0.9290	Credits	Total
AAA	CCM	County Museum (all funds)	115,892	107,668	115,892	(8,224)
AAA	CCP	Regional Parks (all funds)	9,383	8,717	9,383	(666)
AAA	CCS	PH - California Children's Services				0
AAA	CTN	CTC - Court Judicial Benefits				0
AAA	DAT	District Attorney (all funds)	204,331	189,831	204,331	(14,500)
AAA	DCS	Child Support Services	161,549	150,085	161,549	(11,464)
AAA	DPA	Human Services Admin Claim (all funds)	253,110	235,149	253,434	(18,285)
AAA	EDF	Economic Development Function (all funds)	17,390	16,156	18,162	(2,006)
AAA	EMC	PH - Indigent Ambulance				0
AAA	FLP	CTC - Drug Court Programs				0
AAA	GJY	Grand Jury	4,025	3,739	4,025	(286)
AAA	HCC	Health Administration				0
AAA	IDC	Indigent Defense				0
AAA	JPL	Capital Facilities Leases				0
AAA	LIT	Litigation Proceeds and Uses				0
AAA	LNJ	Law and Justice Group (all funds)				0
AAA	LUS	Land Use Services Department (all funds)	60,039	55,779	60,039	(4,260)
AAA	MLH	Behavioral Health (all funds)	167,109	155,250	167,109	(11,859)
AAA	OCH	HR - Ctr for Emp Hith & Wellness				0
AAA	PBD	Public Defender	136,410	126,730	136,560	(9,830)
AAA	PGD	Public Guardian - Conservator	31,898	29,634	31,898	(2,264)
AAA	PHL	Public Health	216,731	201,351	216,731	(15,380)
AAA	PRB	Probation - Admin, Corr & Det (all funds)	368,242	342,110	368,242	(26,132)
AAA	ROV	Registrar of Voters	81,319	75,548	81,319	(5,771)
AAA	SCL	County Schools	3,408	3,166	3,408	(242)
AAA	SHR	Sheriff/Coroner/Public Administrator (all funds)	608,161	565,004	608,785	(43,781)
AAA	SVR	PW - Surveyor (all funds)	13,429	12,476	13,429	(953)
AAA	TRC	CTC - Trial Court Funding				0
AAA	VAF	Veterans Affairs	15,025	13,959	15,025	(1,066)
Other Ope	rating Units					
(various)	(various)	Brd-Gov'd Special Districts (summary)	29,219	27,145	29,219	(2,074)
AAF	OOA	Aging and Adult Services (all funds)				0
CJV	CIP	Capital Improvement Funds (all funds)	137	128	137	(9)
FPD	106	SBC Fire Protection District (all funds)	35,470	32,953	35,470	(2,517)
RFZ	097	Flood Control District (all zones)	43,459	40,375	43,459	(3,084)

Facilities Management - Custodial AAA-FMC (1st Allocation)

			Custodi	al Services		
			Base:	Allocation:		
Fund I	Dept		Job Costs	Base x 0.9290	Credits	Total
RHH	498	IHSS Public Authority				0
RRC	903	Children & Families First Commission				0
RSC	HPS	Preschool Services	4,967	4,614	4,967	(353
SAA	TRA	Transportation (all funds)	65,024	60,410	65,024	(4,614
SAC	JOB	Workforce Development (all funds)				0
SAP	CLB	County Library (all funds)	10,120	9,402	10,120	(718
SCJ	CAO	Courthouse Temp Construction				0
SCM	CAO	Criminal Justice Temp Const				0
SFH	CAO	Disaster Recovery Fund				0
SMI	ICM	Inland Cnties Emrgncy Mdcl Agnt (ICEMA)				0
STD	905	Authority for the Handicapped				0
All Other						
various)	(various)	All Other	1,007,360	935,874	1,384,681	(448,807
various)	(various)	Self-Gov'd Special Districts (summary)				0
MPA	500	Mojave Desert AQMD (all funds)				0
NFY	870	S A N B A G (all funds)				0
NGJ	875	Inland Library System (all funds)				0
VHY	890	LAFCO				0
NIA	900	County Law Library				0
PAB	RET	Board of Retirement - Admin (all funds)				0
SQE	SSV	SA San Sevaine RDA - Tax Inc 80% (all funds)				0
		Totals	4,829,045	4,486,359	5,140,502	(654,143

Facilities Management - Custodial AAA-FMC (2nd Allocation)

	Custodial Services						
			Base:	Allocation:			
			Job Costs	Base x		Total	
Fund	Dept			0.0711	Total	Allocation	
Central S	upport Servic	e Units					
AAA	ANE	Architecture & Engineering			0	(517)	
AAA	ATX	Auditor-Controller/Treasurer/Tax Collector			0	(9,570)	
AAA	CAO/FAB	County Administrative Office			0	(4,024)	
AAA	CCL	County Counsel			0	(3,807)	
AAA	FMC	Facilities Management - Custodial			0	23,466	
AAA	FMG	Facilities Management - Grounds			0	2,347	
AAA	FMM	Facilities Management - Maintenance			0	32,853	
AAA	HRD/UNI	Human Resources			0	(3,985)	
AAA	PUR	Purchasing			0	(798)	
AAA	RPR/RNT	Real Estate Services/Rent			0	(13,836)	
AAA	SDD	IS - Systems Application Development			0	(2,301)	
Operating	g Units						
Internal S	Service Funds						
IAG	PUR	Printing Services	18,892	1,342	1,342	2	
IAJ	(various)	IS - Computer Operations	98,867	7,025	7,025	2,917	
IAM	(various)	IS - Telecommunication Services	57,673	4,098	4,098	2,165	
IAV	PUR	Surplus Property & Storage Operations	18,512	1,315	1,315	1	
IAY	PUR	Mail/Courier Services	9,527	677	677	1	
IBA	VHS	Fleet Management - Motor Pool	1,897	135	135	0	
IBP	RMG	Risk Management (all funds)	27,926	1,984	1,984	3	
ICB	VHS	Fleet Management - Garage	4,259	303	303	1	
Enterpris	e Funds						
EAA	SWM	PW - Solid Waste Management (all funds)	59,270	4,212	4,212	6	
EAD	MCR	Arrowhead Regional Medical Center (all funds)			0	0	
General F	und Operatin	g Units					
AAA	APT	Airports (all funds)	1,393	99	99	0	
AAA	ASR	Assessor/Recorder/County Clerk	180,541	12,829	12,829	17	
AAA	AWM	Agriculture/Weights & Measures (all funds)	38,027	2,702	2,702	4	
AAA	BDF	Board of Supervisors (all funds)	33,958	2,413	2,413	3	
AAA	CBD	Clerk of the Board	11,447	813	813	1	

Facilities Management - Custodial AAA-FMC (2nd Allocation)

			al Services			
			Base:	Allocation:		
			Job Costs	Base x		Total
Fund	Dept			0.0711	Total	Allocation
AAA	CCM	County Museum (all funds)	115,892	8,235	8,235	11
AAA	CCP	Regional Parks (all funds)	9,383	667	667	0
AAA	CCS	PH - California Children's Services			0	0
AAA	CTN	CTC - Court Judicial Benefits			0	0
AAA	DAT	District Attorney (all funds)	204,331	14,519	14,519	19
AAA	DCS	Child Support Services	161,549	11,479	11,479	15
AAA	DPA	Human Services Admin Claim (all funds)	253,110	17,986	17,986	(300)
AAA	EDF	Economic Development Function (all funds)	17,390	1,236	1,236	(771)
AAA	EMC	PH - Indigent Ambulance			0	0
AAA	FLP	CTC - Drug Court Programs			0	0
AAA	GJY	Grand Jury	4,025	286	286	0
AAA	HCC	Health Administration			0	0
AAA	IDC	Indigent Defense			0	0
AAA	JPL	Capital Facilities Leases			0	0
AAA	LIT	Litigation Proceeds and Uses			0	0
AAA	LNJ	Law and Justice Group (all funds)			0	0
AAA	LUS	Land Use Services Department (all funds)	60,039	4,266	4,266	6
AAA	MLH	Behavioral Health (all funds)	167,109	11,874	11,874	16
AAA	OCH	HR - Ctr for Emp Hlth & Wellness			0	0
AAA	PBD	Public Defender	136,410	9,693	9,693	(137)
AAA	PGD	Public Guardian - Conservator	31,898	2,267	2,267	3
AAA	PHL	Public Health	216,731	15,400	15,400	21
AAA	PRB	Probation - Admin, Corr & Det (all funds)	368,242	26,167	26,167	34
AAA	ROV	Registrar of Voters	81,319	5,778	5,778	7
AAA	SCL	County Schools	3,408	242	242	0
AAA	SHR	Sheriff/Coroner/Public Administrator (all funds)	608,161	43,215	43,215	(566)
AAA	SVR	PW - Surveyor (all funds)	13,429	954	954	1
AAA	TRC	CTC - Trial Court Funding	-, -		0	0
AAA	VAF	Veterans Affairs	15,025	1,068	1,068	2
Other Ope	erating Units					
(various)	(various)	Brd-Gov'd Special Districts (summary)	29,219	2,076	2,076	2
AAF	OOA	Aging and Adult Services (all funds)			0	0
CJV	CIP	Capital Improvement Funds (all funds)	137	10	10	0
FPD	106	SBC Fire Protection District (all funds)	35,470	2,520	2,520	4
RFZ	097	Flood Control District (all zones)	43,459	3,088	3,088	4

Facilities Management - Custodial AAA-FMC (2nd Allocation)

			Custodi	al Services		
			Base:	Allocation:		
Fund	Dept		Job Costs	Base x 0.0711	Total	Total Allocation
RHH	498	IHSS Public Authority			0	0
RRC	903	Children & Families First Commission			0	0
RSC	HPS	Preschool Services	4,967	353	353	0
SAA	TRA	Transportation (all funds)	65,024	4,620	4,620	6
SAC	JOB	Workforce Development (all funds)			0	0
SAP	CLB	County Library (all funds)	10,120	719	719	1
SCJ	CAO	Courthouse Temp Construction			0	0
SCM	CAO	Criminal Justice Temp Const			0	0
SFH	CAO	Disaster Recovery Fund			0	0
SMI	ICM	Inland Cnties Emrgncy Mdcl Agnt (ICEMA)			0	0
STD	905	Authority for the Handicapped			0	0
All Other						
(various)	(various)	All Other	1,007,360	71,581	71,581	(377,226)
(various)	(various)	Self-Gov'd Special Districts (summary)			0	0
MPA	500	Mojave Desert AQMD (all funds)			0	0
NFY	870	S A N B A G (all funds)			0	0
NGJ	875	Inland Library System (all funds)			0	0
NHY	890	LAFCO			0	0
NIA	900	County Law Library			0	0
PAB	RET	Board of Retirement - Admin (all funds)			0	0
SQE	SSV	SA San Sevaine RDA - Tax Inc 80% (all funds)			0	0
		Totals	4,225,396	300,248	300,248	(353,894)



FACILITIES MANAGEMENT - GROUNDS

AAA FMD FMG

STATEMENT OF FUNCTION

Facilities Management - Grounds Division provides preservation and care services to the grounds surrounding County-owned buildings. Services include maintaining parking lots, drives, walks, sprinkler systems, trees, shrubs, lawns and flower beds.

DESCRIPTION OF COSTS

The costs allocated include:

- (1) Current Expenditures:
 - Salaries and employee benefits, services and supplies (net of abatements and encumbered amounts), interest on leased/purchased equipment, interfund charges, and payments on prior-year encumbrances;
- (2) Computer Software Depreciation Expense:
 - Straight-line method over 36 months of the acquisition cost of computer software;
 - Equipment Use Allowance:
 - 6.67% of the acquisition cost of capitalized equipment;
- (3) Space Use Allowance:2% of building acquisition costs; and
- (4) Unbilled Utilities Costs.

Miscellaneous revenue, if any, is deducted from the above costs to determine the Net Allocable amount.

The allowable costs are allocated to all benefiting entities based on their actual routine and non-routine service charges. Grounds routine services are charged to departments based on occupancy square footage. Grounds non-routine services are charged to departments based on requisitions.

Revenues and program reimbursements for services provided by the Grounds Division are credited against the applicable entity's share of allowable costs.

Facilities Management - Grounds

1st Allocation

Details	Source Section	Amoun
COSTS		
Current Expenditures	4	1,178,275
Computer Software Depreciation & Equipment Use	5	2,742
Space Use	7	2,135
Utilities	8	5,031
TOTAL ALLOCABLE		1,188,182
NET ALLOCABLE		1,188,182

Allocation to Function

Function	Actual Expenditures	Dist. of 1st Alloc. to Function 1.0084	Less: Unallocated Costs	Less: Program Reimbursement
Grounds Services	1,178,275	1,188,182	0	92,592
TOTALS	1,178,275	1,188,182	0	92,592

Facilities Management - Grounds

2nd Allocation

Fund	Dept	Description	Amount
AAA	ANE	Architecture & Engineering	0
AAA	ATX	Auditor-Controller/Treasurer/Tax Collector	6,131
AAA	CAO/FAB	County Administrative Office	881
AAA	CCL	County Counsel	823
AAA	FMC	Facilities Management - Custodial	2,347
AAA	FMG	Facilities Management - Grounds	422
AAA	FMM	Facilities Management - Maintenance	3,473
AAA	HRD/UNI	Human Resources	11,872
AAA	PUR	Purchasing	7,330
AAA	RPR/RNT	Real Estate Services/Rent	0
AAA	SDD	IS - Systems Application Development	14,397
TOTAL ALLOCABLE			47,675

Allocation to Function

	Dist. of 2nd Alloc.		
Allowed 1st	to Function	Allowed 2nd	
Allocation	0.0405	Allocation	Base Used In Allocating to Benefiting Budget Units
1,095,590	47,675	47,675	Job Costs
1,095,590	47,675	47,675	

Facilities Management - Grounds AAA-FMG (1st Allocation)

			s Services	Services		
			Base:	Allocation:		
Fund	Dept		Job Costs	Base x 0.7255	Credits	Total
Central S	Support Servic	e Units				
AAA	ANE	Architecture & Engineering	1,680	1,219	1,680	(461
AAA	ATX	Auditor-Controller/Treasurer/Tax Collector	31,040	22,518	31,040	(8,522
AAA	CAO/FAB	County Administrative Office	11,177	8,108	11,077	(2,969
AAA	CCL	County Counsel	12,264	8,897	12,264	(3,367
AAA	FMC	Facilities Management - Custodial	5,819	4,222		4,222
AAA	FMG	Facilities Management - Grounds	582	422		422
AAA	FMM	Facilities Management - Maintenance	8,147	5,910		5,91
AAA	HRD/UNI	Human Resources	12,304	8,926	12,846	(3,920
AAA	PUR	Purchasing	2,415	1,752	2,415	(66
AAA	RPR/RNT	Real Estate Services/Rent	122,669	88,991	122,668	(33,67
AAA	SDD	IS - Systems Application Development	7,451	5,405	7,451	(2,04
Operating	g Units					
Internal S	Service Funds					
IAG	PUR	Printing Services	4,300	3,119	4,300	(1,18
IAJ	(various)	IS - Computer Operations	55,084	39,961	21,244	18,71
IAM	(various)	IS - Telecommunication Services	14,867	10,786	14,867	(4,08
IAV	PUR	Surplus Property & Storage Operations	8,423	6,110	8,423	(2,31
IAY	PUR	Mail/Courier Services	2,169	1,574	2,169	(59
IBA	VHS	Fleet Management - Motor Pool	7,513	5,451	7,513	(2,06
IBP	RMG	Risk Management (all funds)	6,467	4,692	4,850	(15
ICB	VHS	Fleet Management - Garage	38	28	(4,973)	5,00
Enterpris	se Funds					
EAA	SWM	PW - Solid Waste Management (all funds)	11,856	8,601	11,856	(3,25
EAD	MCR	Arrowhead Regional Medical Center (all funds)	450,390	326,738	450,996	(124,258
General F	Fund Operatin	g Units				
AAA	APT	Airports (all funds)	316	229	316	(8
AAA	ASR	Assessor/Recorder/County Clerk	37,571	27,256	37,571	(10,31
AAA	AWM	Agriculture/Weights & Measures (all funds)	7,656	5,554	7,656	(2,10
AAA	BDF	Board of Supervisors (all funds)	7,753	5,624	7,753	(2,12
AAA	CBD	Clerk of the Board	2,424	1,758	2,424	(66

Facilities Management - Grounds AAA-FMG (1st Allocation)

			s Services			
			Base:	Allocation:		
			Job Costs	Base x		
Fund	Dept			0.7255	Credits	Total
AAA	ССМ	County Museum (all funds)	40,833	29,622	40,833	(11,211)
AAA	CCP	Regional Parks (all funds)	2,116	1,535	2,116	(581)
AAA	CCS	PH - California Children's Services				0
AAA	CTN	CTC - Court Judicial Benefits				0
AAA	DAT	District Attorney (all funds)	45,713	33,163	45,713	(12,550)
AAA	DCS	Child Support Services				0
AAA	DPA	Human Services Admin Claim (all funds)	7,765	5,633	7,765	(2,132)
AAA	EDF	Economic Development Function (all funds)	3,827	2,776	3,795	(1,019)
AAA	EMC	PH - Indigent Ambulance				0
AAA	FLP	CTC - Drug Court Programs				0
AAA	GJY	Grand Jury	927	673	927	(254)
AAA	HCC	Health Administration				0
AAA	IDC	Indigent Defense				0
AAA	JPL	Capital Facilities Leases				0
AAA	LIT	Litigation Proceeds and Uses				0
AAA	LNJ	Law and Justice Group (all funds)				0
AAA	LUS	Land Use Services Department (all funds)	35,521	25,769	35,521	(9,752)
AAA	MLH	Behavioral Health (all funds)	30,820	22,358	30,820	(8,462)
AAA	OCH	HR - Ctr for Emp Hith & Wellness				0
AAA	PBD	Public Defender	29,810	21,626	29,810	(8,184)
AAA	PGD	Public Guardian - Conservator	7,159	5,194	7,159	(1,965)
AAA	PHL	Public Health	38,661	28,047	38,661	(10,614)
AAA	PRB	Probation - Admin, Corr & Det (all funds)	86,829	62,990	86,829	(23,839)
AAA	ROV	Registrar of Voters	14,640	10,621	14,640	(4,019)
AAA	SCL	County Schools				0
AAA	SHR	Sheriff/Coroner/Public Administrator (all funds)	133,755	97,033	134,485	(37,452)
AAA	SVR	PW - Surveyor (all funds)	3,247	2,356	3,247	(891)
AAA	TRC	CTC - Trial Court Funding	,	•	,	0
AAA	VAF	Veterans Affairs	3,483	2,527	3,483	(956)
Other Ope	rating Units					
(various)	(various)	Brd-Gov'd Special Districts (summary)	3,537	2,566	3,537	(971)
AAF	OOA	Aging and Adult Services (all funds)	•		•	0
CJV	CIP	Capital Improvement Funds (all funds)	17,527	12,715	17,527	(4,812)
FPD	106	SBC Fire Protection District (all funds)	9,798	7,108	9,618	(2,510)
RFZ	097	Flood Control District (all zones)	9,908	7,188	10,088	(2,900)

Facilities Management - Grounds AAA-FMG (1st Allocation)

			Ground	s Services		
			Base:	Allocation:		
Fund	Dept		Job Costs	Base x 0.7255	Credits	Total
RHH	498	IHSS Public Authority				0
RRC	903	Children & Families First Commission				0
RSC	HPS	Preschool Services	603	437	5,614	(5,177)
SAA	TRA	Transportation (all funds)	30,510	22,134	28,782	(6,648)
SAC	JOB	Workforce Development (all funds)				0
SAP	CLB	County Library (all funds)	2,168	1,573	6,871	(5,298)
SCJ	CAO	Courthouse Temp Construction				0
SCM	CAO	Criminal Justice Temp Const				0
SFH	CAO	Disaster Recovery Fund				0
SMI	ICM	Inland Cnties Emrgncy Mdcl Agnt (ICEMA)				0
STD	905	Authority for the Handicapped				0
All Other						
various)	(various)	All Other	118,677	86,095	110,271	(24,176)
various)	(various)	Self-Gov'd Special Districts (summary)				0
MPA	500	Mojave Desert AQMD (all funds)				0
NFY	870	S A N B A G (all funds)				0
NGJ	875	Inland Library System (all funds)				0
NHY	890	LAFCO				0
AIV	900	County Law Library				0
PAB	RET	Board of Retirement - Admin (all funds)				0
SQE	SSV	SA San Sevaine RDA - Tax Inc 80% (all funds)				0
		Totals	1,510,209	1,095,590	1,456,518	(360,928)

Facilities Management - Grounds AAA-FMG (2nd Allocation)

			Ground	s Services		
			Base:	Allocation:		
Fund	Dept		Job Costs	Base x 0.0368	Total	Total Allocation
Central S	Support Servic	e Units				
AAA	ANE	Architecture & Engineering			0	(461)
AAA	ATX	Auditor-Controller/Treasurer/Tax Collector			0	(8,522)
AAA	CAO/FAB	County Administrative Office			0	(2,969)
AAA	CCL	County Counsel			0	(3,367)
AAA	FMC	Facilities Management - Custodial			0	4,222
AAA	FMG	Facilities Management - Grounds			0	422
AAA	FMM	Facilities Management - Maintenance			0	5,910
AAA	HRD/UNI	Human Resources			0	(3,920)
AAA	PUR	Purchasing			0	(663)
AAA	RPR/RNT	Real Estate Services/Rent			0	(33,677)
AAA	SDD	IS - Systems Application Development			0	(2,046)
Operatin	_					
Internal	Service Funds					
IAG	PUR	Printing Services	4,300	158	158	(1,022)
IAJ	(various)	IS - Computer Operations	55,084	2,028	2,028	20,746
IAM	(various)	IS - Telecommunication Services	14,867	547	547	(3,534)
IAV	PUR	Surplus Property & Storage Operations	8,423	310	310	(2,002)
IAY	PUR	Mail/Courier Services	2,169	80	80	(516)
IBA	VHS	Fleet Management - Motor Pool	7,513	277	277	(1,786)
IBP	RMG	Risk Management (all funds)	6,467	238	238	80
ICB	VHS	Fleet Management - Garage	38	1	1	5,002
Enterpris	se Funds					
EAA	SWM	PW - Solid Waste Management (all funds)	11,856	437	437	(2,819)
EAD	MCR	Arrowhead Regional Medical Center (all funds)	450,390	16,585	16,585	(107,672)
General	Fund Operatin	g Units				
AAA	APT	Airports (all funds)	316	12	12	(75)
AAA	ASR	Assessor/Recorder/County Clerk	37,571	1,384	1,384	(8,931)
AAA	AWM	Agriculture/Weights & Measures (all funds)	7,656	282	282	(1,820)
AAA	BDF	Board of Supervisors (all funds)	7,753	286	286	(1,843)
AAA	CBD	Clerk of the Board	2,424	89	89	(576)

Facilities Management - Grounds AAA-FMG (2nd Allocation)

			Ground	s Services		
			Base:	Allocation:		
			Job Costs	Base x		Total
Fund	Dept			0.0368	Total	Allocation
AAA	CCM	County Museum (all funds)	40,833	1,504	1,504	(9,707)
AAA	CCP	Regional Parks (all funds)	2,116	78	78	(503)
AAA	CCS	PH - California Children's Services			0	0
AAA	CTN	CTC - Court Judicial Benefits			0	0
AAA	DAT	District Attorney (all funds)	45,713	1,683	1,683	(10,867)
AAA	DCS	Child Support Services			0	0
AAA	DPA	Human Services Admin Claim (all funds)	7,765	286	286	(1,846)
AAA	EDF	Economic Development Function (all funds)	3,827	141	141	(878)
AAA	EMC	PH - Indigent Ambulance			0	0
AAA	FLP	CTC - Drug Court Programs			0	0
AAA	GJY	Grand Jury	927	34	34	(220)
AAA	HCC	Health Administration			0	0
AAA	IDC	Indigent Defense			0	0
AAA	JPL	Capital Facilities Leases			0	0
AAA	LIT	Litigation Proceeds and Uses			0	0
AAA	LNJ	Law and Justice Group (all funds)			0	0
AAA	LUS	Land Use Services Department (all funds)	35,521	1,308	1,308	(8,444)
AAA	MLH	Behavioral Health (all funds)	30,820	1,135	1,135	(7,327)
AAA	OCH	HR - Ctr for Emp Hith & Wellness			0	0
AAA	PBD	Public Defender	29,810	1,098	1,098	(7,087)
AAA	PGD	Public Guardian - Conservator	7,159	264	264	(1,702)
AAA	PHL	Public Health	38,661	1,424	1,424	(9,190)
AAA	PRB	Probation - Admin, Corr & Det (all funds)	86,829	3,197	3,197	(20,641)
AAA	ROV	Registrar of Voters	14,640	539	539	(3,480)
AAA	SCL	County Schools			0	0
AAA	SHR	Sheriff/Coroner/Public Administrator (all funds)	133,755	4,925	4,925	(32,526)
AAA	SVR	PW - Surveyor (all funds)	3,247	120	120	(772)
AAA	TRC	CTC - Trial Court Funding			0	0
AAA	VAF	Veterans Affairs	3,483	128	128	(828)
Other Ope	rating Units					
(various)	(various)	Brd-Gov'd Special Districts (summary)	3,537	130	130	(841)
AAF	OOA	Aging and Adult Services (all funds)			0	0
CJV	CIP	Capital Improvement Funds (all funds)	17,527	645	645	(4,167)
FPD	106	SBC Fire Protection District (all funds)	9,798	361	361	(2,149)
RFZ	097	Flood Control District (all zones)	9,908	365	365	(2,535)

Facilities Management - Grounds AAA-FMG (2nd Allocation)

			Ground	s Services		
			Base:	Allocation:		
Fund	Dept		Job Costs	Base x 0.0368	Total	Total Allocation
RHH	498	IHSS Public Authority			0	0
RRC	903	Children & Families First Commission			0	0
RSC	HPS	Preschool Services	603	22	22	(5,154)
SAA	TRA	Transportation (all funds)	30,510	1,124	1,124	(5,524)
SAC	JOB	Workforce Development (all funds)			0	0
SAP	CLB	County Library (all funds)	2,168	80	80	(5,218)
SCJ	CAO	Courthouse Temp Construction			0	0
SCM	CAO	Criminal Justice Temp Const			0	0
SFH	CAO	Disaster Recovery Fund			0	0
SMI	ICM	Inland Cnties Emrgncy Mdcl Agnt (ICEMA)			0	0
STD	905	Authority for the Handicapped			0	0
All Other						
(various)	(various)	All Other	118,677	4,370	4,370	(19,806)
(various)	(various)	Self-Gov'd Special Districts (summary)			0	0
MPA	500	Mojave Desert AQMD (all funds)			0	0
NFY	870	S A N B A G (all funds)			0	0
NGJ	875	Inland Library System (all funds)			0	0
NHY	890	LAFCO			0	0
NIA	900	County Law Library			0	0
PAB	RET	Board of Retirement - Admin (all funds)			0	0
SQE	SSV	SA San Sevaine RDA - Tax Inc 80% (all funds)			0	0
		Totals	1,294,661	47,675	47,675	(313,253)



FACILITIES MANAGEMENT - MAINTENANCE

AAA FMD FMM

STATEMENT OF FUNCTION

Facilities Management - Maintenance Division is responsible for the general maintenance, heating, air conditioning, electrical, plumbing and painting of all County buildings except those leased buildings for which maintenance is included in the lease. In addition, the Maintenance Division is responsible for the minor remodel and maintenance portion of the County capital improvement program.

DESCRIPTION OF COSTS

The costs allocated include:

- (1) Current Expenditures:
 Salaries and employee benefits, services and supplies (net of abatements and encumbered amounts), interest on leased/purchased equipment, interfund charges, and payments on prior-year encumbrances;
- (2) Computer Software Depreciation Expense:
 Straight-line method over 36 months of the acquisition cost of computer software;
 Equipment Use Allowance:
 6.67% of the acquisition cost of capitalized equipment;
- (3) Space Use Allowance: 2% of building acquisition costs; and
- (4) Unbilled Utilities Costs.

Miscellaneous revenue, if any, is deducted from the above costs to determine the Net Allocable amount.

The allowable costs are allocated to all benefiting entities based on their actual routine and non-routine service charges. Maintenance routine services are charged to departments based on occupancy square footage. Maintenance non-routine services are charged to departments based on requisitions.

Revenues and program reimbursements for services provided by Facilities Management - Maintenance are credited against the applicable entity's share of allowable costs.

Facilities Management - Maintenance

1st Allocation

Details	Source Section	Amoun
COSTS		
Current Expenditures	4	7,723,099
Computer Software Depreciation & Equipment Use	5	18,699
Space Use	7	28,822
Utilities	8	67,912
TOTAL ALLOCABLE		7,838,532
NET ALLOCABLE		7,838,532

Allocation to Function

Function	Actual Expenditures	Dist. of 1st Alloc. to Function 1.0149	Less: Unallocated Costs	Less: Program Reimbursement
Maintenance Services	7,723,099	7,838,532	0	0
TOTALS	7,723,099	7,838,532	0	0

Facilities Management - Maintenance

2nd Allocation

Fund	Dept	Description	Amount
AAA	ANE	Architecture & Engineering	0
AAA	ATX	Auditor-Controller/Treasurer/Tax Collector	60,848
AAA	CAO/FAB	County Administrative Office	11,946
AAA	CCL	County Counsel	11,466
AAA	FMC	Facilities Management - Custodial	32,853
AAA	FMG	Facilities Management - Grounds	5,910
AAA	FMM	Facilities Management - Maintenance	48,623
AAA	HRD/UNI	Human Resources	40,299
AAA	PUR	Purchasing	7,185
AAA	RPR/RNT	Real Estate Services/Rent	0
AAA	SDD	IS - Systems Application Development	190,638
TOTAL ALLOCABLE		409,769	

Allocation to Function

	Dist. of 2nd Alloc.		
Allowed 1st Allocation	to Function 0.0531	Allowed 2nd Allocation	Base Used In Allocating to Benefiting Budget Units
7,838,532	409,769	409,769	Job Costs
7,838,532	409,769	409,769	

Facilities Management - Maintenance AAA-FMM (1st Allocation)

			Maintenar	nce Services		
			Base:	Allocation:		
Fund	Dept		Job Costs	Base x 0.8894	Credits	Total
Central S	Support Servic	e Units				
AAA	ANE	Architecture & Engineering	11,304	10,054	11,304	(1,250)
AAA	ATX	Auditor-Controller/Treasurer/Tax Collector	191,173	170,039	191,173	(21,134)
AAA	CAO/FAB	County Administrative Office	38,709	34,430	38,669	(4,239)
AAA	CCL	County Counsel	80,676	71,757	80,676	(8,919)
AAA	FMC	Facilities Management - Custodial	39,047	34,731		34,731
AAA	FMG	Facilities Management - Grounds	3,905	3,473		3,473
AAA	FMM	Facilities Management - Maintenance	54,666	48,623		48,623
AAA	HRD/UNI	Human Resources	76,142	67,725	76,142	(8,417)
AAA	PUR	Purchasing	14,811	13,173	14,811	(1,638)
AAA	RPR/RNT	Real Estate Services/Rent	488,266	434,288	488,265	(53,977)
AAA	SDD	IS - Systems Application Development	54,979	48,901	54,979	(6,078)
Operating	g Units					
Internal S	Service Funds					
IAG	PUR	Printing Services	19,720	17,540	19,720	(2,180)
IAJ	(various)	IS - Computer Operations	183,549	163,258	136,950	26,308
IAM	(various)	IS - Telecommunication Services	207,731	184,765	209,891	(25,126)
IAV	PUR	Surplus Property & Storage Operations	1,563	1,390	1,563	(173)
IAY	PUR	Mail/Courier Services	13,154	11,700	13,154	(1,454)
IBA	VHS	Fleet Management - Motor Pool	7,980	7,098	7,980	(882)
IBP	RMG	Risk Management (all funds)	49,398	43,937	50,543	(6,606)
ICB	VHS	Fleet Management - Garage	85,432	75,987	85,432	(9,445)
Enterpris	e Funds					
EAA	SWM	PW - Solid Waste Management (all funds)	83,284	74,077	83,284	(9,207)
EAD	MCR	Arrowhead Regional Medical Center (all funds)	59	53	(547)	600
General F	Fund Operatin	g Units				
AAA	APT	Airports (all funds)	1,410	1,254	1,410	(156)
AAA	ASR	Assessor/Recorder/County Clerk	251,077	223,320	251,077	(27,757)
AAA	AWM	Agriculture/Weights & Measures (all funds)	57,775	51,388	57,775	(6,387)
AAA	BDF	Board of Supervisors (all funds)	98,801	87,878	98,801	(10,923)
	CBD		17,545			

Facilities Management - Maintenance AAA-FMM (1st Allocation)

			Maintena	nce Services		
			Base:	Allocation:		
			Job Costs			
Fund	Dept			0.8894	Credits	Total
AAA	CCM	County Museum (all funds)	213,218	189,647	213,218	(23,571)
AAA	CCP	Regional Parks (all funds)	18,232	16,216	18,232	(2,016)
AAA	ccs	PH - California Children's Services				0
AAA	CTN	CTC - Court Judicial Benefits				0
AAA	DAT	District Attorney (all funds)	277,817	247,104	277,817	(30,713)
AAA	DCS	Child Support Services				0
AAA	DPA	Human Services Admin Claim (all funds)	55,823	49,652	55,499	(5,847)
AAA	EDF	Economic Development Function (all funds)	28,869	25,678	28,129	(2,451)
AAA	EMC	PH - Indigent Ambulance				0
AAA	FLP	CTC - Drug Court Programs				0
AAA	GJY	Grand Jury	5,561	4,947	5,561	(614)
AAA	HCC	Health Administration				0
AAA	IDC	Indigent Defense				0
AAA	JPL	Capital Facilities Leases				0
AAA	LIT	Litigation Proceeds and Uses				0
AAA	LNJ	Law and Justice Group (all funds)				0
AAA	LUS	Land Use Services Department (all funds)	93,323	83,006	93,323	(10,317)
AAA	MLH	Behavioral Health (all funds)	211,872	188,450	211,872	(23,422)
AAA	OCH	HR - Ctr for Emp Hith & Wellness				0
AAA	PBD	Public Defender	193,649	172,241	193,499	(21,258)
AAA	PGD	Public Guardian - Conservator	21,534	19,153	21,534	(2,381)
AAA	PHL	Public Health	251,911	224,062	251,911	(27,849)
AAA	PRB	Probation - Admin, Corr & Det (all funds)	1,281,245	1,139,603	1,281,245	(141,642)
AAA	ROV	Registrar of Voters	60,665	53,959	60,665	(6,706)
AAA	SCL	County Schools	455	405	455	(50)
AAA	SHR	Sheriff/Coroner/Public Administrator (all funds)	2,292,978	2,039,490	2,292,528	(253,038)
AAA	SVR	PW - Surveyor (all funds)	18,948	16,853	18,948	(2,095)
AAA	TRC	CTC - Trial Court Funding				0
AAA	VAF	Veterans Affairs	21,279	18,926	21,279	(2,353)
Other Ope	rating Units					
(various)	(various)	Brd-Gov'd Special Districts (summary)	23,883	21,242	23,883	(2,641)
AAF	OOA	Aging and Adult Services (all funds)				0
CJV	CIP	Capital Improvement Funds (all funds)	177,565	157,935	171,400	(13,465)
FPD	106	SBC Fire Protection District (all funds)	63,941	56,873	64,122	(7,249)
RFZ	097	Flood Control District (all zones)	67,793	60,298	67,793	(7,495)

Facilities Management - Maintenance AAA-FMM (1st Allocation)

		Maintenance Services				
			Base:	Allocation:		
Fund	Dept		Job Costs	Base x 0.8894	Credits	Total
RHH	498	IHSS Public Authority	630	561	630	(69)
RRC	903	Children & Families First Commission	254	225	254	(29)
RSC	HPS	Preschool Services	59,369	52,806	59,369	(6,563)
SAA	TRA	Transportation (all funds)	159,322	141,708	159,322	(17,614)
SAC	JOB	Workforce Development (all funds)	1,983	1,764	1,983	(219)
SAP	CLB	County Library (all funds)	253,977	225,899	253,977	(28,078)
SCJ	CAO	Courthouse Temp Construction				0
SCM	CAO	Criminal Justice Temp Const				0
SFH	CAO	Disaster Recovery Fund				0
SMI	ICM	Inland Cnties Emrgncy Mdcl Agnt (ICEMA)				0
STD	905	Authority for the Handicapped				0
All Other						
various)	(various)	All Other	822,930	731,955	813,129	(81,174)
various)	(various)	Self-Gov'd Special Districts (summary)				0
MPA	500	Mojave Desert AQMD (all funds)				0
NFY	870	S A N B A G (all funds)	1,609	1,431	1,609	(178)
NGJ	875	Inland Library System (all funds)				0
VHY	890	LAFCO				0
AIA	900	County Law Library				0
PAB	RET	Board of Retirement - Admin (all funds)				0
SQE	SSV	SA San Sevaine RDA - Tax Inc 80% (all funds)				0
		Totals	8,812,791	7,838,532	8,653,783	(815,251)

Facilities Management - Maintenance AAA-FMM (2nd Allocation)

			Maintenan	ce Services		
			Base:	Allocation:		
			Job Costs	Base x		Total
Fund	Dept			0.0528	Total	Allocation
Central S	Support Servic	ce Units				
AAA	ANE				0	(1,250)
AAA	ATX				0	(21,134)
AAA	CAO/FAB				0	(4,239)
AAA	CCL				0	(8,919)
AAA	FMC				0	34,731
AAA	FMG				0	3,473
AAA	FMM				0	48,623
AAA	HRD/UNI				0	(8,417)
AAA	PUR				0	(1,638)
AAA	RPR/RNT				0	(53,977)
AAA	SDD				0	(6,078)
Operatin	g Units					
Internal	Service Funds	•				
IAG	PUR	Printing Services	19,720	1,041	1,041	(1,139)
IAJ	(various)	IS - Computer Operations	183,549	9,693	9,693	36,001
IAM	(various)	IS - Telecommunication Services	207,731	10,970	10,970	(14,155)
IAV	PUR	Surplus Property & Storage Operations	1,563	83	83	(90)
IAY	PUR	Mail/Courier Services	13,154	695	695	(759)
IBA	VHS	Fleet Management - Motor Pool	7,980	421	421	(461)
IBP	RMG	Risk Management (all funds)	49,398	2,609	2,609	(3,997)
ICB	VHS	Fleet Management - Garage	85,432	4,512	4,512	(4,933)
Enterpris	se Funds					
EAA	SWM	PW - Solid Waste Management (all funds)	83,284	4,398	4,398	(4,809)
EAD	MCR	Arrowhead Regional Medical Center (all funds)	59	3	3	603
General	Fund Operatin	ng Units				
AAA	APT	Airports (all funds)	1,410	74	74	(82)
AAA	ASR	Assessor/Recorder/County Clerk	251,077	13,260	13,260	(14,497)
AAA	AWM	Agriculture/Weights & Measures (all funds)	57,775	3,051	3,051	(3,336)
AAA	BDF	Board of Supervisors (all funds)	98,801	5,218	5,218	(5,705)
AAA	CBD	Clerk of the Board	17,545	927	927	(1,013)

Facilities Management - Maintenance AAA-FMM (2nd Allocation)

			Maintena	nce Services		
			Base:	Allocation:		
			Job Costs	Base x		Total
Fund	Dept			0.0528	Total	Total Allocation
AAA	CCM	County Museum (all funds)	213,218	11,260	11,260	(12,311)
AAA	CCP	Regional Parks (all funds)	18,232	963	963	(1,053)
AAA	CCS	PH - California Children's Services			0	0
AAA	CTN	CTC - Court Judicial Benefits			0	0
AAA	DAT	District Attorney (all funds)	277,817	14,672	14,672	(16,041)
AAA	DCS	Child Support Services			0	0
AAA	DPA	Human Services Admin Claim (all funds)	55,823	2,948	2,948	(2,899)
AAA	EDF	Economic Development Function (all funds)	28,869	1,525	1,525	(927)
AAA	EMC	PH - Indigent Ambulance			0	0
AAA	FLP	CTC - Drug Court Programs			0	0
AAA	GJY	Grand Jury	5,561	294	294	(321)
AAA	HCC	Health Administration			0	0
AAA	IDC	Indigent Defense			0	0
AAA	JPL	Capital Facilities Leases			0	0
AAA	LIT	Litigation Proceeds and Uses			0	0
AAA	LNJ	Law and Justice Group (all funds)			0	0
AAA	LUS	Land Use Services Department (all funds)	93,323	4,929	4,929	(5,388)
AAA	MLH	Behavioral Health (all funds)	211,872	11,189	11,189	(12,233)
AAA	OCH	HR - Ctr for Emp Hith & Wellness			0	0
AAA	PBD	Public Defender	193,649	10,227	10,227	(11,031)
AAA	PGD	Public Guardian - Conservator	21,534	1,137	1,137	(1,243)
AAA	PHL	Public Health	251,911	13,304	13,304	(14,545)
AAA	PRB	Probation - Admin, Corr & Det (all funds)	1,281,245	67,664	67,664	(73,978)
AAA	ROV	Registrar of Voters	60,665	3,204	3,204	(3,502)
AAA	SCL	County Schools	455	24	24	(26)
AAA	SHR	Sheriff/Coroner/Public Administrator (all funds)	2,292,978	121,095	121,095	(131,943)
AAA	SVR	PW - Surveyor (all funds)	18,948	1,001	1,001	(1,094)
AAA	TRC	CTC - Trial Court Funding			0	0
AAA	VAF	Veterans Affairs	21,279	1,124	1,124	(1,229)
Other Ope	erating Units					
(various)	(various)	Brd-Gov'd Special Districts (summary)	23,883	1,261	1,261	(1,379)
AAF	OOA	Aging and Adult Services (all funds)			0	0
CJV	CIP	Capital Improvement Funds (all funds)	177,565	9,377	9,377	(4,087)
FPD	106	SBC Fire Protection District (all funds)	63,941	3,377	3,377	(3,872)
RFZ	097	Flood Control District (all zones)	67,793	3,580	3,580	(3,914)

Facilities Management - Maintenance AAA-FMM (2nd Allocation)

			Maintenar	nce Services		
			Base:	Allocation:		
Fund Dept	Dept		Job Costs	Base x 0.0528	Total	Total Allocation
RHH	498	IHSS Public Authority	630	33	33	(36)
RRC	903	Children & Families First Commission	254	13	13	(15)
RSC	HPS	Preschool Services	59,369	3,135	3,135	(3,428)
SAA	TRA	Transportation (all funds)	159,322	8,414	8,414	(9,200)
SAC	JOB	Workforce Development (all funds)	1,983	105	105	(115)
SAP	CLB	County Library (all funds)	253,977	13,413	13,413	(14,665)
SCJ	CAO	Courthouse Temp Construction			0	0
SCM	CAO	Criminal Justice Temp Const			0	0
SFH	CAO	Disaster Recovery Fund			0	0
SMI	ICM	Inland Cnties Emrgncy Mdcl Agnt (ICEMA)			0	0
STD	905	Authority for the Handicapped			0	0
All Other						
(various)	(various)	All Other	822,930	43,460	43,460	(37,714)
(various)	(various)	Self-Gov'd Special Districts (summary)			0	0
MPA	500	Mojave Desert AQMD (all funds)			0	0
NFY	870	S A N B A G (all funds)	1,609	85	85	(93)
NGJ	875	Inland Library System (all funds)			0	0
NHY	890	LAFCO			0	0
NIA	900	County Law Library			0	0
PAB	RET	Board of Retirement - Admin (all funds)			0	0
SQE	SSV	SA San Sevaine RDA - Tax Inc 80% (all funds)			0	0
		Totals	7,759,113	409,769	409,769	(405,482)



HUMAN RESOURCES

AAA HRD/UNI

STATEMENT OF FUNCTION

Human Resources assists departments in acquiring, developing, and maintaining an effective workforce. Human Resources maintains County employee records, conducts salary and job classification studies, and offers personnel management and employee recruitment services. Human Resources also administers the Employee Health and Wellness program, the Employee Benefits program, the Employee Management and Compensation System (EMACS), and unemployment claims.

The Civil Service Commission regulates the employee appeals process, making final decisions on employee disciplinary actions and grievances. The Commission also investigates personnel operations and conditions of employment.

The Employee Relations Panel reviews matters concerning employee-employer relationships which include employee representation in elections, appeals on position classifications, investigation of grievances and unfair labor practices, and other special investigations.

DESCRIPTION OF COSTS

The costs allocated include:

- (1) Current Expenditures:
 - Salaries and employee benefits, services and supplies (net of abatements and encumbered amounts), interest on leased/purchased equipment, interfund charges, and payments on prior-year encumbrances;
- (2) Computer Software Depreciation Expense:
 - Straight-line method over 36 months of the acquisition cost of computer software;
 - Equipment Use Allowance:
 - 6.67% of the acquisition cost of capitalized equipment;
- (3) Space Use Allowance:
 - 2% of building acquisition costs; and
- (4) Unbilled Utilities Costs.

Miscellaneous revenue, if any, is deducted from the above costs to determine the Net Allocable amount.

The allowable costs are distributed among all functions based on actual costs, and then allocated to all benefiting entities as follows:

- (1) Civil Service Commission number of employees covered;
- (2) EMACS Team number of payroll warrants;
- (3) Employee Benefits number of employees covered;
- (4) Personnel Services number of employees served;
- (5) Unemployment Insurance costs actual cost of unemployment claims.

Revenues and program reimbursements for services provided by Human Resources are credited against the applicable entity's share of allowable costs.

Human Resources

1st Allocation

Details	Source Section	Amount
costs		
Current Expenditures	4	16,236,771
Computer Software Depreciation & Equipment Use	5	1,546
Space Use	7	50,510
Utilities	8	93,344
TOTAL ALLOCABLE		16,382,172
REVENUE		
Miscellaneous Revenue		42
		42
NET ALLOCABLE		16,382,131

Allocation to Function

	Actual	Dist. of 1st Alloc. to Function	Less: Unallocated	Less: Program
Function	Expenditures	1.0090	Costs	Reimbursemen
Civil Service Commission	272,009	274,462	0	114,325
Commuter Services	795,390	802,563	802,563	0
EMACS Team	1,721,240	1,736,764	0	0
Employee Benefits	4,320,353	4,359,318	0	3,594,265
HRD Admin. Support - OCH	119,587	119,587	119,587	0
Personnel Services	5,808,617	5,861,004	0	291,143
Unemployment Insurance	3,199,576	3,228,433	0	0
TOTALS	16,236,771	16,382,131	922,150	3,999,733

Human Resources

2nd Allocation

Fund	Dept	Description	Amount
AAA	ANE	Architecture & Engineering	0
AAA	ATX	Auditor-Controller/Treasurer/Tax Collector	69,178
AAA	CAO/FAB	County Administrative Office	21,520
AAA	CCL	County Counsel	308,063
AAA	FMC	Facilities Management - Custodial	(3,985)
AAA	FMG	Facilities Management - Grounds	(3,920)
AAA	FMM	Facilities Management - Maintenance	(8,417)
AAA	HRD/UNI	Human Resources	46,148
AAA	PUR	Purchasing	4,411
AAA	RPR/RNT	Real Estate Services/Rent	0
AAA	SDD	IS - Systems Application Development	422,534
TOTAL ALLOCABLE		855,532	

Allocation to Function

	Dist. of 2nd Alloc.		
Allowed 1st	to Function	Allowed 2nd	
Allocation	0.0531	Allocation	Base Used In Allocating to Benefiting Budget Units
160,137	14,439	14,439	No. of CSC Covered Emps.
0	42,221	0	Not Allocated
1,736,764	91,367	91,367	No. of Payroll Warrants
765,053	229,333	229,333	No. of Emps. Covered
0	0	0	Not Allocated
5,569,861	308,333	308,333	No. of Emps. Served
3,228,433	169,840	169,840	UI Costs
11,460,247	855,532	813,311	

			Civil Serv	vice Comm	Employee Benefits		
			Base:	Allocation:	Base:	Allocation:	
und	Dept		No. of CSC Covered Emps.	Base x 9.7743	No. of Emps. Covered	Base x 39.4666	
Central S	Support Servic	e Units					
AAA	ANE	Architecture & Engineering	17	171	17	689	
AAA	ATX	Auditor-Controller/Treasurer/Tax Collector	261	2,551	264	10,430	
AAA	CAO/FAB	County Administrative Office	25	247	27	1,057	
AAA	CCL	County Counsel	76	739	83	3,285	
\AA	FMC	Facilities Management - Custodial	42	413	42	1,666	
AAA	FMG	Facilities Management - Grounds	4	42	4	169	
\AA	FMM	Facilities Management - Maintenance	58	569	58	2,297	
AAA	HRD/UNI	Human Resources	105	1,025	105	4,138	
AAA	PUR	Purchasing	16	155	16	626	
AAA	RPR/RNT	Real Estate Services/Rent	23	224	23	906	
AAA	SDD	IS - Systems Application Development	89	870	89	3,520	
Operatin	_						
nternal S	Service Funds						
AG	PUR	Printing Services	14	134	14	542	
AJ	(various)	IS - Computer Operations	115	1,126	116	4,586	
AM	(various)	IS - Telecommunication Services	87	845	87	3,411	
AV	PUR	Surplus Property & Storage Operations	2	20	2	79	
ΑY	PUR	Mail/Courier Services	25	240	25	969	
BA	VHS	Fleet Management - Motor Pool	3	29	3	118	
BP	RMG	Risk Management (all funds)	55	536	55	2,165	
СВ	VHS	Fleet Management - Garage	69	677	70	2,746	
nterpris	se Funds						
EΑΑ	SWM	PW - Solid Waste Management (all funds)	76	747	76	3,018	
AD	MCR	Arrowhead Regional Medical Center (all funds)	2,292	22,404	2,997	118,286	
ieneral l	Fund Operatin	g Units					
AA	APT	Airports (all funds)	19	186	19	750	
AA	ASR	Assessor/Recorder/County Clerk	211	2,060	211	8,326	
AΑ	AWM	Agriculture/Weights & Measures (all funds)	58	564	59	2,345	
AA	BDF	Board of Supervisors (all funds)	5	49	44	1,722	
AA	CBD	Clerk of the Board	10	97	13	506	

EMAC	S Team	Perso	nnel Svcs	Unempl	oyment Ins		
Base:	Allocation:	Base:	Allocation:	Base:	Allocation:		
No. of Payroll Warrants	Base x 3.5398	No. of Emps. Served	Base x 287.6409	UI Costs	Base x 1.1809	Credits	Total
458	1,621	17	5,022				7,503
6,864	24,297	264	76,015	33,079	39,064	84,500	67,857
703	2,488	27	7,700				11,492
2,164	7,660	83	23,940				35,625
1,075	3,805	42	12,141	15,460	18,257		36,282
112	396	4	1,234	8,494	10,031		11,872
1,492	5,281	58	16,741	13,050	15,411		40,299
2,807	9,936	105	30,159	753	889		46,148
415	1,469	16	4,559	5,850	6,908		13,717
597	2,113	23	6,604				9,848
2,319		89	25,655			54,314	(16,061)
359 3,010	10,655	14 116	3,949 33,421	,	4.5.1-	121,768	5,896 (71,981)
2,274	8,050	87	24,861	1,370	1,618	45,168	(6,384)
52	184	2	575				858
613	2,170	25	7,059				10,437
78	276	3	863				1,287
1,435	5,080	55	15,777			73,164	(49,606)
1,812	6,414	70	20,014				29,852
1,987	7,034	76	21,993				32,792
75,876	268,587	2,997	862,094	185,250	218,767	634,000	856,138
496	1,756	19	5,465	12,639	14,926		23,082
5,507	19,494	211	60,681	5,254	6,205	63,592	33,173
1,483	5,250	59	17,092				25,250
1,178	4,170	44	12,547	44,764	52,863		71,350

			Civil Ser	vice Comm	Employee Benefit		
			Base:	Allocation:	Base:	Allocation:	
Fund	Dept		No. of CSC Covered Emps.	Base x 9.7743	No. of Emps. Covered	Base x 39.4666	
AAA	CCM	County Museum (all funds)	21	207	29	1,154	
AAA	CCP	Regional Parks (all funds)	82	798	129	5,066	
AAA	CCS	PH - California Children's Services	151	1,477	151	5,963	
AAA	CTN	CTC - Court Judicial Benefits					
AAA	DAT	District Attorney (all funds)	466	4,553	470	18,566	
AAA	DCS	Child Support Services	408	3,986	408	16,104	
AAA	DPA	Human Services Admin Claim (all funds)	3,975	38,850	4,552	179,638	
AAA	EDF	Economic Development Function (all funds)	27	262	30	1,188	
AAA	EMC	PH - Indigent Ambulance					
AAA	FLP	CTC - Drug Court Programs					
AAA	GJY	Grand Jury					
AAA	HCC	Health Administration	2	20	2	79	
AAA	IDC	Indigent Defense					
AAA	JPL	Capital Facilities Leases					
AAA	LIT	Litigation Proceeds and Uses					
AAA	LNJ	Law and Justice Group (all funds)	1	10	1	39	
AAA	LUS	Land Use Services Department (all funds)	87	851	99	3,919	
AAA	MLH	Behavioral Health (all funds)	740	7,233	783	30,899	
AAA	OCH	HR - Ctr for Emp Hith & Wellness	9	86	11	440	
AAA	PBD	Public Defender	204	1,998	220	8,681	
AAA	PGD	Public Guardian - Conservator	18	176	18	710	
AAA	PHL	Public Health	631	6,168	642	25,333	
AAA	PRB	Probation - Admin, Corr & Det (all funds)	1,122	10,963	1,130	44,582	
AAA	ROV	Registrar of Voters	22	218	37	1,477	
AAA	SCL	County Schools					
AAA	SHR	Sheriff/Coroner/Public Administrator (all funds)	3,042	29,741	3,344	132,023	
AAA	SVR	PW - Surveyor (all funds)	27	262	27	1,058	
AAA	TRC	CTC - Trial Court Funding					
AAA	VAF	Veterans Affairs	18	176	18	710	
Other Ope	rating Units						
(various)	(various)	Brd-Gov'd Special Districts (summary)	88	856	164	6,463	
AAF	OOA	Aging and Adult Services (all funds)	36	352	76	2,999	
CJV	CIP	Capital Improvement Funds (all funds)					
FPD	106	SBC Fire Protection District (all funds)	527	5,132	869	34,281	
RFZ	097	Flood Control District (all zones)	137	1,338	144	5,668	

		oyment Ins	Unemplo	nnel Svcs	Persor	S Team	EMAC
		Allocation:	Base:	Allocation:	Base:	Allocation:	Base:
Total	Credits	Base x 1.1809	UI Costs	Base x 287.6409	No. of Emps. Served	Base x 3.5398	No. of Payroll Varrants
32,877		20,383	17,260	8,408	29	2,726	770
74,556		19,993	16,930	36,919	129	11,780	3,328
75,142		10,674	9,039	43,457	151	13,572	3,834
0							
190,654	24,832	13,817	11,700	135,312	470	43,239	12,215
128,640	131,400	85,441	72,351	117,369	408	37,140	10,492
1,289,460	1,192,648	540,493	457,685	1,309,241	4,552	413,886	116,923
(11,942)	24,832			8,661	30	2,779	785
0							
7						7	2
0							
861				575	2	188	53
0							
0							
0							
429				288	1	92	26
85,860		43,518	36,851	28,566	99	9,005	2,544
96,046	385,400	146,068	123,689	225,200	783	72,046	20,353
4,756				3,207	11	1,023	289
128,203	24,832	58,948	49,917	63,269	220	20,138	5,689
11,296		3,555	3,010	5,178	18	1,678	474
236,092	143,600	104,934	88,857	184,631	642	58,626	16,562
421,968	165,800	103,904	87,985	324,925	1,130	103,394	29,209
18,581		1,493	1,264	10,764	37	4,630	1,308
0							
1,376,362	165,800	128,316	108,657	962,213	3,344	289,868	81,888
15,230		3,720	3,150	7,712	27	2,478	700
0							
7,724				5,178	18	1,660	469
67,442		233	197	47,104	164	12,786	3,612
42,149		10,010	8,476	21,861	76	6,927	1,957
0							
73,315	278,400	2,808	2,378	249,848	869	59,646	16,850
(19,465)	91,300	10,243	8,674	41,311	144	13,274	3,750

			Civil Ser	vice Comm	Employ	ee Benefits
			Base:	Allocation:	Base:	Allocation:
Fund	Dept		No. of CSC Covered Emps.	Base x 9.7743	No. of Emps. Covered	Base x 39.4666
RHH	498	IHSS Public Authority			20	785
RRC	903	Children & Families First Commission			25	972
RSC	HPS	Preschool Services	59	577	628	24,787
SAA	TRA	Transportation (all funds)	287	2,809	314	12,397
SAC	JOB	Workforce Development (all funds)	91	889	107	4,214
SAP	CLB	County Library (all funds)	231	2,261	231	9,127
SCJ	CAO	Courthouse Temp Construction				
SCM	CAO	Criminal Justice Temp Const				
SFH	CAO	Disaster Recovery Fund				
SMI	ICM	Inland Cnties Emrgncy Mdcl Agnt (ICEMA)	16	156	21	830
STD	905	Authority for the Handicapped				
All Other						
(various)	(various)	All Other	54	525	61	2,415
(various)	(various)	Self-Gov'd Special Districts (summary)				
MPA	500	Mojave Desert AQMD (all funds)				
NFY	870	S A N B A G (all funds)	44	431	48	1,896
NGJ	875	Inland Library System (all funds)			1	39
NHY	890	LAFCO	4	39	5	197
NIA	900	County Law Library				
PAB	RET	Board of Retirement - Admin (all funds)	2	18	51	2,002
SQE	SSV	SA San Sevaine RDA - Tax Inc 80% (all funds)				
		Totals	16,386	160,137	19,385	765,053

		loyment Ins	Unempl	nnel Svcs	Persor	S Team	EMACS
		Allocation:	Base:	Allocation:	Base:	Allocation:	Base:
Total	Credits	Base x 1.1809	UI Costs	Base x 287.6409	No. of Emps. Served	Base x 3.5398	No. of Payroll Varrants
11,148		8,519	7,214			1,844	521
41,180		30,879	26,148	7,082	25	2,248	635
1,420,715	86,800	1,246,988	1,055,940	180,650	628	54,513	15,400
262,494		128,432	108,755	90,354	314	28,503	8,052
82,582		36,941	31,281	30,711	107	9,827	2,776
139,525		40,513	34,306	66,523	231	21,101	5,961
0							
0							
0							
19,079		10,097	8,550	6,052	21	1,943	549
0							
58,739		32,574	27,583	17,601	61	5,625	1,589
10,078						10,078	2,847
0							
20,563				13,818	48	4,418	1,248
132						92	26
2,135				1,438	5	460	130
0							
21,274				14,592	51	4,662	1,317
4						4	1
7,668,097	3,792,150	3,228,433	2.733.810	5,569,861	19 364	1,736,764	490 637

			Civil Ser	vice Comm	Employee Benefits		
			Base:	Allocation:	Base:	Allocation	
Fund	Dept		No. of CSC Covered Emps.	Base x 0.9216	No. of Emps. Covered	Base x 12.2930	
Central S	Support Servic	e Units					
AAA	ANE	Architecture & Engineering					
AAA	ATX	Auditor-Controller/Treasurer/Tax Collector					
AAA	CAO/FAB	County Administrative Office					
AAA	CCL	County Counsel					
AAA	FMC	Facilities Management - Custodial					
AAA	FMG	Facilities Management - Grounds					
AAA	FMM	Facilities Management - Maintenance					
AAA	HRD/UNI	Human Resources					
AAA	PUR	Purchasing					
AAA	RPR/RNT	Real Estate Services/Rent					
AAA	SDD	IS - Systems Application Development					
Operating	g Units						
Internal S	Service Funds						
IAG	PUR	Printing Services	14	13	14	169	
IAJ	(various)	IS - Computer Operations	115	106	116	1,428	
IAM	(various)	IS - Telecommunication Services	87	80	87	1,062	
IAV	PUR	Surplus Property & Storage Operations	2	2	2	25	
IAY	PUR	Mail/Courier Services	25	23	25	302	
IBA	VHS	Fleet Management - Motor Pool	3	3	3	37	
IBP	RMG	Risk Management (all funds)	55	51	55	674	
ICB	VHS	Fleet Management - Garage	69	64	70	855	
Enterpris	e Funds						
EAA	SWM	PW - Solid Waste Management (all funds)	76	70	76	940	
EAD	MCR	Arrowhead Regional Medical Center (all funds)	2,292	2,112	2,997	36,844	
General I	Fund Operatin	g Units					
AAA	APT	Airports (all funds)	19	18	19	234	
AAA	ASR	Assessor/Recorder/County Clerk	211	194	211	2,593	
AAA	AWM	Agriculture/Weights & Measures (all funds)	58	53	59	730	
AAA	BDF	Board of Supervisors (all funds)	5	5	44	536	
AAA	CBD	Clerk of the Board	10	9	13	157	

EMACS	Team	Person	nnel Svcs	Unempl	oyment Ins		
Base:	Allocation:	Base:	Allocation:	Base:	Allocation:		
No. of Payroll Varrants	Base x 0.1937	No. of Emps. Served	Base x 16.5462	UI Costs	Base x 0.0639	Total	Total Allocation
						0	7,503
						0	67,857
						0	11,492
						0	35,625
						0	36,282
						0	11,872
						0	40,299
						0	46,148
						0	13,717
						0	9,848
						0	(16,061)
359 3,010	70 583	14 116	227 1,923			478 4,040	6,374 (67,941)
3,010 2,274	583 441	116 87	1,923	1,370	88	4,040 3,100	(67,941)
52	10	2	33	1,010	00	70	927
613	119	25	406			849	11,286
78	15	3	50			104	1,391
1,435	278	55	908			1,910	(47,696)
1,812	351	70	1,151			2,422	32,273
.,			,,			_,	,
	385	76	1,265			2,660	35,452
1,987	000						
1,987 75,876	14,699	2,997	49,591	185,250	11,841	115,087	971,225
75,876	14,699	2,997	49,591				
75,876 496	14,699 96	2,997	49,591 314	12,639	808	1,469	24,552
75,876 496 5,507	14,699 96 1,067	2,997 19 211	49,591 314 3,491			1,469 7,681	24,552 40,853
75,876 496	14,699 96	2,997	49,591 314	12,639	808	1,469	24,552

			Civil Ser	vice Comm	Employe	e Benefits
			Base:	Allocation:	Base:	Allocation:
und	Dept		No. of CSC Covered Emps.	Base x 0.9216	No. of Emps. Covered	Base x 12.2930
AAA	CCM	County Museum (all funds)	21	20	29	359
AAA	CCP	Regional Parks (all funds)	82	75	129	1,578
AAA	CCS	PH - California Children's Services	151	139	151	1,857
AAA	CTN	CTC - Court Judicial Benefits				
AAA	DAT	District Attorney (all funds)	466	429	470	5,783
AAA	DCS	Child Support Services	408	376	408	5,016
AAA	DPA	Human Services Admin Claim (all funds)	3,975	3,663	4,552	55,953
AAA	EDF	Economic Development Function (all funds)	27	25	30	370
AAA	EMC	PH - Indigent Ambulance				
AAA	FLP	CTC - Drug Court Programs				
AAA	GJY	Grand Jury				
AAA	HCC	Health Administration	2	2	2	25
AAA	IDC	Indigent Defense				
AAA	JPL	Capital Facilities Leases				
AAA	LIT	Litigation Proceeds and Uses				
NAA	LNJ	Law and Justice Group (all funds)	1	1	1	12
AAA	LUS	Land Use Services Department (all funds)	87	80	99	1,221
NAA	MLH	Behavioral Health (all funds)	740	682	783	9,624
AAA	OCH	HR - Ctr for Emp Hith & Wellness	9	8	11	137
AAA	PBD	Public Defender	204	188	220	2,704
AAA	PGD	Public Guardian - Conservator	18	17	18	221
AAA	PHL	Public Health	631	582	642	7,891
AAA	PRB	Probation - Admin, Corr & Det (all funds)	1,122	1,034	1,130	13,886
AAA	ROV	Registrar of Voters	22	21	37	460
AAA	SCL	County Schools				
NΑΑ	SHR	Sheriff/Coroner/Public Administrator (all funds)	3,042	2,804	3,344	41,122
AAA	SVR	PW - Surveyor (all funds)	27	25	27	330
AAA	TRC	CTC - Trial Court Funding				
AAA	VAF	Veterans Affairs	18	17	18	221
ther Ope	rating Units					
various)	(various)	Brd-Gov'd Special Districts (summary)	88	81	164	2,013
AAF	OOA	Aging and Adult Services (all funds)	36	33	76	934
CJV	CIP	Capital Improvement Funds (all funds)				
PD	106	SBC Fire Protection District (all funds)	527	484	869	10,678
RFZ	097	Flood Control District (all zones)	137	126	144	1,766

		oyment Ins	Unemplo	nnel Svcs	Person	EMACS Team	
		Allocation:	Base:	Allocation:	Base:	Allocation:	Base:
Total Allocation	Total	Base x 0.0639	UI Costs	Base x 16.5462	No. of Emps. Served	Base x 0.1937	No. of Payroll Warrants
34,992	2,115	1,103	17,260	484	29	149	770
80,060	5,504	1,082	16,930	2,124	129	645	3,328
80,959	5,817	578	9,039	2,500	151	743	3,834
0	0						
207,764	17,110	748	11,700	7,784	470	2,366	12,215
147,440	18,801	4,625	72,351	6,752	408	2,033	10,492
1,476,294	186,835	29,255	457,685	75,312	4,552	22,651	116,923
(10,897)	1,045			498	30	152	785
0	0						
7	0						2
0	0						
931	70			33	2	10	53
0	0						
0	0						
0	0						
464	35			17	1	5	26
91,653	5,793	2,355	36,851	1,643	99	493	2,544
131,156	35,110	7,906	123,689	12,954	783	3,943	20,353
5,142	386			184	11	56	289
139,027	10,825	3,191	49,917	3,640	220	1,102	5,689
12,116	820	192	3,010	298	18	92	474
264,073	27,981	5,680	88,857	10,621	642	3,208	16,562
466,862	44,893	5,624	87,985	18,691	1,130	5,659	29,209
20,015	1,434	81	1,264	619	37	253	1,308
0	0						
1,498,448	122,086	6,945	108,657	55,350	3,344	15,864	81,888
16,364	1,135	201	3,150	444	27	136	700
0	0						
8,351	627			298	18	91	469
72,957	5,516	13	197	2,710	164	700	3,612
45,295	3,146	542	8,476	1,258	76	379	1,957
0	0						
102,265	28,950	152	2,378	14,372	869	3,264	16,850
(13,916)	5,549	554	8,674	2,376	144	726	3,750

			Civil Ser	vice Comm	Employe	e Benefits
			Base:	Allocation:	Base:	Allocation:
Fund	Dept		No. of CSC Covered Emps.	Base x 0.9216	No. of Emps. Covered	Base x 12.2930
RHH	498	IHSS Public Authority			20	244
RRC	903	Children & Families First Commission			25	303
RSC	HPS	Preschool Services	59	54	628	7,721
SAA	TRA	Transportation (all funds)	287	265	314	3,861
SAC	JOB	Workforce Development (all funds)	91	84	107	1,313
SAP	CLB	County Library (all funds)	231	213	231	2,843
SCJ	CAO	Courthouse Temp Construction				
SCM	CAO	Criminal Justice Temp Const				
SFH	CAO	Disaster Recovery Fund				
SMI	ICM	Inland Cnties Emrgncy Mdcl Agnt (ICEMA)	16	15	21	259
STD	905	Authority for the Handicapped				
All Other						
(various)	(various)	All Other	54	49	61	752
(various)	(various)	Self-Gov'd Special Districts (summary)				
MPA	500	Mojave Desert AQMD (all funds)				
NFY	870	S A N B A G (all funds)	44	41	48	591
NGJ	875	Inland Library System (all funds)			1	12
NHY	890	LAFCO	4	4	5	61
NIA	900	County Law Library				
PAB	RET	Board of Retirement - Admin (all funds)	2	2	51	624
SQE	SSV	SA San Sevaine RDA - Tax Inc 80% (all funds)				
		Totals	15,670	14,439	18,657	229,333

Human Resources AAA-HRD/UNI (2nd Allocation)

		Unemployment Ins		nel Svcs	Person	Team	EMACS
		Allocation:	Base:	Allocation:	Base:	Allocation:	Base:
Total Allocation	Total	Base x 0.0639	UI Costs	Base x 16.5462	No. of Emps. Served	Base x 0.1937	No. of Payroll Warrants
11,954	806	461	7,214			101	521
43,684	2,504	1,671	26,148	407	25	123	635
1,509,359	88,644	67,494	1,055,940	10,392	628	2,983	15,400
280,329	17,835	6,951	108,755	5,197	314	1,560	8,052
88,282	5,700	1,999	31,281	1,767	107	538	2,776
149,755	10,230	2,193	34,306	3,827	231	1,155	5,961
0	0						
0	0						
0	0						
20,353	1,274	547	8,550	348	21	106	549
0	0						
62,624	3,885	1,763	27,583	1,012	61	308	1,589
10,629	552					552	2,847
0	0						
22,231	1,668			795	48	242	1,248
149	17					5	26
2,308	173			83	5	25	130
0	0						
22,994	1,720			839	51	255	1,317
4	0						1
8,481,408	813,311	169,840	2,657,124	308,333	18,636	91,367	471,631



PURCHASING

AAA PUR

STATEMENT OF FUNCTION

Purchasing serves as the central procurement point for equipment, services and supplies required by County departments and Board-governed special districts. Purchasing is also responsible for the storage, redistribution, and disposal of surplus equipment and supplies.

DESCRIPTION OF COSTS

The costs allocated include:

- (1) Current Expenditures:
 Salaries and employee benefits, services and supplies (net of abatements and encumbered amounts), interest on leased/purchased equipment, interfund charges, and payments on prior-year encumbrances:
- (2) Computer Software Depreciation Expense:
 Straight-line method over 36 months of the acquisition cost of computer software;
 Equipment Use Allowance:
 6.67% of the acquisition cost of capitalized equipment;
- (3) Space Use Allowance:2% of building acquisition costs; and
- (4) Unbilled Utilities Costs.

Miscellaneous revenue, if any, is deducted from the above costs to determine the Net Allocable amount.

The allowable costs are allocated to all benefiting entities based on the total number of purchase requisitions and resulting purchase orders processed for each entity.

Revenues and program reimbursements for services provided by Purchasing are credited against the applicable entity's share of allowable costs.

Purchasing

1st Allocation

Details	Source Section	Amount
COSTS		
Current Expenditures	4	2,355,758
Computer Software Depreciation & Equipment Use	5	1,819
Space Use	7	10,863
Utilities	8	15,806
TOTAL ALLOCABLE		2,384,246
REVENUE		
Miscellaneous Revenue		33
		33
NET ALLOCABLE		2,384,213

Allocation to Function

Function	Actual Expenditures	Dist. of 1st Alloc. to Function 1.0121	Less: Unallocated Costs	Less: Program Reimbursement
Purchasing Services	2,355,758	2,384,213	0	780,538
TOTALS	2,355,758	2,384,213	0	780,538

Purchasing

2nd Allocation

Fund	Dept	Description	Amount
AAA	ANE	Architecture & Engineering	0
AAA	ATX	Auditor-Controller/Treasurer/Tax Collector	53,920
AAA	CAO/FAB	County Administrative Office	3,253
AAA	CCL	County Counsel	38,974
AAA	FMC	Facilities Management - Custodial	(798)
AAA	FMG	Facilities Management - Grounds	(663)
AAA	FMM	Facilities Management - Maintenance	(1,638)
AAA	HRD/UNI	Human Resources	13,717
AAA	PUR	Purchasing	4,010
AAA	RPR/RNT	Real Estate Services/Rent	0
AAA	SDD	IS - Systems Application Development	201,655
TOTAL ALLOCABLE			312,429

Allocation to Function

	Dist. of 2nd Alloc.		
Allowed 1st	to Function	Allowed 2nd	
Allocation	0.1326	Allocation	Base Used In Allocating to Benefiting Budget Units
1,603,675	312,429	312,429	No. of Purch.Trans.
1,603,675	312,429	312,429	

Purchasing AAA-PUR (1st Allocation)

			Purchasir	ng Services		
			Base:	Allocation:		
Fund	Dept		No. of Purch.Trans	Base x 100.2422	Credits	Total
Central S	Support Servic	e Units				
AAA	ANE	Architecture & Engineering				0
AAA	ATX	Auditor-Controller/Treasurer/Tax Collector	414	41,500		41,500
AAA	CAO/FAB	County Administrative Office	82	8,220		8,220
AAA	CCL	County Counsel	48	4,812		4,812
AAA	FMC	Facilities Management - Custodial	17	1,724		1,724
AAA	FMG	Facilities Management - Grounds	73	7,330		7,330
AAA	FMM	Facilities Management - Maintenance	72	7,185		7,185
AAA	HRD/UNI	Human Resources	44	4,411		4,411
AAA	PUR	Purchasing	40	4,010		4,010
AAA	RPR/RNT	Real Estate Services/Rent	30	3,007		3,007
AAA	SDD	IS - Systems Application Development	112	11,227		11,227
Operating	g Units Service Funds					
IAG	PUR	Printing Services	106	10,626		10,626
IAJ	(various)	IS - Computer Operations	738	73,979		73,979
IAM	(various)	IS - Telecommunication Services	826	82,800		82,800
IAV	PUR	Surplus Property & Storage Operations	0_0	02,000		0
IAY	PUR	Mail/Courier Services	14	1,403		1,403
IBA	VHS	Fleet Management - Motor Pool	186	18,645		18,645
IBP	RMG	Risk Management (all funds)	70	7,017		7,017
ICB	VHS	Fleet Management - Garage	80	8,019		8,019
Enterpris	se Funds					
EAA	SWM	PW - Solid Waste Management (all funds)	128	12,831		12,831
EAD	MCR	Arrowhead Regional Medical Center (all funds)	2,010	201,487		201,487
General I	Fund Operatin	g Units				
AAA	APT	Airports (all funds)	36	3,609		3,609
AAA	ASR	Assessor/Recorder/County Clerk	364	36,488		36,488
AAA	AWM	Agriculture/Weights & Measures (all funds)	62	6,215		6,215
AAA	BDF	Board of Supervisors (all funds)				0
AAA	CBD	Clerk of the Board	6	601		601

Purchasing AAA-PUR (1st Allocation)

	Purchasing Services							
			Base:	Allocation:				
			No. of	Base x				
Fund	Dept		Purch.Trans	100.2422	Credits	Total		
AAA	CCM	County Museum (all funds)				0		
AAA	CCP	Regional Parks (all funds)	290	29,070		29,070		
AAA	CCS	PH - California Children's Services	46	4,611		4,611		
AAA	CTN	CTC - Court Judicial Benefits				0		
AAA	DAT	District Attorney (all funds)	134	13,432		13,432		
AAA	DCS	Child Support Services	68	6,816		6,816		
AAA	DPA	Human Services Admin Claim (all funds)	1,252	125,503		125,503		
AAA	EDF	Economic Development Function (all funds)	122	12,230		12,230		
AAA	EMC	PH - Indigent Ambulance				0		
AAA	FLP	CTC - Drug Court Programs				0		
AAA	GJY	Grand Jury	4	401		401		
AAA	HCC	Health Administration				0		
AAA	IDC	Indigent Defense	22	2,205		2,205		
AAA	JPL	Capital Facilities Leases	4	401		401		
AAA	LIT	Litigation Proceeds and Uses	30	3,007		3,007		
AAA	LNJ	Law and Justice Group (all funds)				0		
AAA	LUS	Land Use Services Department (all funds)	74	7,418		7,418		
AAA	MLH	Behavioral Health (all funds)	464	46,512		46,512		
AAA	OCH	HR - Ctr for Emp Hith & Wellness	6	601		601		
AAA	PBD	Public Defender	152	15,237		15,237		
AAA	PGD	Public Guardian - Conservator				0		
AAA	PHL	Public Health	698	69,969		69,969		
AAA	PRB	Probation - Admin, Corr & Det (all funds)	396	39,696		39,696		
AAA	ROV	Registrar of Voters	134	13,432		13,432		
AAA	SCL	County Schools				0		
AAA	SHR	Sheriff/Coroner/Public Administrator (all funds)	2,658	266,444		266,444		
AAA	SVR	PW - Surveyor (all funds)	8	802		802		
AAA	TRC	CTC - Trial Court Funding				0		
AAA	VAF	Veterans Affairs	18	1,804		1,804		
Other Ope	rating Units							
(various)	(various)	Brd-Gov'd Special Districts (summary)	262	26,263		26,263		
AAF	OOA	Aging and Adult Services (all funds)				0		
CJV	CIP	Capital Improvement Funds (all funds)	750	75,182		75,182		
FPD	106	SBC Fire Protection District (all funds)	1,032	103,450		103,450		
RFZ	097	Flood Control District (all zones)	470	47,114		47,114		

Purchasing AAA-PUR (1st Allocation)

		Purchasing Services				
			Base:	Allocation:		
- und	Dept		No. of Purch.Trans	Base x 100.2422	Credits	Total
RHH	498	IHSS Public Authority				(
RRC	903	Children & Families First Commission				(
RSC	HPS	Preschool Services	184	18,445		18,445
SAA	TRA	Transportation (all funds)	410	41,099		41,099
SAC	JOB	Workforce Development (all funds)	264	26,464		26,464
SAP	CLB	County Library (all funds)	234	23,457		23,45
SCJ	CAO	Courthouse Temp Construction				(
SCM	CAO	Criminal Justice Temp Const				(
FH	CAO	Disaster Recovery Fund				(
SMI	ICM	Inland Cnties Emrgncy Mdcl Agnt (ICEMA)	192	19,247		19,247
STD	905	Authority for the Handicapped				(
II Other						
various)	(various)	All Other	46	4,611		4,61
various)	(various)	Self-Gov'd Special Districts (summary)				(
/IPA	500	Mojave Desert AQMD (all funds)				(
IFY	870	S A N B A G (all funds)				(
IGJ	875	Inland Library System (all funds)				(
IHY	890	LAFCO				(
IIA	900	County Law Library				(
PAB	RET	Board of Retirement - Admin (all funds)				(
SQE	SSV	SA San Sevaine RDA - Tax Inc 80% (all funds)	16	1,604		1,604
		Totals	15,998	1,603,675		1,603,67

Purchasing AAA-PUR (2nd Allocation)

			Purchasir	ng Services		
			Base:	Allocation:		
			No. of	Base x		Total
Fund	Dept		Purch.Trans.	20.7374	Total	Allocation
Central S	upport Servic	e Units				
AAA	ANE	Architecture & Engineering			0	0
AAA	ATX	Auditor-Controller/Treasurer/Tax Collector			0	41,500
AAA	CAO/FAB	County Administrative Office			0	8,220
AAA	CCL	County Counsel			0	4,812
AAA	FMC	Facilities Management - Custodial			0	1,724
AAA	FMG	Facilities Management - Grounds			0	7,330
AAA	FMM	Facilities Management - Maintenance			0	7,185
AAA	HRD/UNI	Human Resources			0	4,411
AAA	PUR	Purchasing			0	4,010
AAA	RPR/RNT	Real Estate Services/Rent			0	3,007
AAA	SDD	IS - Systems Application Development			0	11,227
Operating	Units					
Internal S	ervice Funds					
IAG	PUR	Printing Services	106	2,198	2,198	12,824
IAJ	(various)	IS - Computer Operations	738	15,304	15,304	89,283
IAM	(various)	IS - Telecommunication Services	826	17,129	17,129	99,929
IAV	PUR	Surplus Property & Storage Operations			0	0
IAY	PUR	Mail/Courier Services	14	290	290	1,694
IBA	VHS	Fleet Management - Motor Pool	186	3,857	3,857	22,502
IBP	RMG	Risk Management (all funds)	70	1,452	1,452	8,469
ICB	VHS	Fleet Management - Garage	80	1,659	1,659	9,678
Enterprise	e Funds					
EAA	SWM	PW - Solid Waste Management (all funds)	128	2,654	2,654	15,485
EAD	MCR	Arrowhead Regional Medical Center (all funds)	2,010	41,682	41,682	243,169
General F	und Operatin	g Units				
AAA	APT	Airports (all funds)	36	747	747	4,355
AAA	ASR	Assessor/Recorder/County Clerk	364	7,548	7,548	44,037
AAA	AWM	Agriculture/Weights & Measures (all funds)	62	1,286	1,286	7,501
AAA	BDF	Board of Supervisors (all funds)			0	0
AAA	CBD	Clerk of the Board	6	124	124	726

Purchasing AAA-PUR (2nd Allocation)

			Purchasii	ng Services		
			Base:	Allocation:		
			No. of	Base x		Total
Fund	Dept		Purch.Trans	20.7374	Total	Allocation
AAA	CCM	County Museum (all funds)			0	0
AAA	CCP	Regional Parks (all funds)	290	6,014	6,014	35,084
AAA	CCS	PH - California Children's Services	46	954	954	5,565
AAA	CTN	CTC - Court Judicial Benefits			0	0
AAA	DAT	District Attorney (all funds)	134	2,779	2,779	16,211
AAA	DCS	Child Support Services	68	1,410	1,410	8,227
AAA	DPA	Human Services Admin Claim (all funds)	1,252	25,963	25,963	151,466
AAA	EDF	Economic Development Function (all funds)	122	2,530	2,530	14,760
AAA	EMC	PH - Indigent Ambulance			0	0
AAA	FLP	CTC - Drug Court Programs			0	0
AAA	GJY	Grand Jury	4	83	83	484
AAA	HCC	Health Administration			0	0
AAA	IDC	Indigent Defense	22	456	456	2,662
AAA	JPL	Capital Facilities Leases	4	83	83	484
AAA	LIT	Litigation Proceeds and Uses	30	622	622	3,629
AAA	LNJ	Law and Justice Group (all funds)			0	0
AAA	LUS	Land Use Services Department (all funds)	74	1,535	1,535	8,952
AAA	MLH	Behavioral Health (all funds)	464	9,622	9,622	56,135
AAA	OCH	HR - Ctr for Emp Hith & Wellness	6	124	124	726
AAA	PBD	Public Defender	152	3,152	3,152	18,389
AAA	PGD	Public Guardian - Conservator			0	0
AAA	PHL	Public Health	698	14,475	14,475	84,444
AAA	PRB	Probation - Admin, Corr & Det (all funds)	396	8,212	8,212	47,908
AAA	ROV	Registrar of Voters	134	2,779	2,779	16,211
AAA	SCL	County Schools			0	0
AAA	SHR	Sheriff/Coroner/Public Administrator (all funds)	2,658	55,120	55,120	321,564
AAA	SVR	PW - Surveyor (all funds)	8	166	166	968
AAA	TRC	CTC - Trial Court Funding			0	0
AAA	VAF	Veterans Affairs	18	373	373	2,178
Other Ope	rating Units					
(various)	(various)	Brd-Gov'd Special Districts (summary)	262	5,433	5,433	31,697
AAF	OOA	Aging and Adult Services (all funds)			0	0
CJV	CIP	Capital Improvement Funds (all funds)	750	15,553	15,553	90,735
FPD	106	SBC Fire Protection District (all funds)	1,032	21,401	21,401	124,851
RFZ	097	Flood Control District (all zones)	470	9,747	9,747	56,860

Purchasing AAA-PUR (2nd Allocation)

			Purchasir	ng Services		
			Base:	Allocation:		
Fund	Dept		No. of Purch.Trans.	Base x 20.7374	Total	Total Allocation
RHH	498	IHSS Public Authority			0	0
RRC	903	Children & Families First Commission			0	0
RSC	HPS	Preschool Services	184	3,816	3,816	22,260
SAA	TRA	Transportation (all funds)	410	8,502	8,502	49,602
SAC	JOB	Workforce Development (all funds)	264	5,475	5,475	31,939
SAP	CLB	County Library (all funds)	234	4,853	4,853	28,309
SCJ	CAO	Courthouse Temp Construction			0	0
SCM	CAO	Criminal Justice Temp Const			0	0
SFH	CAO	Disaster Recovery Fund			0	0
SMI	ICM	Inland Cnties Emrgncy Mdcl Agnt (ICEMA)	192	3,982	3,982	23,228
STD	905	Authority for the Handicapped			0	0
All Other						
(various)	(various)	All Other	46	954	954	5,565
(various)	(various)	Self-Gov'd Special Districts (summary)			0	0
MPA	500	Mojave Desert AQMD (all funds)			0	0
NFY	870	S A N B A G (all funds)			0	0
NGJ	875	Inland Library System (all funds)			0	0
NHY	890	LAFCO			0	0
NIA	900	County Law Library			0	0
PAB	RET	Board of Retirement - Admin (all funds)			0	0
SQE	SSV	SA San Sevaine RDA - Tax Inc 80% (all funds)	16	332	332	1,936
		Totals	15,066	312,429	312,429	1,916,105



REAL ESTATE SERVICES

AAA RPR/RNT

STATEMENT OF FUNCTION

Real Estate Services is responsible for managing real property rented and purchased for County projects and facilities. Services include appraisals, acquisitions and relocation assistance. Real Estate Services negotiates and recommends land leases, rentals, sales and purchases, and disposes of all real property deemed to be surplus.

DESCRIPTION OF COSTS

The costs allocated include:

- (1) Current Expenditures:
 Salaries and employee benefits, services and supplies (net of abatements and encumbered amounts), interest on leased/purchased equipment, interfund charges, and payments on prior-year encumbrances;
- (2) Computer Software Depreciation Expense:
 Straight-line method over 36 months of the acquisition cost of computer software;
 Equipment Use Allowance:
 6.67% of the acquisition cost of capitalized equipment;
- (3) Space Use Allowance: 2% of building acquisition costs; and
- (4) Unbilled Utilities Costs.

Miscellaneous revenue, if any, is deducted from the above costs to determine the Net Allocable amount.

The allowable costs are allocated to all benefiting entities based on job costs. Real Estate Services job costs are charged to specific job numbers, and then to the benefiting entities.

Revenues and program reimbursements for services provided by Real Estate Services are credited against the applicable entity's share of allowable costs.

Real Estate Services/Rent

1st Allocation

Details	Source Section	Amount
COSTS		
Current Expenditures	4	3,389,564
Space Use	7	33,322
Utilities	8	27,753
TOTAL ALLOCABLE		3,450,639
REVENUE		
Miscellaneous Revenue		49
		49
NET ALLOCABLE		3,450,590

Allocation to Function

Function	Actual Expenditures	Dist. of 1st Alloc. to Function 1.0180	Less: Unallocated Costs	Less: Program Reimbursement
Real Estate Services	3,389,564	3,450,590	0	1,206,702
TOTALS	3,389,564	3,450,590	0	1,206,702

Real Estate Services/Rent

2nd Allocation

Fund	Dept	Description	Amount
AAA	ANE	Architecture & Engineering	0
AAA	ATX	Auditor-Controller/Treasurer/Tax Collector	33,873
AAA	CAO/FAB	County Administrative Office	4,713
AAA	CCL	County Counsel	38,472
AAA	FMC	Facilities Management - Custodial	(13,836)
AAA	FMG	Facilities Management - Grounds	(33,677)
AAA	FMM	Facilities Management - Maintenance	(53,977)
AAA	HRD/UNI	Human Resources	9,848
AAA	PUR	Purchasing	3,007
AAA	RPR/RNT	Real Estate Services/Rent	18,480
AAA	SDD	IS - Systems Application Development	28,716
TOTAL ALLOCABLE		35,618	

Allocation to Function

Allowed 1st Allocation	Dist. of 2nd Alloc. to Function 0.0105	Allowed 2nd Allocation	Base Used In Allocating to Benefiting Budget Units
2,243,888	35,618	35,618	Job Costs
2,243,888	35,618	35,618	

Real Estate Services/Rent AAA-RPR/RNT (1st Allocation)

			Real Esta	te Services		
			Base:	Allocation:		
			Job Costs	Base x		
Fund	Dept			1.8142	Credits	Total
Central S	Support Servic	e Units				
AAA	ANE	Architecture & Engineering				0
AAA	ATX	Auditor-Controller/Treasurer/Tax Collector				0
AAA	CAO/FAB	County Administrative Office	43,152	78,286	43,173	35,113
AAA	CCL	County Counsel	246	446	246	200
AAA	FMC	Facilities Management - Custodial				0
AAA	FMG	Facilities Management - Grounds				0
AAA	FMM	Facilities Management - Maintenance				0
AAA	HRD/UNI	Human Resources				0
AAA	PUR	Purchasing				0
AAA	RPR/RNT	Real Estate Services/Rent	24,990	45,335	26,855	18,480
AAA	SDD	IS - Systems Application Development				0
Operating	g Units					
Internal S	Service Funds					
IAG	PUR	Printing Services				0
IAJ	(various)	IS - Computer Operations				0
IAM	(various)	IS - Telecommunication Services	32,820	59,542	32,104	27,438
IAV	PUR	Surplus Property & Storage Operations				0
IAY	PUR	Mail/Courier Services				0
IBA	VHS	Fleet Management - Motor Pool				0
IBP	RMG	Risk Management (all funds)				0
ICB	VHS	Fleet Management - Garage				0
Enterpris	se Funds					
EAA	SWM	PW - Solid Waste Management (all funds)	26,096	47,343	25,994	21,349
EAD	MCR	Arrowhead Regional Medical Center (all funds)	615	1,116	410	706
General I	Fund Operatin	g Units				
AAA	APT	Airports (all funds)	195,878	355,355	196,903	158,452
AAA	ASR	Assessor/Recorder/County Clerk	328	595	(226)	821
AAA	AWM	Agriculture/Weights & Measures (all funds)				0
AAA	BDF	Board of Supervisors (all funds)				0

Real Estate Services/Rent AAA-RPR/RNT (1st Allocation)

	Real Estate			ate Services		
			Base:	Allocation:		
			Job Costs	Base x		
Fund	Dept			1.8142	Credits	Total
AAA	ССМ	County Museum (all funds)	5,494	9,967	5,556	4,411
AAA	CCP	Regional Parks (all funds)	6,417	11,641	6,396	5,245
AAA	CCS	PH - California Children's Services				0
AAA	CTN	CTC - Court Judicial Benefits				0
AAA	DAT	District Attorney (all funds)				0
AAA	DCS	Child Support Services	3,362	6,099	2,778	3,321
AAA	DPA	Human Services Admin Claim (all funds)			(2,491)	2,491
AAA	EDF	Economic Development Function (all funds)	6,478	11,752	6,642	5,110
AAA	EMC	PH - Indigent Ambulance				0
AAA	FLP	CTC - Drug Court Programs				0
AAA	GJY	Grand Jury				0
AAA	HCC	Health Administration				0
AAA	IDC	Indigent Defense				0
AAA	JPL	Capital Facilities Leases				0
AAA	LIT	Litigation Proceeds and Uses				0
AAA	LNJ	Law and Justice Group (all funds)				0
AAA	LUS	Land Use Services Department (all funds)	5,822	10,562	328	10,234
AAA	MLH	Behavioral Health (all funds)	10,086	18,298	10,086	8,212
AAA	OCH	HR - Ctr for Emp Hith & Wellness				0
AAA	PBD	Public Defender			(31)	31
AAA	PGD	Public Guardian - Conservator				0
AAA	PHL	Public Health	4,654	8,442	4,387	4,055
AAA	PRB	Probation - Admin, Corr & Det (all funds)	6,150	11,157	6,150	5,007
AAA	ROV	Registrar of Voters				0
AAA	SCL	County Schools				0
AAA	SHR	Sheriff/Coroner/Public Administrator (all funds)	32,635	59,207	32,974	26,233
AAA	SVR	PW - Surveyor (all funds)				0
AAA	TRC	CTC - Trial Court Funding				0
AAA	VAF	Veterans Affairs				0
Other Ope	rating Units					
(various)	(various)	Brd-Gov'd Special Districts (summary)	69,559	126,187	72,058	54,129
AAF	OOA	Aging and Adult Services (all funds)				0
CJV	CIP	Capital Improvement Funds (all funds)	28,147	51,063	28,690	22,373
FPD	106	SBC Fire Protection District (all funds)	14,124	25,624	14,391	11,233
RFZ	097	Flood Control District (all zones)	263,876	478,716	262,164	216,552

Real Estate Services/Rent AAA-RPR/RNT (1st Allocation)

		Real Estate Services				
			Base:	Allocation:		
Fund	Dept		Job Costs	Base x 1.8142	Credits	Total
RHH	498	IHSS Public Authority				0
RRC	903	Children & Families First Commission	4,797	8,703	4,900	3,803
RSC	HPS	Preschool Services	17,958	32,579	18,184	14,395
SAA	TRA	Transportation (all funds)	299,854	543,985	300,294	243,691
SAC	JOB	Workforce Development (all funds)	9,492	17,219	9,471	7,748
SAP	CLB	County Library (all funds)	14,678	26,628	14,442	12,186
SCJ	CAO	Courthouse Temp Construction				0
SCM	CAO	Criminal Justice Temp Const				0
SFH	CAO	Disaster Recovery Fund				0
SMI	ICM	Inland Cnties Emrgncy Mdcl Agnt (ICEMA)	2,378	4,314	2,378	1,936
STD	905	Authority for the Handicapped				0
All Other						
(various)	(various)	All Other	88,130	159,882	133,218	26,664
(various)	(various)	Self-Gov'd Special Districts (summary)			75	(75
MPA	500	Mojave Desert AQMD (all funds)				0
NFY	870	S A N B A G (all funds)	18,655	33,843	19,046	14,797
NGJ	875	Inland Library System (all funds)				0
VHY	890	LAFCO				0
AIV	900	County Law Library				0
PAB	RET	Board of Retirement - Admin (all funds)				0
SQE	SSV	SA San Sevaine RDA - Tax Inc 80% (all funds)				0
		Totals	1,236,871	2,243,888	1,277,545	966,343

Real Estate Services/Rent AAA-RPR/RNT (2nd Allocation)

			Real Esta	te Services		
			Base:	Allocation:		
			Job Costs	Base x		Total
Fund	Dept			0.0305	Total	Allocation
Central S	upport Servic	e Units				
AAA	ANE	Architecture & Engineering			0	0
AAA	ATX	Auditor-Controller/Treasurer/Tax Collector			0	0
AAA	CAO/FAB	County Administrative Office			0	35,113
AAA	CCL	County Counsel			0	200
AAA	FMC	Facilities Management - Custodial			0	0
AAA	FMG	Facilities Management - Grounds			0	0
AAA	FMM	Facilities Management - Maintenance			0	0
AAA	HRD/UNI	Human Resources			0	0
AAA	PUR	Purchasing			0	0
AAA	RPR/RNT	Real Estate Services/Rent			0	18,480
AAA	SDD	IS - Systems Application Development			0	0
Operating	g Units					
Internal S	ervice Funds					
IAG	PUR	Printing Services			0	0
IAJ	(various)	IS - Computer Operations			0	0
IAM	(various)	IS - Telecommunication Services	32,820	1,000	1,000	28,438
IAV	PUR	Surplus Property & Storage Operations			0	0
IAY	PUR	Mail/Courier Services			0	0
IBA	VHS	Fleet Management - Motor Pool			0	0
IBP	RMG	Risk Management (all funds)			0	0
ICB	VHS	Fleet Management - Garage			0	0
Enterpris	e Funds					
EAA	SWM	PW - Solid Waste Management (all funds)	26,096	795	795	22,145
EAD	MCR	Arrowhead Regional Medical Center (all funds)	615	19	19	724
General F	und Operatin	g Units				
AAA	APT	Airports (all funds)	195,878	5,971	5,971	164,423
AAA	ASR	Assessor/Recorder/County Clerk	328	10	10	831
AAA	AWM	Agriculture/Weights & Measures (all funds)			0	0
AAA	BDF	Board of Supervisors (all funds)			0	0
AAA	CBD	Clerk of the Board			0	0

Real Estate Services/Rent AAA-RPR/RNT (2nd Allocation)

			Real Esta	ate Services		
			Base:	Allocation:		
			Job Costs	Base x		Total
Fund	Dept			0.0305	Total	Allocation
AAA	CCM	County Museum (all funds)	5,494	167	167	4,579
AAA	CCP	Regional Parks (all funds)	6,417	196	196	5,440
AAA	CCS	PH - California Children's Services			0	0
AAA	CTN	CTC - Court Judicial Benefits			0	0
AAA	DAT	District Attorney (all funds)			0	0
AAA	DCS	Child Support Services	3,362	102	102	3,424
AAA	DPA	Human Services Admin Claim (all funds)			0	2,491
AAA	EDF	Economic Development Function (all funds)	6,478	197	197	5,308
AAA	EMC	PH - Indigent Ambulance			0	0
AAA	FLP	CTC - Drug Court Programs			0	0
AAA	GJY	Grand Jury			0	0
AAA	HCC	Health Administration			0	0
AAA	IDC	Indigent Defense			0	0
AAA	JPL	Capital Facilities Leases			0	0
AAA	LIT	Litigation Proceeds and Uses			0	0
AAA	LNJ	Law and Justice Group (all funds)			0	0
AAA	LUS	Land Use Services Department (all funds)	5,822	177	177	10,412
AAA	MLH	Behavioral Health (all funds)	10,086	307	307	8,519
AAA	OCH	HR - Ctr for Emp Hith & Wellness			0	0
AAA	PBD	Public Defender			0	31
AAA	PGD	Public Guardian - Conservator			0	0
AAA	PHL	Public Health	4,654	142	142	4,197
AAA	PRB	Probation - Admin, Corr & Det (all funds)	6,150	187	187	5,195
AAA	ROV	Registrar of Voters			0	0
AAA	SCL	County Schools			0	0
AAA	SHR	Sheriff/Coroner/Public Administrator (all funds)	32,635	995	995	27,228
AAA	SVR	PW - Surveyor (all funds)			0	0
AAA	TRC	CTC - Trial Court Funding			0	0
AAA	VAF	Veterans Affairs			0	0
Other Ope	rating Units					
(various)	(various)	Brd-Gov'd Special Districts (summary)	69,559	2,120	2,120	56,250
AAF	OOA	Aging and Adult Services (all funds)			0	0
CJV	CIP	Capital Improvement Funds (all funds)	28,147	858	858	23,231
FPD	106	SBC Fire Protection District (all funds)	14,124	431	431	11,664
RFZ	097	Flood Control District (all zones)	263,876	8,044	8,044	224,596

Real Estate Services/Rent AAA-RPR/RNT (2nd Allocation)

			Real Esta	ate Services		
			Base:	Allocation:		
Fund	Dept		Job Costs	Base x 0.0305	Total	Total Allocation
RHH	498	IHSS Public Authority			0	0
RRC	903	Children & Families First Commission	4,797	146	146	3,949
RSC	HPS	Preschool Services	17,958	547	547	14,942
SAA	TRA	Transportation (all funds)	299,854	9,140	9,140	252,832
SAC	JOB	Workforce Development (all funds)	9,492	289	289	8,038
SAP	CLB	County Library (all funds)	14,678	447	447	12,634
SCJ	CAO	Courthouse Temp Construction			0	0
SCM	CAO	Criminal Justice Temp Const			0	0
SFH	CAO	Disaster Recovery Fund			0	0
SMI	ICM	Inland Cnties Emrgncy Mdcl Agnt (ICEMA)	2,378	72	72	2,009
STD	905	Authority for the Handicapped			0	0
All Other						
(various)	(various)	All Other	88,130	2,686	2,686	29,350
(various)	(various)	Self-Gov'd Special Districts (summary)			0	(75)
MPA	500	Mojave Desert AQMD (all funds)			0	0
NFY	870	S A N B A G (all funds)	18,655	569	569	15,366
NGJ	875	Inland Library System (all funds)			0	0
NHY	890	LAFCO			0	0
NIA	900	County Law Library			0	0
PAB	RET	Board of Retirement - Admin (all funds)			0	0
SQE	SSV	SA San Sevaine RDA - Tax Inc 80% (all funds)			0	0
		Totals	1,168,483	35,618	35,618	1,001,961



INFORMATION SERVICES - SYSTEMS DEVELOPMENT

AAA SDD

STATEMENT OF FUNCTION

Information Services - Systems Development Division is responsible for analyzing, studying, developing, and implementing automated systems to provide improved financial, management, and statistical information. Systems Development also performs maintenance and modifications to new and ongoing computer systems.

DESCRIPTION OF COSTS

The costs allocated include:

(4)

- (1) Current Expenditures:
 - Salaries and employee benefits, services and supplies (net of abatements and encumbered amounts), interest on leased/purchased equipment, interfund charges, and payments on prior-year encumbrances;
- (2) Computer Software Depreciation Expense:
 - Straight-line method over 36 months of the acquisition cost of computer software;
 - Equipment Use Allowance:
 - 6.67% of the acquisition cost of capitalized equipment;
- (3) Space Use Allowance:2% of building acquisition costs; and
 - Unbilled Utilities Costs.

Miscellaneous revenue, if any, is deducted from the above costs to determine the Net Allocable amount.

The allowable costs are distributed to Systems Development functions based on each function's actual costs. The function's costs are then allocated to benefiting entities as follows:

- (1) Countywide Technology number of employees;
- (2) GIS Services direct charges;
- (3) Systems Development Services actual service hours.

For services in which cost is allocated, revenues and program reimbursements are credited against the applicable entity's share of allowable costs.

IS - Systems Application Development

1st Allocation

Details	Source Section	Amoun
costs		
Current Expenditures	4	14,425,701
Computer Software Depreciation & Equipment Use	5	9,948
Space Use	7	3,402
Utilities	8	9,310
TOTAL ALLOCABLE		14,448,360
NET ALLOCABLE		14,448,360

Allocation to Function

Function	Actual Expenditures	Dist. of 1st Alloc. to Function 1.0016	Less: Unallocated Costs	Less: Program Reimbursement
Countywide Technology	1,998,309	2,001,488	421,519	2,597
GIS Services - Direct Charges	182,613	182,613	0	0
Systems Development Services	12,244,779	12,264,259	0	0
TOTALS	14,425,701	14,448,360	421,519	2,597

IS - Systems Application Development

2nd Allocation

Fund	Dept	Description	Amount
AAA	ANE	Architecture & Engineering	0
AAA	ATX	Auditor-Controller/Treasurer/Tax Collector	23,952
AAA	CAO/FAB	County Administrative Office	18,306
AAA	CCL	County Counsel	109,407
AAA	FMC	Facilities Management - Custodial	(2,301)
AAA	FMG	Facilities Management - Grounds	(2,046)
AAA	FMM	Facilities Management - Maintenance	(6,078)
AAA	HRD/UNI	Human Resources	(16,061)
AAA	PUR	Purchasing	11,227
AAA	RPR/RNT	Real Estate Services/Rent	0
AAA	SDD	IS - Systems Application Development	2,131,814
TOTAL ALLOCABLE		2,268,221	

Allocation to Function

	Dist. of 2nd Alloc.			
Allowed 1st	to Function	Allowed 2nd		
Allocation	0.1572	Allocation	Base Used In Allocating to Benefiting Budget Un	
1,577,373	314,204	314,204	No. of Emps. Covered	
182,613	28,713	28,713	Direct Charge	
12,264,259	1,925,305	1,925,305	SDD Actual Hours	
14,024,245	2,268,221	2,268,221		

			Countyw	wide Tech	
			Base:	Allocation:	
Fund	Dept		No.of Emps. Covered	Base x 81.3673	
Central S	Support Servic	e Units			
AAA	ANE	Architecture & Engineering	17	1,421	
AAA	ATX	Auditor-Controller/Treasurer/Tax Collector	264	21,503	
AAA	CAO/FAB	County Administrative Office	27	2,178	
AAA	CCL	County Counsel	83	6,772	
AAA	FMC	Facilities Management - Custodial	42	3,435	
AAA	FMG	Facilities Management - Grounds	4	349	
AAA	FMM	Facilities Management - Maintenance	58	4,736	
AAA	HRD/UNI	Human Resources	105	8,531	
AAA	PUR	Purchasing	16	1,290	
AAA	RPR/RNT	Real Estate Services/Rent	23	1,868	
AAA	SDD	IS - Systems Application Development	89	7,257	
Operatin	_				
	Service Funds				
AG	PUR	Printing Services	14	1,117	
AJ	(various)	IS - Computer Operations	116	9,454	
AM	(various)	IS - Telecommunication Services	87	7,033	
AV	PUR	Surplus Property & Storage Operations	2	163	
AY	PUR	Mail/Courier Services	25	1,997	
BA	VHS	Fleet Management - Motor Pool	3	244	
IBP	RMG	Risk Management (all funds)	55	4,463	
СВ	VHS	Fleet Management - Garage	70	5,662	
Enterpris	se Funds				
EAA	SWM	PW - Solid Waste Management (all funds)	76	6,221	
EAD	MCR	Arrowhead Regional Medical Center (all funds)	2,997	243,868	
General	Fund Operatin	g Units			
AAA	APT	Airports (all funds)	19	1,546	
AAA	ASR	Assessor/Recorder/County Clerk	211	17,165	
AAA	AWM	Agriculture/Weights & Measures (all funds)	59	4,835	
AAA	BDF	Board of Supervisors (all funds)	44	3,549	
AAA	CBD	Clerk of the Board	13	1,042	

	Dev Svcs			
Base:	Allocation:			
SDD Actual Hours	Base x 82.6919	Direct Charges	Credits	Total
4 000	407 400		50 700	50.040
1,300	107,499	7 700	52,702	56,218
19,485	1,611,271	7,788	209,445	1,431,117
4,650	384,496		(24,189)	410,864
24	1,943		1,851	6,864
1,656	136,962			140,396
170	14,048			14,397
2,293	189,640		3,737	190,638
5,078	419,930		5,927	422,534
2,587	213,944		13,579	201,655
614	50,793	144	24,090	28,716
25,665	2,122,253	2,304		2,131,814
2	165		299	984
9,345	772,759		887,683	(105,469)
17,168	1,419,641	2,788	1,426,604	2,858
30	2,481	•	2,201	442
64	5,334		6,452	878
42	3,473		(795)	4,512
91	7,525		9,201	2,787
1,913	158,190	819	176,284	(11,614)
,	,		,	, , ,
379	31,332	2,548	35,957	4,144
4,227	349,518		394,163	199,222
66	5,458		4,401	2,603
8,353	690,725	7,500	427,103	288,287
52	4,300		4,733	4,402
		144	144	3,549
2,207	182,517		26,288	157,272

			Countyw	ride Tech
			Base:	Allocation:
Fund	Dept		No.of Emps. Covered	Base x 81.3673
AAA	CCM	County Museum (all funds)	29	2,378
AAA	CCP	Regional Parks (all funds)	129	10,443
AAA	ccs	PH - California Children's Services	151	12,293
AAA	CTN	CTC - Court Judicial Benefits		
AAA	DAT	District Attorney (all funds)	470	38,277
AAA	DCS	Child Support Services	408	33,201
AAA	DPA	Human Services Admin Claim (all funds)	4,552	370,356
AAA	EDF	Economic Development Function (all funds)	30	2,450
AAA	EMC	PH - Indigent Ambulance		
AAA	FLP	CTC - Drug Court Programs		
AAA	GJY	Grand Jury		
AAA	HCC	Health Administration	2	163
AAA	IDC	Indigent Defense		
AAA	JPL	Capital Facilities Leases		
AAA	LIT	Litigation Proceeds and Uses		
AAA	LNJ	Law and Justice Group (all funds)	1	81
AAA	LUS	Land Use Services Department (all funds)	99	8,081
AAA	MLH	Behavioral Health (all funds)	783	63,704
AAA	OCH	HR - Ctr for Emp Hith & Wellness	11	907
AAA	PBD	Public Defender	220	17,898
AAA	PGD	Public Guardian - Conservator	18	1,465
AAA	PHL	Public Health	642	52,228
AAA	PRB	Probation - Admin, Corr & Det (all funds)	1,130	91,914
AAA	ROV	Registrar of Voters	37	3,045
AAA	SCL	County Schools		
AAA	SHR	Sheriff/Coroner/Public Administrator (all funds)	3,344	272,189
AAA	SVR	PW - Surveyor (all funds)	27	2,181
AAA	TRC	CTC - Trial Court Funding		
AAA	VAF	Veterans Affairs	18	1,465
Other Ope	erating Units			
(various)	(various)	Brd-Gov'd Special Districts (summary)	164	13,325
AAF	OOA	Aging and Adult Services (all funds)	76	6,184
CJV	CIP	Capital Improvement Funds (all funds)		
FPD	106	SBC Fire Protection District (all funds)	869	70,676
RFZ	097	Flood Control District (all zones)	144	11,686

	Dev Svcs				
Base:	Allocation:				
SDD Actual Hours	Base x 82.6919	Direct Charges	Credits	Total	
52	4,300			6,678	
		216	216	10,443	
				12,293	
				0	
1,107	91,540			129,817	
894	73,927		62,670	44,458	
13,873	1,147,163	10,500	1,307,071	220,948	
321	26,619	21,652	41,224	9,496	
				0	
				0	
16	1,323		1,600	(277)	
				163	
				0	
				0	
				0	
				81	
3,082	254,865	16,292	13,328	265,909	
5,128	424,064	3,135	444,222	46,682	
57	4,734		5,452	189	
1,009	83,457		81,405	19,949	
33	2,729			4,193	
1,032	85,359	72	88,418	49,241	
272	22,534	120	9,023	105,545	
1,763	145,764	10,500	85,511	73,798	
		106	106	0	
8,188	677,060	18,000	410,317	556,932	
158	13,045	2,500	40,210	(22,484)	
				0	
7	554			2,019	
363	30,017	13,939	49,122	8,159	
				6,184	
				0	
166	13,768		11,560	72,885	
186	15,381	13,000	29,206	10,861	

			Countywide Tech		
			Base:	Allocation:	
Fund Dept	Dept		No.of Emps. Covered	Base x 81.3673	
RHH	498	IHSS Public Authority	20	1,618	
RRC	903	Children & Families First Commission	25	2,003	
RSC	HPS	Preschool Services	628	51,102	
SAA	TRA	Transportation (all funds)	314	25,559	
SAC	JOB	Workforce Development (all funds)	107	8,688	
SAP	CLB	County Library (all funds)	231	18,818	
SCJ	CAO	Courthouse Temp Construction			
SCM	CAO	Criminal Justice Temp Const			
SFH	CAO	Disaster Recovery Fund			
SMI	ICM	Inland Cnties Emrgncy Mdcl Agnt (ICEMA)	21	1,712	
STD	905	Authority for the Handicapped			
All Other					
(various)	(various)	All Other	62	5,060	
(various)	(various)	Self-Gov'd Special Districts (summary)			
MPA	500	Mojave Desert AQMD (all funds)			
NFY	870	S A N B A G (all funds)	48	3,909	
NGJ	875	Inland Library System (all funds)	1	81	
NHY	890	LAFCO	5	407	
NIA	900	County Law Library			
PAB	RET	Board of Retirement - Admin (all funds)	51	4,128	
SQE	SSV	SA San Sevaine RDA - Tax Inc 80% (all funds)			
		Totals	19,386	1,577,373	

Systems	Dev Svcs				
Base:	Allocation:				
SDD Actual Hours	Base x 82.6919	Direct Charges	Credits	Total	
				1,618	
124	10,212		12,908	(692)	
				51,102	
1,341	110,910	13,000	127,489	21,981	
				8,688	
116	9,551		14,364	14,005	
				0	
				0	
				0	
4	331	72	571	1,544	
				0	
1,439	119,014	24,974	131,416	17,632	
•	•	,	,	0	
				0	
				3,909	
				81	
100	8,269	10,500	20,999	(1,823)	
				0	
				4,128	
19	1,571		1,100	471	
148,311	12,264,259	182,613	6,677,368	7,346,877	

			Countywide Tech		
			Base:	Allocation:	
Fund Dept			No.of Emps. Covered	Base x 16.8415	
Central S	Support Servic	e Units			
AAA	ANE	Architecture & Engineering			
AAA	ATX	Auditor-Controller/Treasurer/Tax Collector			
AAA	CAO/FAB	County Administrative Office			
AAA	CCL	County Counsel			
AAA	FMC	Facilities Management - Custodial			
AAA	FMG	Facilities Management - Grounds			
AAA	FMM	Facilities Management - Maintenance			
AAA	HRD/UNI	Human Resources			
AAA	PUR	Purchasing			
AAA	RPR/RNT	Real Estate Services/Rent			
AAA	SDD	IS - Systems Application Development			
Operatin	g Units				
Internal S	Service Funds				
IAG	PUR	Printing Services	14	231	
IAJ	(various)	IS - Computer Operations	116	1,957	
IAM	(various)	IS - Telecommunication Services	87	1,456	
IAV	PUR	Surplus Property & Storage Operations	2	34	
IAY	PUR	Mail/Courier Services	25	413	
IBA	VHS	Fleet Management - Motor Pool	3	51	
IBP	RMG	Risk Management (all funds)	55	924	
ICB	VHS	Fleet Management - Garage	70	1,172	
Enterpris	e Funds				
EAA	SWM	PW - Solid Waste Management (all funds)	76	1,288	
EAD	MCR	Arrowhead Regional Medical Center (all funds)	2,997	50,476	
General I	Fund Operatin	g Units			
AAA	APT	Airports (all funds)	19	320	
AAA	ASR	Assessor/Recorder/County Clerk	211	3,553	
AAA	AWM	Agriculture/Weights & Measures (all funds)	59	1,001	
AAA	BDF	Board of Supervisors (all funds)	44	735	
AAA	CBD	Clerk of the Board	13	216	

	Dev Svcs			
Base: SDD	Allocation: Base x			
Actual Hours	22.7066	Direct Charges	Total	Total Allocation
			0	56,218
			0	1,431,117
			0	410,864
			0	6,864
			0	140,396
			0	14,397
			0	190,638
			0	422,534
			0	201,655
			0	28,716
			0	2,131,814
2	45		277	1,260
9,345	212,195		214,151	108,682
17,168	389,824	438	391,718	394,576
30	681		715	1,157
64	1,465		1,878	2,756
42	954		1,004	5,516
91	2,066		2,990	5,777
1,913	43,438	129	44,738	33,124
379	8,604	401	10,292	14,436
4,227	95,975		146,451	345,674
.,	33,0.3		7.3,3	3.0,0
66	1,499		1,819	4,421
8,353	189,668	1,179	194,401	482,688
52	1,181		2,181	6,583
		23	757	4,307
2,207	50,118		50,334	207,606

			Countyw	ide Tech	
			Base:	Allocation:	
Fund	Dept		No.of Emps. Covered	Base x 16.8415	
AAA	CCM	County Museum (all funds)	29	492	
AAA	CCP	Regional Parks (all funds)	129	2,162	
AAA	CCS	PH - California Children's Services	151	2,544	
AAA	CTN	CTC - Court Judicial Benefits			
AAA	DAT	District Attorney (all funds)	470	7,923	
AAA	DCS	Child Support Services	408	6,872	
AAA	DPA	Human Services Admin Claim (all funds)	4,552	76,656	
AAA	EDF	Economic Development Function (all funds)	30	507	
AAA	EMC	PH - Indigent Ambulance			
AAA	FLP	CTC - Drug Court Programs			
AAA	GJY	Grand Jury			
AAA	HCC	Health Administration	2	34	
AAA	IDC	Indigent Defense			
AAA	JPL	Capital Facilities Leases			
AAA	LIT	Litigation Proceeds and Uses			
AAA	LNJ	Law and Justice Group (all funds)	1	17	
AAA	LUS	Land Use Services Department (all funds)	99	1,673	
AAA	MLH	Behavioral Health (all funds)	783	13,186	
AAA	OCH	HR - Ctr for Emp Hith & Wellness	11	188	
AAA	PBD	Public Defender	220	3,704	
AAA	PGD	Public Guardian - Conservator	18	303	
AAA	PHL	Public Health	642	10,810	
AAA	PRB	Probation - Admin, Corr & Det (all funds)	1,130	19,024	
AAA	ROV	Registrar of Voters	37	630	
AAA	SCL	County Schools			
AAA	SHR	Sheriff/Coroner/Public Administrator (all funds)	3,344	56,338	
AAA	SVR	PW - Surveyor (all funds)	27	452	
AAA	TRC	CTC - Trial Court Funding			
AAA	VAF	Veterans Affairs	18	303	
Other Ope	erating Units				
(various)	(various)	Brd-Gov'd Special Districts (summary)	164	2,758	
AAF	OOA	Aging and Adult Services (all funds)	76	1,280	
CJV	CIP	Capital Improvement Funds (all funds)			
FPD	106	SBC Fire Protection District (all funds)	869	14,629	
RFZ	097	Flood Control District (all zones)	144	2,419	

Systems	Dev Svcs				
Base:	Allocation:				
SDD Actual Hours	Base x 22.7066	Direct Charges	Total	Total Allocation	
52	1,181		1,673	8,351	
		34	2,196	12,639	
			2,544	14,837	
			0	0	
1,107	25,136		33,059	162,876	
894	20,300		27,172	71,629	
13,873	315,003	1,651	393,311	614,259	
321	7,309	3,404	11,221	20,717	
			0	0	
			0	0	
16	363		363	86	
			34	196	
			0	0	
			0	0	
			0	0	
			17	98	
3,082	69,984	2,562	74,218	340,127	
5,128	116,445	493	130,124	176,805	
57	1,300		1,488	1,677	
1,009	22,917		26,621	46,570	
33	749		1,052	5,246	
1,032	23,439	11	34,260	83,501	
272	6,188	19	25,231	130,776	
1,763	40,026	1,651	42,307	116,105	
		17	17	17	
8,188	185,916	2,830	245,084	802,017	
158	3,582	393	4,427	(18,057)	
			0	0	
7	152		455	2,474	
				·	
363	8,243	2,192	13,192	21,351	
			1,280	7,464	
			0	0	
166	3,781		18,409	91,294	
186	4,223	2,044	8,686	19,547	


			Countyw	ide Tech
			Base:	Allocation:
Fund Dept	Dept		No.of Emps. Covered	Base x 16.8415
RHH	498	IHSS Public Authority	20	335
RRC	903	Children & Families First Commission	25	415
RSC	HPS	Preschool Services	628	10,577
SAA	TRA	Transportation (all funds)	314	5,290
SAC	JOB	Workforce Development (all funds)	107	1,798
SAP	CLB	County Library (all funds)	231	3,895
SCJ	CAO	Courthouse Temp Construction		
SCM	CAO	Criminal Justice Temp Const		
SFH	CAO	Disaster Recovery Fund		
SMI	ICM	Inland Cnties Emrgncy Mdcl Agnt (ICEMA)	21	354
STD	905	Authority for the Handicapped		
All Other				
(various)	(various)	All Other	62	1,047
(various)	(various)	Self-Gov'd Special Districts (summary)		
MPA	500	Mojave Desert AQMD (all funds)		
NFY	870	S A N B A G (all funds)	48	809
NGJ	875	Inland Library System (all funds)	1	17
NHY	890	LAFCO	5	84
NIA	900	County Law Library		
PAB	RET	Board of Retirement - Admin (all funds)	51	854
SQE	SSV	SA San Sevaine RDA - Tax Inc 80% (all funds)		
		Totals	18,658	314,204

Systems Development AAA-SDD (2nd Allocation)

Base:	Dev Svcs Allocation:				
SDD Actual Hours	Base x 22.7066	Direct Charges	Total	Total Allocation	
			335	1,952	
124	2,804		3,219	2,527	
			10,577	61,679	
1,341	30,455	2,044	37,790	59,770	
			1,798	10,486	
116	2,623		6,518	20,522	
			0	0	
			0	0	
			0	0	
4	91	11	456	2,000	
			0	0	
1,439	32,681	3,927	37,655	55,287	
,	,	,	0	0	
			0	0	
			809	4,718	
			17	98	
100	2,271	1,651	4,006	2,183	
			0	0	
			854	4,982	
19	431		431	903	
04 700	1,925,305	27,104	2,266,612	9,613,489	















APPENDIX

COST ESTIMATION ALLOWANCE

The following schedules are used to determine the expected increases/decreases in service unit expenditures during the current fiscal year, and offset those amounts by expected increases/decreases in receipts for the same fiscal year. The resulting net adjustment is allocated from all service units to operating units to estimate each operating unit's FY 2014-2015 claimable costs. The FY 2013-2014 budget figures and FY 2012-2013 actual amounts have been used in this analysis.

Cost estimation schedules are:

Section-page

20-02	Summary of Cost Estimation Allowances - final schedule of adjustments allocated to operating units.
20-08	Summary of Cost Estimation Allowances Allocated To Service Units - first allocation of service unit adjustments to other service units.
20-10	Service Unit Cost Estimation Allowances - schedule of adjustments to service unit computed by comparing budget and actual expenditures/receipts.

COSTS AL	LOCATE	D ТО	Arch. & Eng. AAA-ANE	Auditor - Controller AAA-ATX	County Admin. Office AAA- CAO/FAB	County Counsel AAA-CCL	Fac. Mgmt Custodial AAA-FMC
Operating Un	its						
Internal Servi	ce Funds						
IAG	PUR	Printing Services	0	3,236	1,155	0	861
IAJ	(various)	IS - Computer Operations	0	8,331	9,771	0	4,508
IAM	(various)	IS - Telecommunication Services	0	8,343	7,268	21	2,630
IAV	PUR	Surplus Property & Storage Operations	0	1,656	168	0	844
IAY	PUR	Mail/Courier Services	0	2,041	2,064	0	434
IBA	VHS	Fleet Management - Motor Pool	0	3,346	252	1,164	86
IBP	RMG	Risk Management (all funds)	0	25,141	4,613	268,798	1,273
ICB	VHS	Fleet Management - Garage	0	7,442	5,851	0	194
Operating Un	its						
Enterprise Fu	ınds						
EAA	SWM	PW - Solid Waste Management (all funds)	0	8,644	6,430	57,893	2,703
EAD	MCR	Arrowhead Regional Medical Center (all funds)	3,708	72,379	252,041	20,365	0
Operating Un	its						
General Fund	l Operating	Units					
AAA	APT	Airports (all funds)	393	2,684	1,598	10,078	64
AAA	ASR	Assessor/Recorder/County Clerk	0	8,898	17,741	11,891	8,232
AAA	AWM	Agriculture/Weights & Measures (all funds)	0	1,453	4,997	5,441	1,734
AAA	BDF	Board of Supervisors (all funds)	0	1,576	3,668	26,713	1,548
AAA	CBD	Clerk of the Board	0	676	1,077	6,715	522
AAA	ССМ	County Museum (all funds)	0	1,956	2,458	1,696	5,284
AAA	CCP	Regional Parks (all funds)	0	5,970	10,794	13,662	428
AAA	ccs	PH - California Children's Services	0	3,160	12,705	0	0
AAA	CTN	CTC - Court Judicial Benefits	0	3	0	0	0
AAA	DAT	District Attorney (all funds)	0	13,014	39,560	3,154	9,317
AAA	DCS	Child Support Services	0	16,669	34,314	2,137	7,366
-							

Fac. Mgmt Grounds	Total					
AAA-FMG	AAA-FMM	HRD/UNI	AAA-PUR	RPR/RNT	AAA-SDD	Total
1,515	3,338	2,332	3,426	0	(681)	15,183
19,406	31,073	19,707	23,852	0	(362,534)	(245,885)
5,238	35,166	15,127	26,697	(19,925)	(660,568)	(580,002)
2,967	265	339	0	0	(1,235)	5,004
764	2,227	4,142	452	0	(3,547)	8,578
2,647	1,351	509	6,012	0	(1,738)	13,629
2,278	8,363	9,319	2,262	0	(5,894)	316,153
13	14,463	11,812	2,586	0	(76,270)	(33,909)
4,177	14,099	12,977	4,137	(15,843)	(17,987)	77,230
158,675	10	562,006	64,964	(373)	(293,536)	840,239
444	000	7,000	4.404	(440,040)	(0.000)	(00.704)
111	239	7,209	1,164	(118,912)	(3,360)	(98,734)
13,236	42,505	37,483	11,765	(199)	(329,146)	(177,595)
2,697	9,781	10,020	2,004	0	(4,603)	33,522
2,731	16,726	21,376	0	0	(1,927)	72,411
854	2,970	2,165	194	0	(84,983)	(69,809)
14,386	36,095	10,373	0	(3,335)	(3,275)	65,638
745	3,086	26,903	9,373	(3,895)	(5,659)	61,407
0	0	28,403	1,487	0	(6,648)	39,107
0	0	0	0	0	0	3
16,105	47,031	83,499	4,331	0	(63,038)	152,972
0	0	91,943	2,198	(2,041)	(52,147)	100,439

COSTS AI	LOCATE	D ТО	Arch. & Eng. AAA-ANE	Auditor - Controller AAA-ATX	County Admin. Office AAA- CAO/FAB	County Counsel AAA-CCL	Fac. Mgmt Custodial AAA-FMC
AAA	DPA	Human Services Admin Claim (all funds)	0	114,389	382,769	407,277	11,541
AAA	EDF	Economic Development Function (all funds)	0	2,884	2,532	5,086	793
AAA	EMC	PH - Indigent Ambulance	0	17	0	0	0
AAA	FLP	CTC - Drug Court Programs	0	65	0	0	0
AAA	GJY	Grand Jury	0	133	0	355	184
AAA	HCC	Health Administration	0	131	168	0	0
AAA	IDC	Indigent Defense	0	232	0	0	0
AAA	JPL	Capital Facilities Leases	0	13,135	0	0	0
AAA	LIT	Litigation Proceeds and Uses	0	22	0	0	0
AAA	LNJ	Law and Justice Group (all funds)	0	124	84	736	0
AAA	LUS	Land Use Services Department (all funds)	0	6,767	8,351	90,785	2,738
AAA	MLH	Behavioral Health (all funds)	0	27,226	65,839	19,183	7,620
AAA	OCH	HR - Ctr for Emp Hith & Wellness	0	677	938	0	0
AAA	PBD	Public Defender	0	5,993	18,497	965	6,220
AAA	PGD	Public Guardian - Conservator	0	905	1,514	0	1,454
AAA	PHL	Public Health	0	20,791	53,979	14,940	9,882
AAA	PRB	Probation - Admin, Corr & Det (all funds)	0	31,677	94,995	8,133	16,790
AAA	ROV	Registrar of Voters	0	4,446	3,147	3,204	3,708
AAA	SCL	County Schools	0	443	0	7,582	155
AAA	SHR	Sheriff/Coroner/Public Administrator (all funds)	0	106,152	281,312	78,576	27,730
AAA	SVR	PW - Surveyor (all funds)	0	3,617	2,255	548	612
AAA	TRC	CTC - Trial Court Funding	0	92	0	0	0
AAA	VAF	Veterans Affairs	0	541	1,514	642	685
Operating U	nits						
Other Opera	ting Units						
(various)	(various)	Brd-Gov'd Special Districts (summary)	0	13,178	13,771	13,178	1,332
AAF	OOA	Aging and Adult Services (all funds)	0	3,972	6,391	0	0
CJV	CIP	Capital Improvement Funds (all funds)	81,895	1,032	0	0	6

Total	IS Systems App Dev AAA-SDD	Real Est Services AAA- RPR/RNT	Purch. AAA-PUR	Human Resources AAA- HRD/UNI	Fac. Mgmt Maint. AAA-FMM	Fac. Mgmt Grounds AAA-FMG
1,150,087	(731,407)	0	40,465	912,867	9,450	2,736
7,892	(14,747)	(3,933)	3,943	5,098	4,887	1,348
17	0	0	0	0	0	0
67	0	0	0	2	0	0
1,457	(612)	0	129	0	941	327
551	(88)	0	0	340	0	0
943	0	0	711	0	0	0
13,264	0	0	129	0	0	0
991	0	0	970	0	0	0
1,069	(44)	0	0	170	0	0
41,100	(123,087)	(3,534)	2,392	28,376	15,799	12,514
116,382	(230,751)	(6,123)	14,997	171,666	35,868	10,858
1,009	(2,680)	0	194	1,881	0	0
84,558	(48,279)	0	4,913	52,964	32,783	10,502
11,995	(2,054)	0	0	4,009	3,645	2,522
244,643	(67,727)	(2,825)	22,560	136,778	42,646	13,621
567,291	(60,132)	(3,734)	12,799	219,272	216,901	30,590
(28,342)	(69,605)	0	4,331	6,999	10,270	5,158
8,252	(5)	0	0	0	77	0
1,129,780	(461,271)	(19,813)	85,907	595,887	388,177	47,123
9,847	(7,341)	0	259	5,546	3,208	1,144
92	0	0	0	0	0	0
10,800	(1,048)	0	582	3,056	3,602	1,227
18,095	(21,804)	(42,226)	8,468	26,908	4,043	1,246
22,393	(3,344)	0	0	15,374	0	0
126,321	0	(17,087)	24,240	0	30,060	6,175

COSTS	ΔΙΙ	OCATE	D FR	OM

COSTS AL Fund	LOCATE	D TO	Arch. & Eng. AAA-ANE	Auditor - Controller AAA-ATX	County Admin. Office AAA- CAO/FAB	County Counsel AAA-CCL	Fac. Mgmt Custodial AAA-FMC
FPD	106	SBC Fire Protection District (all funds)	0	40,542	73,045	8,019	1,617
RFZ	097	Flood Control District (all zones)	0	7,244	12,078	49,505	1,982
RHH	498	IHSS Public Authority	0	618	1,672	219	0
RRC	903	Children & Families First Commission	0	2,776	0	3,215	0
RSC	HPS	Preschool Services	0	20,406	52,815	1,586	226
SAA	TRA	Transportation (all funds)	0	17,005	26,416	46,522	2,965
SAC	JOB	Workforce Development (all funds)	0	7,632	8,979	4,138	0
SAP	CLB	County Library (all funds)	0	6,851	19,449	1,503	461
SCJ	CAO	Courthouse Temp Construction	0	32	0	0	0
SCM	CAO	Criminal Justice Temp Const	0	34	0	0	0
SFH	CAO	Disaster Recovery Fund	0	9	0	0	0
SMI	ICM	Inland Cnties Emrgncy Mdcl Agnt (ICEMA)	0	6,462	1,769	1,821	0
STD	905	Authority for the Handicapped	0	169	0	0	0
Operating Un	its						
All Other							
(various)	(various)	All Other	0	27,815	172	20,484	45,932
(various)	(various)	Self-Gov'd Special Districts (summary)	0	2,419	0	783	0
MPA	500	Mojave Desert AQMD (all funds)	0	470	0	0	0
NFY	870	S A N B A G (all funds)	0	1,107	0	21	0
NGJ	875	Inland Library System (all funds)	0	46	0	0	0
NHY	890	LAFCO	0	282	420	0	0
NIA	900	County Law Library	0	316	0	0	0
PAB	RET	Board of Retirement - Admin (all funds)	0	1,391	0	0	0
SQE	SSV	SA San Sevaine RDA - Tax Inc 80% (all funds)	0	67	0	1,926	0
	Tota	-1-	85,996	698,950	1,553,394	1,220,658	192,663

Fac. Mgmt Grounds AAA-FMG	Fac. Mgmt Maint. AAA-FMM	Human Resources AAA- HRD/UNI	Purch. AAA-PUR	Real Est Services AAA- RPR/RNT	IS Systems App Dev AAA-SDD	Total
3,452	10,825	141,237	33,354	(8,575)	(44,587)	258,930
3,491	11,477	27,096	15,191	(160,193)	(14,100)	(46,231)
0	107	3,957	0	0	(875)	5,698
0	43	12,302	0	(2,912)	(5,807)	9,617
212	10,050	435,857	5,947	(10,902)	(27,634)	488,564
10,749	26,971	87,353	13,251	(182,034)	(65,787)	(16,588)
0	336	27,908	8,533	(5,762)	(4,698)	47,065
764	42,996	50,015	7,563	(8,911)	(14,594)	106,097
0	0	0	0	0	0	32
0	0	0	0	0	0	34
0	0	0	0	0	0	9
0	0	6,244	6,205	(1,444)	(1,082)	19,976
0	0	0	0	0	0	169
41,810	139,313	19,041	1,487	(53,501)	(59,064)	183,488
0	0	2,688	0	0	0	5,889
0	0	0	0	0	0	470
0	272	8,136	0	(11,325)	(2,114)	(3,902)
0	0	85	0	0	(44)	87
0	0	844	0	0	(4,583)	(3,037)
0	0	0	0	0	0	316
0	0	8,391	0	0	(2,232)	7,550
0	0	1	517	0	(727)	1,784
456,117	1,313,534	3,975,992	486,937	(709,355)	(4,072,730)	5,202,155

COUNTY WIDE COST ALLOCATION ESTIMATED PLAN SUMMARY OF COST ESTIMATION ALLOWANCES ALLOCATED TO SERVICE UNITS

			2 2 2 2 3 3 3 3 3 3 3 3 3 3 3 3 3 3 3 3						
COSTS	Dept	ATED FROM	Arch. & Eng. AAA-ANE	Auditor- Controller AAA-ATX	County Admin. Office AAA- CAO/FAB	County Counsel AAA-CCL	Fac. Mgmt Custodial AAA-FMC		
Central	Support Se	rvice Units							
AAA	ANE	Architecture & Engineering	0	0	0	0	0		
AAA	ATX	Auditor-Controller/Treasurer/Tax Collector	1,004	125,859	22,812	2,843	4,426		
AAA	CAO/FAB	County Administrative Office	1,539	23,293	2,359	7,336	3,720		
AAA	CCL	County Counsel	13,397	38,947	21,047	111,481	902		
AAA	FMC	Facilities Management - Custodial	369	6,812	2,764	2,710	1,276		
AAA	FMG	Facilities Management - Grounds	588	10,868	3,913	4,294	2,038		
AAA	FMM	Facilities Management - Maintenance	1,956	33,087	6,700	13,963	6,758		
AAA	HRD/UNI	Human Resources	3,013	56,105	4,613	14,310	12,198		
AAA	PUR	Purchasing	0	15,016	2,974	1,741	624		
AAA	RPR/RNT	Real Estate Services/Rent	0	0	(30,597)	(174)	0		
AAA	SDD	IS - Systems Application Development	(40,768)	(611,154)	(144,442)	(3,930)	(52,710)		
		Totals	(18,901)	(301,165)	(107,857)	154,574	(20,769)		

COUNTY WIDE COST ALLOCATION ESTIMATED PLAN SUMMARY OF COST ESTIMATION ALLOWANCES ALLOCATED TO SERVICE UNITS

Fac. Mgmt Grounds AAA-FMG	Fac. Mgmt Maint. AAA-FMM	Human Resources AAA- HRD/UNI	Purch. AAA-PUR	Real Est Services AAA- RPR/RNT	IS Systems App Development	Total
0	0	0	0	0	0	0
622	6,321	6,840	5,176	3,483	2,305	181,691
378	5,130	9,241	1,397	2,024	7,861	64,278
90	1,262	40,099	4,269	9,094	11,983	252,572
128	1,786	2,837	568	9,605	1,638	30,491
204	2,853	4,308	846	42,951	2,609	75,472
676	9,461	13,178	2,563	84,507	9,515	182,365
3,457	14,184	18,389	4,606	3,957	15,371	150,204
2,652	2,600	1,596	1,451	1,088	4,062	33,805
0	0	0	0	(17,719)	0	(48,491)
(5,405)	(72,974)	(160,664)	(80,408)	(19,829)	(794,999)	(1,987,282)
2,802	(29,376)	(64,176)	(59,533)	119,161	(739,654)	(1,064,894)

SERVICE UNIT COST ESTIMATION ALLOWANCES

Fund	Dept		(1) 2014 Total Budgeted Expenditures	(2) Less: 2013 Actual Expenditures	(3) Net Total (Col 1 - 2)
Central	Support Se	rvice Units			
AAA	ANE	Architecture & Engineering	2,617,583	2,326,416	291,167
AAA	ATX	Auditor-Controller/Treasurer/Tax Collector	37,109,779	32,368,956	4,740,823
AAA	CAO/FAB	County Administrative Office	8,482,556	5,473,531	3,009,025
AAA	CCL	County Counsel	14,550,388	13,147,080	1,403,308
AAA	FMC	Facilities Management - Custodial	5,750,975	4,416,550	1,334,425
AAA	FMG	Facilities Management - Grounds	1,430,427	1,178,275	252,152
AAA	FMM	Facilities Management - Maintenance	9,357,081	7,723,099	1,633,982
AAA	HRD/UNI	Human Resources	21,692,010	16,236,771	5,455,239
AAA	PUR	Purchasing	4,983,949	2,355,758	2,628,191
AAA	RPR/RNT	Real Estate Services/Rent	2,984,936	3,389,564	(404,628)
AAA	SDD	IS - Systems Application Development	16,004,193	14,425,701	1,578,492
	то	TALS	124,963,877	103,041,702	21,922,175

Note: As of Fiscal Year 2013-2014, Information Service Department (ISD) changed department code from "SDD" to "ISD". Therefore, for Plan Year 2015-2016 Actual Year 2013-2014 COWCAP book, the Systems Application Development Service Unit's fund-dept code will change from "AAA-SDD" to "AAA-ISD".

SERVICE UNIT COST ESTIMATION ALLOWANCES

(4) 2014	(5) 2014	(6) Less:	(7)	(8) 2014-15	
Total	Allowable	2013	Net	Cost Est Allowance	
Budgeted	Budgeted	Allowable	Total		
Cost Appl & Rev	Cost Appl & Rev	Cost Appl & Rev	(Col 5 - 6)	(Col 3 - 7)	
2,657,583	2,657,583	2,471,314	186,269	104,898	
26,354,435	26,354,435	24,755,206	1,599,229	3,141,594	
874,004	874,004	308,000	566,004	2,443,021	
11,520,420	11,520,420	11,469,526	50,894	1,352,414	
6,006,116	6,006,116	4,915,614	1,090,502	243,922	
1,304,158	1,304,158	1,580,792	(276,635)	528,787	
8,875,150	8,875,150	8,766,445	108,705	1,525,276	
9,737,516	9,737,516	8,686,851	1,050,665	4,404,574	
3,473,923	3,473,923	1,426,007	2,047,916	580,275	
2,984,936	2,984,936	2,512,557	472,379	(877,007)	
13,958,771	13,958,771	7,059,395	6,899,376	(5,320,884)	
87,747,012	87,747,012	73,951,706	13,795,306	8,126,869	



ROLL FORWARD COMPUTATION

			CO	st Allocation Thru This Plan C	Cost Allocation Thru 2012-2013 Pla	an
und	Dept		Notes	Actual 2012-2013 Costs	Estimated 2012-2013 Costs	Roll Forward
nterna	al Servic	e Funds				
AG	PUR	Printing Services		84,698	118,502	(33,804)
ĄJ	(various)	IS - Computer Operations		951,092	2,815,022	(1,863,930)
ΑM	(various)	IS - Telecommunication Services		958,199	(548,729)	1,506,928
٩V	PUR	Surplus Property & Storage Operations		95,720	98,251	(2,531)
ΑY	PUR	Mail/Courier Services		51,202	68,426	(17,224)
BA.	VHS	Fleet Management - Motor Pool		88,244	63,213	25,031
3P	RMG	Risk Management (all funds)		138,002	835,310	(697,308)
В	VHS	Fleet Management - Garage		251,072	293,165	(42,093)
nterp	rise Fur	nds				
AA	SWM	PW - Solid Waste Management (all funds)		223,672	352,019	(128,347)
AD	MCR	Arrowhead Regional Medical Center (all funds)		2,992,756	2,804,090	188,666
ener	al Fund	Operating Units				
A A	APT	Airports (all funds)		3 612,154	637,194	(25,040)
A A	ASR	Assessor/Recorder/County Clerk		1,532,556	1,219,472	313,084
\A	AWM	Agriculture/Weights & Measures (all funds)		4 198,699	200,925	(2,226)
AΑ	BDF	Board of Supervisors (all funds)		507,769	1,100,821	(593,052)
A A	CBD	Clerk of the Board		323,040	264,725	58,315
AA	CCM	County Museum (all funds)		810,511	697,395	113,116
λA	CCP	Regional Parks (all funds)		3,806,337	3,361,461	444,876
λA	ccs	PH - California Children's Services		186,544	154,229	32,315
λA	CTN	CTC - Court Judicial Benefits		43	65	(22)
λA	DAT	District Attorney (all funds)		1,401,396	1,485,822	(84,426)
AΑ	DCS	Child Support Services		528,148	495,562	32,586
AΑ	DPA	Human Services Admin Claim (all funds)		4,422,441	4,628,258	(205,817)
AΑ	EDF	Economic Development Function (all funds)		153,853	284,732	(130,879)
λA	EMC	PH - Indigent Ambulance		227	663	(436)
λA	FLP	CTC - Drug Court Programs		862	3,268	(2,406)
\A	GJY	Grand Jury		29,440	20,079	9,361
\A	HCC	Health Administration		9,287	3,677	5,610
AA	IDC	Indigent Defense		5,724	4,110	1,614

ROLL FORWARD COMPUTATION

			Cos	st Allocation Thru This Plan (Cost Allocation Thru 2012-2013 Pl	an
Fund	Dept		Notes	Actual 2012-2013 Costs	Estimated 2012-2013 Costs	Roll Forward
AAA	JPL	Capital Facilities Leases		1 75,709	110,605	(34,896)
AAA	LIT	Litigation Proceeds and Uses		3,918	1,294	2,624
AAA	LNJ	Law and Justice Group (all funds)		8,065	2,444	5,621
AAA	LUS	Land Use Services Department (all funds)		1,387,298	1,101,454	285,844
AAA	MLH	Behavioral Health (all funds)		2 1,102,078	1,191,005	(88,927)
AAA	OCH	HR - Ctr for Emp Hith & Wellness		19,924	17,592	2,332
AAA	PBD	Public Defender		728,955	941,305	(212,350)
AAA	PGD	Public Guardian - Conservator		152,140	152,131	9
AAA	PHL	Public Health		1,855,027	1,815,248	39,779
AAA	PRB	Probation - Admin, Corr & Det (all funds)		5,333,951	4,754,392	579,559
AAA	ROV	Registrar of Voters		498,372	386,503	111,869
AAA	SCL	County Schools		189,385	67,638	121,747
AAA	SHR	Sheriff/Coroner/Public Administrator (all funds)		23,194,158	22,294,271	899,887
AAA	SVR	PW - Surveyor (all funds)		110,975	121,049	(10,074)
AAA	TRC	CTC - Trial Court Funding		1,213	1,515	(302)
AAA	VAF	Veterans Affairs		88,882	57,957	30,925
Other	Operati	ng Units				
(various)) (various)	Brd-Gov'd Special Districts (summary)		3 707,791	765,208	(57,417)
AAF	OOA	Aging and Adult Services (all funds)		104,782	170,800	(66,018)
CJV	CIP	Capital Improvement Funds (all funds)		146,624	(709,763)	856,387
FPD	106	SBC Fire Protection District (all funds)		8 4,078,457	3,848,575	229,882
RFZ	097	Flood Control District (all zones)		460,319	290,818	169,501
RHH	498	IHSS Public Authority		25,661	46,987	(21,326)
RRC	903	Children & Families First Commission		56,506	44,388	12,118
RSC	HPS	Preschool Services		2,274,683	2,080,781	193,902
SAA	TRA	Transportation (all funds)		3,338,769	3,485,628	(146,859)
SAC	JOB	Workforce Development (all funds)		261,846	287,751	(25,905)
SAP	CLB	County Library (all funds)		788,654	886,017	(97,363)
SCJ	CAO	Courthouse Temp Construction		423	0	423
SCM	CAO	Criminal Justice Temp Const		454	0	454
SFH	CAO	Disaster Recovery Fund		120	565	(445)
SMI	ICM	Inland Cnties Emrgncy Mdcl Agnt (ICEMA)		338,146	141,441	196,705

ROLL FORWARD COMPUTATION

			Cos	t Allocation Thru This Plan	Cost Allocation Thru 2012-2013 Plan		
Fund	Dept		Notes	Actual 2012-2013 Costs	Estimated 2012-2013 Costs	Roll Forward	
STD	905	Authority for the Handicapped		2,343	51,621	(49,278)	
All Oth	er						
(various)	(various)	All Other	1,4,5	3,781,868	3,759,456	22,412	
(various)	(various)	Self-Gov'd Special Districts (summary)		4,713	64,733	(60,020)	
MPA	500	Mojave Desert AQMD (all funds)		(4,947)	1,688	(6,635)	
NFY	870	S A N B A G (all funds)		11,304	68,745	(57,441)	
NGJ	875	Inland Library System (all funds)		848	2,233	(1,385)	
NHY	890	LAFCO		6,308	8,633	(2,325)	
NIA	900	County Law Library		(2,543)	1,427	(3,970)	
PAB	RET	Board of Retirement - Admin (all funds)		49,173	38,001	11,172	
SQE	SSV	SA San Sevaine RDA - Tax Inc 80% (all funds)	5, 6	,7 3,792	44,459	(40,667)	
Totals				71,549,830	69,858,322	1,691,508	

NOTES:

- AAA-JPL is now a stand-alone unit. This unit previously rolled-up to All Other. AAA-JPL Estimated Costs of \$110,604.88 reclassified from All Other to AAA-JPL.
- 2. Includes \$31,462.40 previously reported as AAA-ADS Behavioral Health Alcohol Drug Services. In FY 2011-12, this budget unit was combined with the Behavioral Health budget unit AAA-MLH. AAA-ADS Estimated Costs reclassified from AAA-ADS to AAA-MLH.
- 3. Includes \$41,716.14 previously reported as Brd-Gov'd Special Districts. In FY2012-13, this budget unit was combined with Airports budget unit AAA-APT. EBJ-400 and RAI-400 Estimated Costs reclassified to AAA-APT.
- 4. Includes \$8.66 previously reported as All Other. In FY2012-13, this budget unit was combined with Agriculture/Weights Measures budget unit AAA-AWM. SCD-ARE Estimated Costs reclassified to AAA-AWM.
- 5. Includes \$(17.58) previously reported as All Other. In FY2012-13, this budget unit was combined with SA San Sevaine RDA Tax Inc 80% budget unit SQE-SSV. MPV-644 Estimated Costs reclassified to SQE-SSV.
- 6. Includes \$39,841.34 previously reported as San Sevaine RDA. In FY2012-13, this budget unit was combined with SA San Sevaine RDA Tax Inc 80% budget unit SQE-SSV. SPF-RDA Estimated Costs reclassified to SQE-SSV.
- 7. Includes \$978.14 previously reported as San Sevaine RDA. In FY2012-13, this budget unit was combined with SA San Sevaine RDA Tax Inc 80% budget unit SQE-SSV. SPK-CED Estimated Costs reclassified to SQE-SSV.
- 8. Includes \$115,690 previously reported as Brd-Gov'd Fire Districts. Beginning with FY2011-12, County Fire Administration operating budget SKX is reflected in FPD-106. The Estimated Costs for the fund-dept codes under Unit 808 have been reclassified to FPD-106.
- 9. Includes \$14,419 previously reported as (various)-RGP/RPR. In FY2012-13, this amount was mainly for NAV-RPR, which rolls up to Real Estate Service, a Central Service Unit. Central Service Units do not have Roll Forward amounts, so the amount is reclassified to All Other.





SEIZE THE ADVANTAGE

www.SBCountyAdvantage.com





COUNTY OF SAN BERNARDINO Auditor-Controller/Treasurer/Tax Collector 222 West Hospitality Lane San Bernardino, CA 92415-0018